

S-Series - 3.5/6.5 Cu Ft Abrasive Blasters

User's Manual









WARNING

Abrasive blasting can create dust that may contain toxic materials from abrasive material and the surface being blasted. NEVER use abrasives containing high amounts of crystalline silica including silica sand/beach sand for abrasive blasting. Airborne crystalline silica causes silicosis, a fatal respiratory disease. Abrasive blasting can create high levels of noise that may cause hearing damage. Always use proper safety equipment including respiratory protection, hearing protection, and comply with local, regional and national safety codes. Ensure all operators of the equipment are properly trained and everyone in the area including bystanders are protected from the hazards of abrasive blasting. The manufacturer, wholesaler and distributor assume no responsibility arising from the failure to comply with this warning.



WARNING

Read Manual

Failure to read, understand & follow all safety and operation procedures in this manual can cause serious injury or death. Manuals that are lost, incomplete, or damaged must be replaced immediately.

Manual P/N: PB-MAS001



Using This Manual

Thank you for your purchase of a Pirate Brand® SPH or SPR Series Blaster. It is important to note that all Pirate Brand® blasting equipment is designed to be safe when used properly, however, misuse of any abrasive blasting equipment is dangerous and can result in the severe injury or death of the operator and others in the vicinity of the blasting equipment. In order to protect yourself and those around you, read and follow all sections of this manual & warning labels located on the blasting equipment.

Definition Of Terms Used In This Manual

Abrasive: A granular material used for blasting the surface of an object. Also referred to as "Media."

Blow-down: The automatic or manual release of air from a pressurized vessel. Also referred to as "Depressurize."

Control Handle: A required device that allows the blaster to be remotely started and stopped.

<u>Depressurize</u>: The automatic or manual release of air from a pressurized vessel. Also known as "Blow-down".

<u>Pressure Hold System</u>: Any blasting system in which the Pressure Vessel remains pressurized when the control handle is released. Also known as a Manual Blow-down System.

<u>Pressure Release System</u>: Any blasting system in which the Pressure Vessel is automatically depressurized when the control handle is released. Also known as an Automatic Blow-down System.

<u>Pressure Vessel</u>: The enclosed area of the blaster in which abrasive is contained and filled with pressurized air when blasting.

<u>Pressurize</u>: To fill the pressure vessel with compressed air.

<u>Properly Trained</u>: A person who can be considered "properly trained" must have successfully completed a sandblasting training course that focuses on the safe operation of stationary or portable abrasive blasters in the 1.5 - 20 cu. ft. capacity range. They must also have read and understood this manual in its entirety.

<u>Silica</u>: A hazardous substance which is contained in many naturally occurring abrasives. Dust produced by blasting with abrasives containing silica can cause respiratory disease. Do not use abrasive containing silica under any circumstance, even when respiratory protective equipment is being used.

Safety Symbols

The safety symbols shown below exist for the safety and protection of the operator and those in the vicinity of the Abrasive Blaster. The descriptions below explain how they are used in relation to the blasting equipment.



OF



WARNING: This symbol calls attention to a potentially hazardous situation that could result in serious injury or death if the instructions associated with the symbol are not followed. The warning triangle will be displayed throughout the manual to denote instructions to which special attention should be paid.



OR



DANGER: This symbol calls attention to a potentially hazardous situation that <u>WILL</u> result in serious injury or death if the instructions associated with the symbol are not followed. The warning triangle will be displayed throughout the manual to denote instructions to which special attention should be paid.





- All persons who will be operating or will be in the vicinity of the Abrasive Blaster during its operation must receive proper training on how to safely operate the equipment and be informed of the potential hazards involved. In addition to proper training, all persons who will be operating or will be in the vicinity of the Abrasive Blaster during its operation must read, understand and follow all procedures described in the user's manual. For replacement manuals, please contact your distributor or visit www.pirate-brand.com.
- Respiratory protection is mandatory for all persons operating or located in the vicinity of the Abrasive Blaster. Follow all OSHA and NIOSH requirements for breathing equipment and supplied air standards.
- Pressurized Vessels contain large amounts of stored energy and can cause severe injury or death if safety procedures are not followed. <u>Never</u> perform maintenance or attempt to open a Pressure Vessel for any reason while it is Pressurized. <u>Always</u> Depressurize and properly disconnect equipment from its air source before performing any maintenance. <u>Do not</u> modify, grind or weld on the pressure vessel for any reason. Doing so will void the ASME certification. <u>Do not</u> use damaged pressure vessels.
- The use of proper remote control systems (commonly referred to as Deadman controls) are required when using abrasive blasters. **Never** operate the Abrasive Blaster without remote controls. **Never** use bleeder type control handles, such as Clemco® or A-BEC® style handles, with SPH or SPR series blasters as they can cause a hazardous situation where the blaster will not shut off when the handle is released.
- All persons who will be operating or will be in the vicinity of the Abrasive Blaster during its operation must protect themselves with the proper safety equipment and use of common sense. Safety equipment including but not limited to Hearing, Eye, Body and Lung protection are required. Abrasive blasters and the objects being blasted can be heavy and can lead to severe injury or death if they fall over. Always follow all safety requirements of OSHA and NIOSH.
- Use only Genuine Pirate Brand® replacement parts when performing maintenance on the Abrasive Blaster. **Do not** modify the equipment for any reason. Use of modified or non-Pirate Brand® parts can cause an unsafe situation and will void your warranty.
- <u>Never</u> use malfunctioning or damaged equipment. Before each use, inspect the Abrasive Blaster for proper function.
- Supply only cool, dry, compressed air that is free of debris to the Abrasive Blaster. Moisture or debris that reaches the remote control system can cause an unsafe situation. **Do not** supply compressed air to the blaster that exceeds 150 psi.
- <u>Do not</u> use abrasive blasters in areas that could be considered a hazardous location as described in the National Electric Code NFPA 70, Article 500. <u>Never</u> use the Abrasive Blaster in wet environments. <u>Always</u> connect electrically controlled abrasive blasters to a Ground Fault Circuit Interrupter (GFCI).



Table Of Contents

Using This Manual 2
Definition Of Terms2
Safety Symbols
WARNINGS 3
Safety Label Information5
How SPR Systems Work 6
How SHORT CYCLE Systems Work7
How SPH Systems Work8
Door Interlock Kit Instructions
OPERATING PROCEDURES
MAINTENANCE PROCEDURES14
TROUBLESHOOTING15
Warranty
Pressure Vessel Parts Lists
Pipe String Parts Lists
Fast-Stop™ Systems46
Control Handle Parts Lists
Valve Parts Lists
Blasting Set-Up56
Available Accessories
Blasting Charts 60

Distributed By:

Contact Info:

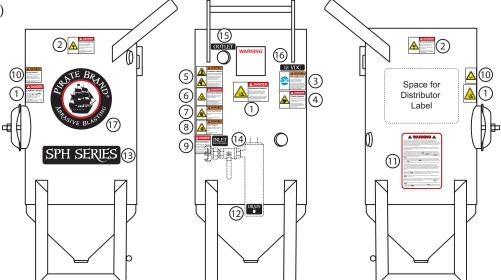
For manual updates visit the Pirate Brand® website at:

WWW.PIRATE-BRAND.COM



Warning Label Locations


- 1 Explosion Hazard (X2)
- 2 Severing Hazard (X2)
- 3 Read Manual
- 4 Crush Hazard
- 5 Exhaust Hazard
- 6 Breathing Hazard
- 7 Hearing Hazard
- 8 Eve Hazard
- 9 Pressurized Hose
- 10 Spray Hazard
- 11 WARNING Label
- 12 Drain Label
- 13 Series Label
- 14 Inlet Label
- 15 Outlet Label
- 16 12VDC Label
- 17 Pirate Brand® Label





Labels must be replaced when they are no longer readable!

Replacement Label Pack P/N: PB-LPS001



Instructions For Installing Replacement Label Pack

- 1. Completely remove old label and clean area thoroughly before applying new label.
- 2. Apply replacement labels in locations as described above or as close as possible if area is obstructed. #14 "Inlet" & #9 "Pressurized Hose" labels should be placed as close to the inlet coupling as possible. This location will vary depending on model and optional accessories installed.
- 3. Exhaust Hazard Label (#5) Is only to be used with SPR Series Abrasive Blasters. **DO NOT** apply to SPH Series Abrasive Blasters.
- 4. 12 VDC Label (#16) is only to be used on electric remote controlled systems. **DO NOT** apply label to systems with pneumatic remote controls.
- 5. Choose correct Series Label (#13), **DO NOT** apply both series labels. "SPR Series" labels are for pressure release systems, "SPH Series" labels are for Pressure Hold systems.



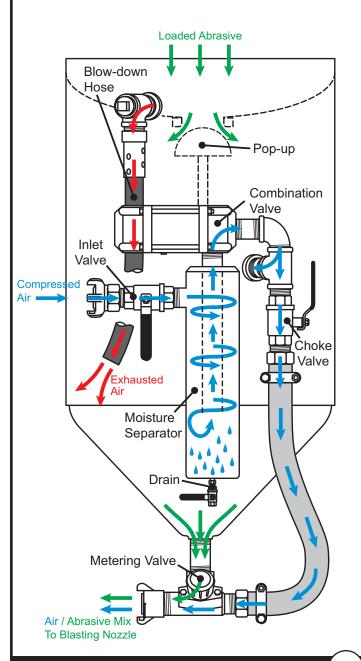
How SPR Systems Work

(Pressure Release)

WARNING: This section of the manual is designed to give you a general understanding of how the Abrasive Blaster functions. **All** sections of this manual must be read and understood before operating the equipment.

ADDING ABRASIVE

Abrasive is added through the hole in the top of the Abrasive Blaster where the Pop-up and its seat are located. When abrasive is added, it flows down through the hole, around the Pop-up, and down to the bottom of the pressure vessel where it will exit through the Metering Valve when blasting is started.

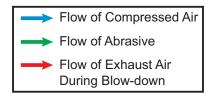


PRESSURIZATION

When a compressed air source (such as an air-compressor) is connected to the inlet of the Abrasive Blaster and the Inlet Valve is opened. compressed air flows through the Moisture Separator and reaches the Combination Valve where it is stopped. When the control handle is activated, the Combination Valve pinches the Blow-down Hose and air flows through the Combination Valve into the pressure vessel causing the Pop-up (located internally) to seal against its seat. The pressure vessel is now sealed and pressurized. Air will also continue past the Choke Valve to the Metering Valve where it is mixed with abrasive. The mixture of compressed air will now exit the Abrasive Blaster through a blast hose and nozzle connected to the coupling on the Metering Valve and blasting begins. It is important to note that in SPR abrasive blasters equipped with MPV Metering Valves, some abrasive will collect at the base of the valve causing the blast hose to pulsate and spray abrasive erratically for a short time when blasting is started. This is normal and will not hurt the Abrasive Blaster.

DEPRESSURIZATION (BLOW-DOWN)

When the control handle is released in a pressure release (SPR) system, the Combination Valve automatically closes stopping the flow of compressed air and releasing the Blow-down Hose. The compressed air remaining in the pressure vessel is released through the Blow-down Hose and blasting ends.





How Short-Cycle™ Systems Work (Remote Blow-Down)



WARNING: This section of the manual is designed to give you a general understanding of how the Abrasive Blaster functions. **All** sections of this manual must be read and understood before operating the equipment.

ADDING ABRASIVE

Abrasive is added through the hole in the top of the Abrasive Blaster where the Pop-up and its seat are located. When abrasive is added, it flows down through the hole, around the Pop-up, and down to the bottom of the pressure vessel where it will exit through the Metering Valve when blasting is started.

PRESSURIZATION / DEPRESSURIZATION (BLOW-DOWN)

Short Cycle systems feature a Remote Blow-Down Palm Button which is used to pressurize/depressurize the Abrasive Blaster.

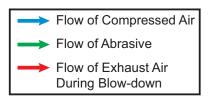
When a compressed air source (such as an air-compressor) is connected to the inlet of the Abrasive Blaster and the Inlet Valve is opened, compressed air flows through the Moisture Separator (if equipped) and reaches the Combination Valve where it is stopped. When the Blow-Down Palm Button is pulled out, the Combination Valve pinches the Blow-down Hose and air flows through the Combination Valve into

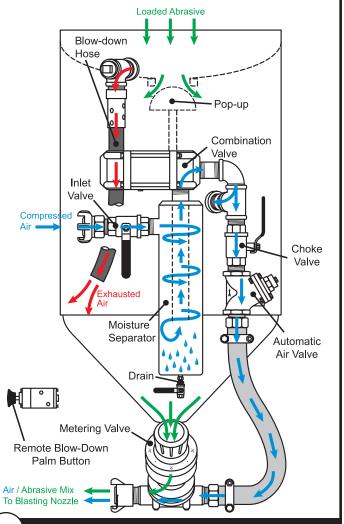
the pressure vessel causing the Pop-up (located internally) to seal against its seat. The pressure vessel is now sealed, pressurized and ready to blast

When the Blow-Down Palm Button is pressed, the Combination Valve automatically closes stopping the flow of compressed air and releasing the Blow-Down Hose. The compressed air remaining in the pressure vessel is released through the Blow-down Hose and the Abrasive Blaster is depressurized.

BLASTING

Blasting can only take place in Short Cycle systems when the Blow-Down Palm Button is in the pulled position. When the control handle is activated, the Automatic Air Valve and Metering Valve open allowing compressed air & abrasive to flow and mix. The mixture of compressed air and abrasive will now exit the Abrasive Blaster through a blast hose and nozzle connected to the coupling on the Metering Valve and blasting begins.







How SPH Systems Work (Pressure Hold)

WARNING: This section of the manual is designed to give you a general understanding of how the Abrasive Blaster functions. **All** sections of this manual must be read and understood before operating the equipment.

ADDING ABRASIVE

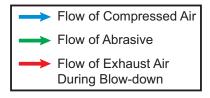
Abrasive is added through the hole in the top of the Abrasive Blaster where the Pop-up and its seat are located. When abrasive is added, it flows down through the hole, around the Pop-up and, down to the bottom of the pressure vessel where it will exit through the Metering Valve when blasting is started.

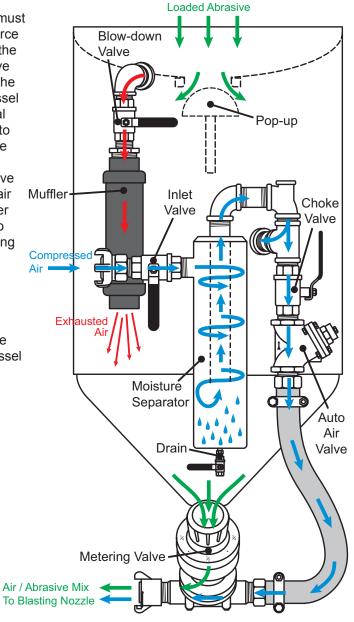
PRESSURIZATION

Before pressurization can take place in a pressure hold system, the Blow-down Valve must be closed. Then, when a compressed air source (such as an air-compressor) is connected to the inlet of the Abrasive Blaster and the Inlet Valve is opened, compressed air can flow through the Moisture Separator and into the pressure vessel causing the Pop-up (located internally) to seal against its seat allowing the pressure vessel to become pressurized. When the control handle is activated, the Auto Air Valve and Metering Valve open allowing compressed air & abrasive to flow and mix. The mixture of compressed air and abrasive will now exit the Abrasive Blaster through a blast hose and nozzle connected to the coupling on the Metering Valve and blasting begins.

DEPRESSURIZATION (BLOW-DOWN)

When the control handle is released in a pressure hold (SPH) system, the pressure vessel remains filled with compressed air. The compressed air remaining in the pressure vessel is released when the inlet valve is manually closed and the blow-down valve is manually opened.





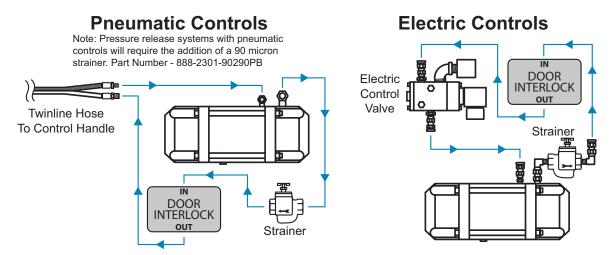


Door Interlock Kits

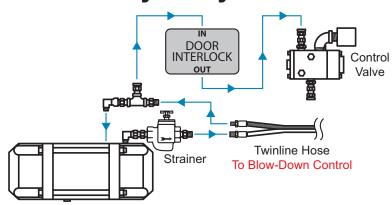


WARNING: It is important when installing a door interlock kit that it is installed at the proper position on the abrasive blaster control system. Use the diagrams on this page when installing a door interlock system.

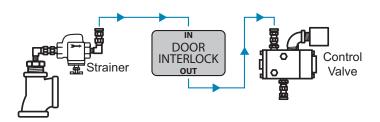
Pressure Release Systems



Short Cycle Systems



Pressure Hold Systems





Operating Procedures



WARNING: The Procedures provided in the Operating Procedures section of the manual are designed to provide basic information on how to safely operate the features of Pirate Brand® SPH/SPR Series Abrasive Blasters. Only personnel thoroughly trained in abrasive blasting should operate the Abrasive Blaster.

Setting-Up The Blaster

INSPECT PRESSURE VESSEL

When you receive your Abrasive Blaster, remove the Handway Assembly and check for foreign items that may have fallen into the Abrasive Blaster through the Pop-up opening. Remove any foreign materials and reinstall the Handway Assembly.



DANGER: Never perform any maintenance or attempt to open the Abrasive Blaster in any way while it is pressurized. The violent release of compressed air and propelled objects will cause serious injury or death.

SECURE BLOW-DOWN HOSE (STATIONARY BLASTERS)

The longer Blow-down Hose used on stationary Abrasive Blasters must be secured to a stationary surface before using the Abrasive Blaster. If not secured the Blow-down Hose will whip around violently when exhausting. Choose an appropriate location to direct exhausted air that is not near personnel.



DANGER: Blow-down hoses that extend more than 12" from the Combination Valve must be secured to a stationary surface to prevent injury.

RE-TIGHTEN HANDWAY ASSEMBLY

After the Abrasive Blaster has been pressurized for the first time, tighten the nut on the Handway Assembly. Tightening the nut on the Handway Assembly should also be done any time after the handway has been removed for maintenance before and after the next pressurization.



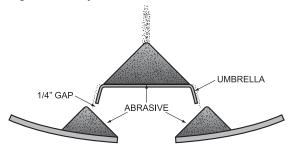
DANGER: Never perform any maintenance or attempt to open the Abrasive Blaster in any way while it is pressurized. The violent release of compressed air and propelled objects will cause serious injury or death.

PURGE AIR SUPPLY HOSE

Before connecting the Air Supply Hose to the Abrasive Blaster, purge the hose of any moisture or foreign debris. Standing water or moisture in the air line will cause degraded performance of the Abrasive Blaster. Air supplied to the Abrasive Blaster must be clean, dry and cool.

ADJUST UMBRELLA (IF EQUIPPED)

On stationary abrasive blasters equipped with an Umbrella, adjust the Umbrella so there is a 1/4" gap between the bottom of the Umbrella and the abrasive heaped around the Pop-up entry. Start with the umbrella at a height of about 2" and pour your abrasive of choice onto the center of the umbrella. Keep adding abrasive until a mound forms over the umbrella and around the opening and the abrasive starts falling into the pressure vessel. Measure the distance between the bottom of the umbrella and the mound forming around the Pop-up opening and lower the umbrella so a 1/4" gap is achieved. Different abrasives require different heights, so readjust as needed.





DANGER: Never reach into the Pop-up opening while filling the Abrasive Blaster. It can close without warning causing severe injury or death.

ATTACH REMOTE CONTROL HANDLE

Attach the Remote Control Handle to the Blast Hose near the Nozzle with hose clamps or heavy wire ties. Form a loop of Twinline/Control Cord that comes 6" away from the Blast Hose, runs 6" parallel to the Blast Hose, and comes 6" back to the Blast Hose. Using duct tape, attach the Twinline/Control Cord to the Blast Hose where the loop ends by wrapping the tape around the Twinline/Control Cord twice and then around the Blast Hose. This creates a strain-relief attachment and is only necessary on the first connection near the Control Handle. Starting from the Nozzle end of the Blast Hose, attach the Twinline/Control Cord to the blast hose by wrapping duct tape around both every 3 feet.





Operating Procedures

Before You Blast

PRE-BLAST CHECK

Before each use of the Abrasive Blaster, it must be checked to ensure it is in a safe condition to be used. Closely examine all components of the Abrasive Blaster for signs of excessive wear, worn out seals and hoses, or damaged components. If any component of the Abrasive Blaster is found to be damaged or worn, it must be replaced before blasting.



WARNING: Never use an Abrasive Blaster if any components are damaged or worn. Damaged or worn parts must be replaced before use.

ADDING ABRASIVE

Before filling the Abrasive Blaster, make sure the inlet valve is closed and the pressure vessel is in a depressurized state. Abrasive is added by pouring it into the top of the Abrasive Blaster where it can flow around the Pop-up and into the pressure vessel. Do not overfill the Abrasive Blaster. Do not allow foreign materials to enter the Abrasive Blaster. It is recommended that a screen be used to prevent foreign objects from entering the Abrasive Blaster.



DANGER: Never reach into the Pop-up opening while filling the Abrasive Blaster. It can close without warning causing severe injury or death.



WARNING: Pirate Brand® Abrasive Blasters may not be used with abrasives containing silica. Never use abrasives containing silica.



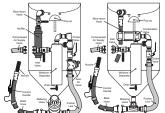
WARNING: Never fill the abrasive blaster with the inlet valve in the open position. Always close the inlet valve before filling.



WARNING: Electrically conductive abrasives may not be used with the abrasive blasters using Electric Remote Control Systems without changing to sealed connectors.



WARNING: Never attempt to move or transport the Abrasive Blaster when it contains Abrasive.



See page 13 for diagram of blaster components

REMOTE CONTROL SYSTEM

Abrasive Blasters must use a Remote Control System (commonly known as deadman) to start and stop abrasive blasting. Remote Control Systems can be electric or pneumatic.

Electric: Connect the Remote Control Handle to the Abrasive Blaster's female twist-lock connector. Connect a 12 VDC power source (12V Battery or Optional 120 VAC to 12 VDC converter) to the Abrasive Blaster's male connector.

Pneumatic: Connect the Remote Control twinline hose to the Abrasive Blaster using the supplied threaded or quick-disconnect fittings. The twinline hose is supplied with different size fittings on each of the 2 lines to prevent them from being connected to the Abrasive Blaster incorrectly. Do not modify or reverse these fittings. It is not recommended that Pneumatic Remote Control Systems are used when the Blast Hose length will be longer than 100 feet.



WARNING: Never operate the Abrasive Blaster without a Remote Control System.



WARNING: Never use bleeder type Remote Control Handles such as Clemco® or A-BEC® style handles with Pirate-Brand® SPH/SPR Series equipment as they may cause the Abrasive Blaster to start without warning or to not stop the Abrasive Blaster when released.



WARNING: Never reverse or modify pneumatic Remote Control twinline hose fittings.



DANGER: Always use caution around electric sources to avoid electric shock. Do not operate electrical remote controlled Abrasive Blasters in wet or other hazardous environments

CONNECTING HOSES

Before connecting hoses to the Abrasive Blaster, make sure the Inlet Valve is closed and the compressed air supply is shut off. Connect the hose coming from the compressed air supply to the inlet on the Abrasive Blaster and secure with safety clips. Connect the blast hose to the coupling on the Metering Valve at the base of the Abrasive Blaster and secure with safety clips or mechanics/safety wire when using BIG GUN couplings.



WARNING: Always use safety devices like clips and whip-checks (safety cables) at hose connections. BIG GUN couplings require the use of safety/mechanics wire for proper securing.



Operating Procedures

Blasting

PRESSURIZING THE ABRASIVE BLASTER

Before pressurizing the Abrasive Blaster make sure the following conditions occur:

- <u>All</u> "BEFORE YOU BLAST" procedures have been followed.
- · The Inlet Valve is closed.
- The Blow-down Valve is closed (SPH systems only).
- The Remote Control Handle is released.
- All hose connections are secure and have a safety clip or safety/mechanics wire installed.
- The Abrasive Blaster is set up in a safe and level location where all people in the vicinity are aware of its presence.
- All necessary safety equipment is present and being worn by all people in the vicinity of the Abrasive Blaster.
- Only personnel who have been thoroughly trained and have read and understand the manual are in the vicinity of the Abrasive Blaster

When these conditions are met, turn on the compressed air source and open the Inlet Valve on the Abrasive Blaster. The Abrasive Blaster is now ready to begin blasting.



DANGER: Never perform any maintenance or attempt to open the Abrasive Blaster in any way while it is pressurized. The violent release of compressed air and propelled objects will cause serious injury or death.



DANGER: Never supply compressed air exceeding 150 PSI (10.3 BAR) to the Abrasive Blaster.



WARNING: Blast Hose may kick back when Remote Control Handle is activated. Be prepared and brace yourself for kick back. Blasters with MPV Metering Valves will normally kick back erratically for a short time when started.



WARNING: All those who will be in the area while blasting is to occur must be properly trained, read the manual, and be wearing safety equipment to protect from the hazards described by the WARNING and DANGER labels located on the Abrasive Blaster. If any labels are worn or missing they must be replaced.



WARNING: 100 PSI Minimum. Failure to provide a constant air supply of at least 100 PSI can cause excessive wear to multiple components and the control system to operate improperly.

USING THE ABRASIVE BLASTER

After pressurizing the Abrasive Blaster, it is ready to begin blasting. Press safety button or push down safety flap and squeeze the Remote Control Handle to start the flow of abrasive and compressed air. Adjustments to the air/abrasive mixture can be made by turning the handle on the Metering Valve. There will be a delay between a change made at the Metering Valve and what comes out of the Nozzle depending on the length of Blast Hose being used. Adjustments to the Metering Valve can only be made when Abrasive Blaster is not in operation.

To stop the flow of compressed air and abrasive, release the Remote Control Handle and blasting will stop after a short time. How long it takes for blasting to stop will depend on the length of Blast Hose being used. On Pressure Release (SPR) Abrasive Blasters, the pressure vessel will automatically exhaust through the Blow-Down Hose causing a rush of compressed air that can propel any loose objects, debris or spilled abrasive at nearby personnel. For this reason, personnel must not be located near a Pressure Release (SPR) Abrasive Blaster when blasting is taking place.



DANGER: Airborne particles produced by abrasive blasting can cause respiratory disease. All persons operating or located near the blasting site must wear approved NIOSH / OSHA approved breathing equipment. Never use abrasive containing silica.



DANGER: Never stand near a Pressure Release (SPR) Abrasive Blaster when it is in operation. The release of the Remote Control handle will cause a sudden and violent release of compressed air from the exhaust hose without warning. Only Adjust the Metering Valve after the Abrasive Blaster has completely depressurized.



WARNING: Only personnel thoroughly trained in abrasive blasting should operate the Abrasive Blaster. This manual only provides basic information on how to safely operate the features of Pirate Brand® SPH/SPR Series Abrasive Blasters.



WARNING: Never point the blast Nozzle at yourself, other people, or the Abrasive Blaster.



WARNING: Never use the abrasive blaster without a nozzle securely installed in the blast hose nozzle holder.



WARNING: The Choke Valve must be completely open when blasting or damage to equipment will occur.



Operating ProceduresBlasting

DRAINING THE MOISTURE SEPARATOR

During blasting, the Moisture Separator must be periodically drained. The best way to accomplish this is to leave the drain valve slightly open all the time so it constantly leaks air and forces moisture out.



WARNING: The Abrasive Blaster must be supplied with clean, cool, dry compressed air in order to function properly. The included Moisture Separator on the Abrasive Blaster may not be sufficient to achieve this depending on the quality of the air being supplied.

SHUTTING DOWN THE ABRASIVE BLASTER

When blasting is complete, the Abrasive Blaster will need to be shut down. Make sure the Remote Control Handle is released then close the Inlet Valve. Non Short-Cycle Pressure Release (SPR) Abrasive Blasters will already be depressurized. To depressurize Short-Cycle blasters, activate the remote mounted blow-down button. To depressurize Pressure Hold (SPH) Abrasive Blasters, slowly open the Blow-down Valve to allow the compressed air stored in the Abrasive Blaster to escape.



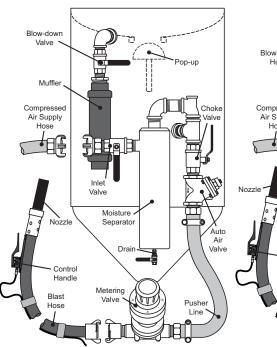
WARNING: Never operate a Pressure Hold (SPH) Abrasive Blaster without a muffler on the Blow-down valve. Without the muffler, the sudden release of compressed air can cause severe injury.

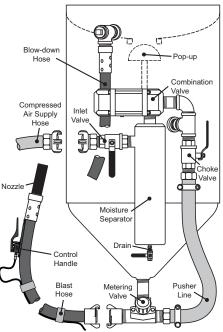
DISCONNECTING AIR SUPPLY HOSE

After the Abrasive Blaster has been depressurized, and the Inlet Valve has been closed, the Compressed Air Supply Hose may still contain pressure which must be released before disconnecting the hose. To do this shut off the compressed air at its source, and open the Drain Valve on the Abrasive Blaster. Slowly open the inlet valve on the Abrasive Blaster. The compressed air stored in the Compressed Air Supply Hose can now escape through the Drain Valve. When you no longer hear air escaping through the drain valve, squeeze the Compressed Air Supply Hose to confirm the absence of compressed air. After confirming the absence of compressed air in the Compressed Air Supply Hose it is ready to be disconnected.



DANGER: Never disconnect any compressed air supply hose without first performing the "DISCONNECTING AIR SUPPLY HOSE" procedure described above. Failure to do so can cause the hose to blow off violently injuring or killing nearby people.







Maintenance Procedures



DANGER: Never perform any maintenance or attempt to open the Abrasive Blaster in any way while it is pressurized. The violent release of compressed air and propelled objects will cause serious injury or death.



WARNING: Maintenance procedures are to be performed by experienced qualified personnel only. Failure to perform maintenance procedures correctly at the intervals specified below can lead to performance problems and equipment failure, and will void the equipment warranty.

Maintenance Schedule				
Procedure To Be Performed	Maintenance Interval			
1 - Inspect Personal Protective Equipment (PPE) Including but not limited to: Respirators, Airline Filters, Carbon-Monoxide Monitors, Hearing Protection, Eye Protection, Foot Protection, Protective Clothing & Gloves Reference www.osha.gov 29 CFR 1910.132 - General Requirements (PPE) 29 CFR 1910.133 - Eye (PPE) 29 CFR 1910.134 - Respiratory (PPE) 29 CFR 1910.136 - Feet (PPE) 29 CFR 1910.138 - Protective Clothing & Gloves (PPE) 29 CFR 1926.101 - Hearing (PPE)	Every 8 Hours Of Use			
2 - Inspect Remote Control Handles & Control Hose/Cord	Every 8 Hours Of Use			
3 - Inspect Blast Hose, Couplings & Gaskets	Every 8 Hours Of Use			
4 - Inspect Blasting Nozzle	Every 8 Hours Of Use			
5 - Inspect Air Hose, Couplings & Gaskets	Every 8 Hours Of Use			
6 - Inspect & Clean Blow-Down Muffler (If Equipped)	Every 40 Hours Of Use			
7 - Inspect Blow-Down Hose Assembly (If Equipped)	Every 200 Hours Of Use			
8 - Inspect Pop-Up & Pop-Up Gasket	Every 200 Hours Of Use			
9 - Service Metering Valve Every 600 Hour				
10 - Service Automatic Air Valve (If Equipped)	Every 600 Hours Of Use			
11 - Service Combination Valve (If Equipped)	Every 600 Hours Of Use			
12 - Service Control Valve(s) (If Equipped) Descriptions of maintenance procedures referenced in this table are located on the	Every 600 Hours Of Use			

Descriptions of maintenance procedures referenced in this table are located on the next page.



Maintenance Procedures

Procedure Details

1. Inspect Personal Protective Equipment (PPE)

Inspect ALL Personal Protective Equipment (PPE) for proper fit, condition & operation as designed. Replace, repair, or be fitted as needed.

2. Inspect Remote Control Handles and Control Hose/Cord

Pneumatic Remote Control Systems:

Inspect Control Handle for damage making sure the Safety Flap/Lever Lock/Button is in good working order and replace or repair as needed. Inspect twinline hoses and replace if leaks, areas that show abrasion, or soft spots are found.

Electric Remote Control Systems:

Inspect Control Handle for damage making sure the Safety Flap/Lever Lock/Button is in good working order and replace or repair as needed. Inspect control cord and replace if damaged plug ends, areas that show abrasion, exposed wires, or cracks are found.

3. Inspect Blast Hose, Couplings & Gaskets

Inspect Blast Hose for leaks, abrasion & soft spots, and replace as needed. Inspect couplings for damage, leaks & wear, and replace as needed. Inspect coupling gaskets for leaks & wear, and replace as needed. Always use safety clips & whip checks (safety cables) at Blast Hose connections.

4. Inspect Blasting Nozzle

Inspect the Blasting Nozzle for wear and proper bore diameter. Replace the Blasting Nozzle when the bore diameter has worn to 1/16" wider than its original diameter. Example: replace a #5 nozzle (5/16" bore) when the bore reaches 3/8"

5. Inspect Air Hose, Couplings & Gaskets

Inspect Air Hose for leaks, abrasion & soft spots, and replace as needed. Inspect couplings for damage, leaks & wear, and replace as needed. Inspect coupling gaskets for leaks & wear, and replace as needed. Always use safety clips & whip checks (safety cables) at Air Hose connections.

6. Inspect & Clean Blow-Down Muffler

Remove the Blow-down muffler, turn it upside-down and tap on a hard surface to free trapped debris. If muffler is clogged and can't be cleaned out sufficiently, it must be replaced.

7. Inspect Blow-down Hose Assembly

Remove & inspect the Blow-down Hose assembly. If leaks or soft spots are found, it must be replaced.

8. Inspect Pop-Up & Pop-Up Gasket

Inspect the Pop-Up & Pop-Up Gasket for wear and replace as necessary.

9. Service Metering Valve

Disassemble, clean & inspect the Metering Valve for proper operation and worn components. Replace any worn components found. Lubricate APV & APVII valves with silicone paste before reassembling.

10. Service Automatic Air Valve

Disassemble, clean & inspect for proper operation and worn components. Replace any worn components found. Lubricate with silicone paste before reassembling.

11. Service Combination Valve

Disassemble, clean & inspect for proper operation and worn components. Replace any worn components found. Lubricate with silicone paste before reassembling.

12. Service Control Valve(s)

Disassemble, clean & inspect for proper operation and worn components. Replace any worn components found. Lubricate with silicone paste before reassembling.



Troubleshooting

Performance Related Issues



DANGER: Never attempt to open the Abrasive Blaster in any way while it is pressurized. Use extreme caution when performing troubleshooting procedures that involve pressurizing the Abrasive Blaster. Troubleshooting procedures are to be performed by experienced qualified personnel only.

NO ABRASIVE FLOW WHEN BLASTING (AIR ONLY)

- 1. The Abrasive Blaster is empty or has no Abrasive in it.
- 2. The Union-end Ball Valve above the Metering Valve is closed (if
- 3. Abrasive cut-off function is engaged halting the flow of abrasive (if equipped).
- 4. The Metering Valve is closed or has not been adjusted properly. If the Metering Valve is an APV or APVII and you are concerned the valve is not opening, the following test can be performed:

Close the Metering Valve fully by turning the knob clockwise until it stops, then turn the knob counter-clockwise about 9 full turns. Close the Union-end Ball Valve above the Metering Valve (if equipped). Close the Choke Valve, then depress the control handle and check to see if the knob is hard to turn or if it will not turn at all. If the knob is hard to turn or will not turn at all then the Metering Valve is opening properly. Lastly, release the control handle and open the Choke Valve and Union-end Ball Valve located above the Metering Valve if equipped.

5. There is an obstruction in the Metering Valve. To clear the obstruction for both APV series and MPV series Metering Valves, perform the following procedure:

Turn the knob on the Metering Valve clockwise until it stops and then turn the knob counter-clockwise 9 full turns to open it completely. Depress the control handle and have a second qualified person close the choke valve for 2 seconds, and then open it again immediately. This will push minor obstructions such as a small amount of wet abrasive, a piece of paper from a bag, or bridged paint chips through the Metering Valve and out the Nozzle. Readjust the Metering Valve back to the desired setting for blasting, and check to see if the obstruction has been cleared.

If there is still an obstruction and your Abrasive Blaster is equipped with a Union-end Ball Valve above the Metering Valve, close the Union-end Ball Valve and depressurize the Abrasive Blaster. Remove the Metering Valve by loosening the union on the Union-end Ball Valve. With the Metering Valve removed and the Abrasive Blaster depressurized, open the Union-end Ball Valve slowly to see if a steady stream of abrasive falls out. If you do not see a steady stream of abrasive there is a large obstruction such as a large piece of paper from a bag of abrasive. If your Abrasive Blaster is not equipped with a Union-end Ball Valve, then you must depressurize the Abrasive Blaster, remove the pusher line, and remove the Metering Valve to check for a steady stream of abrasive. If abrasive flows, wait until the Abrasive Blaster is empty before reinstalling

If you have determined there is a large obstruction, then the obstruction must be removed from inside the Pressure Vessel. To do this. make sure the Abrasive Blaster is depressurized and remove the Handway Assembly. Scoop or vacuum out all the abrasive from inside the pressure vessel and remove the obstruction. Reinstall the Handway Assembly and Metering Valve and tighten them securely, then Refill the Abrasive Blaster.

- It is recommended that a screen be used to prevent foreign objects from entering the Abrasive Blaster and causing an obstruction.
- 6. The Abrasive Blaster has wet abrasive in it. The wet abrasive must be removed by depressurizing the Abrasive Blaster, removing the Handway Assembly, and scooping or vacuuming it out.

Dry abrasive must always be used. Clean, cool, dry air must be supplied to the Abrasive Blaster in order to prevent the abrasive from getting wet. For Abrasive Blasters being used outside, it is recommended that a lid be used to keep water from entering the Abrasive Blaster.

ABRASIVE STREAM IS TOO HEAVY OR THROBBING WHEN BLASTING

Possible Causes:

Note: SPR Systems may throb temporarily when starting up if abrasive has collected in blast hose from previous use. This is normal and requires no action to correct.

- 1. Choke Valve is partially closed. Never run the Abrasive Blaster with the Choke Valve in any other position except fully open or damage to the Abrasive Blaster will occur.
- 2. The Metering Valve needs to be adjusted.

LOW PRESSURE AT THE NOZZLE

Possible Causes:

- 1. Air compressor is the wrong size (too small) or the load button has not been pushed or turned on. (100 PSI Minimum)
- 2. Nozzle is worn out and the compressor cannot keep up with the increased demand.
- 3. Air supply hose to the blast machine is too small.
- 4. There is a hole in the blast hose.
- 5. Pop-up is not sealing properly.
- 6. Handway Assembly is leaking.
- 7. Dirty or clogged Auto Air Valve Vent (if equipped).
- 8. Diaphragm in Auto Air Valve is damaged, defective, or worn out (if equipped). To test, put your thumb over the vent. If any air is coming out with the control handle depressed, the diaphragm must be replaced.
- 9. Choke Valve is partially closed. Never run the Abrasive Blaster with the Choke Valve in any other position except fully open or damage to the Abrasive Blaster will occur.
- 10. Abrasive Metering Valve is open too far.
- 11. Obstruction in Nozzle.
- 12. Regulator needs adjustment (if equipped).

ABRASIVE BLASTER WILL NOT TURN ON OR IS SLOW TO TURN ON

Possible Causes:

- 1. Air compressor is the wrong size (too small) or the load button has not been pushed or turned on. (100 PSI Minimum)
- 2. Nozzle is worn out and the compressor cannot keep up with the increased demand.
- 3. Air supply hose to the blast machine is too small.
- 4. Control hoses and/or fittings are leaking. 5. 90 micron strainer clogged (if equipped)
- 6. Obstruction in Nozzle.
- 7. Dirty or clogged Auto Air Valve Vent (if equipped).
- 8. The Pneumatic Control Handle is damaged, defective or worn out (if equipped).
- 9. The Electric Control Handle is damaged, defective or worn out (if
- 10. The Electric Control Coil(s) are defective (if equipped).
- 11. Power Source (battery or AC-DC converter) is not providing sufficient power to open electric control valves (if equipped).
- 12. The Electric Control Cord is damaged, defective or worn out (if
- 13. Control Valve stuck or in need of service due to lack of lubrication, or is damaged, defective or worn out (if equipped).
- 14. Diaphragm in Auto Air Valve is damaged, defective, or worn out (if equipped). To test, put your thumb over the vent. If any air is coming out with the control handle depressed, the diaphragm must be replaced.



Troubleshooting

Operational Related Issues



DANGER: Never attempt to open the Abrasive Blaster in any way while it is pressurized. Use extreme caution when performing troubleshooting procedures that involve pressurizing the Abrasive Blaster. Troubleshooting procedures are to be performed by experienced qualified personnel only.

BLAST MACHINE TURNS ON ACCIDENTALLY OR WITHOUT WARNING

Possible Causes:

- 1. The safety flap, lever or lock button on the Control Handle is damaged or missing.
- 2. The lower rod seal in the Combination Valve is damaged, defective, or worn out (if equipped). To test to see if this is the problem, first turn on the air supply to the pot making sure the Blast Hose is being held tight to control it if it starts blasting. Without squeezing the Control Handle, have someone who is not holding the Blast Hose remove the small side (1/8") of the Twinline Control Hose from the Combination Valve. There should not be any air coming out of the Combination Valve where the Twinline was just removed. If there is air, then depressurize the Abrasive Blaster and check the Combination Valve lower rod seal and lower rod guide "O"-ring to make sure they are not damaged, defective or worn out. Also check to see if the Combination Valve lower rod guide has been installed backwards.
- 3. The Pneumatic Control Handle is damaged, defective or worn out (if equipped).
- 4. A bleeder type control handle has been installed.



WARNING: Never use bleeder type Remote Control Handles such as Clemco® or A-BEC® style handles with Pirate-Brand® SPH/SPR as they may cause the Abrasive Blaster to start without warning or to not stop the Abrasive Blaster when released.

- 5. The Electric Control Handle is damaged, defective or worn out (if equipped).
- $\bf 6.$ The Electric Control Cord is damaged, defective or worn out (if equipped).
- 7. "O"-ring on the shaft of the Auto Air Valve is damaged, defective or worn out (if equipped).

BLAST MACHINE IS SLOW TO TURN OFF OR WILL NOT TURN OFF WHEN CONTROL HANDLE IS RELEASED

Possible Causes:

1. A bleeder type control handle has been installed.



WARNING: Never use bleeder type Remote Control Handles such as Clemco® or A-BEC® style handles with Pirate-Brand® SPH/SPR as they may cause the Abrasive Blaster to start without warning or to not stop the Abrasive Blaster when released.

- 2. The Pneumatic Control Handle is damaged, defective or worn out (if equipped).
- 3. The Electric Control Handle is damaged, defective or worn out (if equipped).
- 4. The Electric Control Cord is damaged, defective or worn out (if equipped).
- 5. The Control Valve is stuck or in need of service due to lack of lubrication, or is damaged, defective or worn out (if equipped)

- 6. The lower rod seal in the Combination Valve is damaged, defective, worn out, or has been installed backwards (if equipped)
- 7. The lower rod guide in the Combination Valve has been installed backwards (if equipped).
- 8. The lower rod guide "O"-ring in the Combination Valve is damaged, defective or missing (if equipped).

To test to see if items 6, 7 or 8 are the problem, first turn on the air supply to the pot making sure the Blast Hose is being held tight to control it if it starts blasting. Without squeezing the Control Handle, have someone who is <u>not</u> holding the Blast Hose remove the small side (1/8") of the Twinline Control Hose from the Combination Valve. There should not be any air coming out of the Combination Valve where the Twinline was just removed. If there is air, then depressurize the Abrasive Blaster and check the Combination Valve lower rod seal and lower rod guide "O"-ring to make sure they are not damaged, defective or worn out. Also check to see if the Combination Valve lower rod guide has been installed backwards.

- 9. The Combination Valve Plug Assembly is not seating properly because it is damaged, defective or worn out (if equipped).
- 10. The Combination Valve Spring is damaged or defective (if equipped).
- 11. Blow-down Muffler is clogged slowing the release of air.

ABRASIVE BLASTER AIR BLAST STOPS BUT ABRASIVE KEEPS FLOWING WHEN CONTROL HANDLE IS RELEASED (SYSTEMS WITH APV SERIES METERING VALVES ONLY)

Possible Causes:

- 1. The Urethane Seat (black) in the Metering Valve is damaged, defective or worn out.
- 2. The Urethane Sleeve (black) in the Metering Valve is damaged, defective, or worn out.
- 3. The Plunger (tungsten carbide) in the Metering Valve is damaged, defective, or worn out.
- 4. Foreign material is stuck between the Plunger and the Seat in the Metering Valve.
- 5. The Metering Valve Spring is damaged, defective, or worn out.

BLAST MACHINE ABRASIVE STOPS BUT AIR BLAST WILL NOT SHUT OFF WHEN CONTROL HANDLE IS RELEASED

Possible Causes:

- 1. Auto Air Valve Seat is damaged, defective, or worn out.
- 2. Auto Air Valve Disc is damaged, defective, or worn out.
- 3. "O"-ring on the Auto Air Valve Shaft is damaged, defective or worn out.
- 4. Auto Air Valve Spring is damaged, defective, or worn out.



Warranty

PIRATE BRAND® ABRASIVE BLAST POT EQUIPMENT 5 YEAR / 10 YEAR LIMITED WARRANTY

5 YEAR LIMITED ABRASIVE BLAST POT WARRANTY. Manufacturer warrants the complete abrasive blast pot it manufactures to be free of defects in material and workmanship for a period of five (5) years from the date of invoice.

10 YEAR LIMITED PRESSURE VESSEL WARRANTY. Manufacturer warrants the abrasive blast pot pressure vessel it manufactures to be free of defects in material and workmanship for a period of ten (10) years from the date of invoice.

LIMITATION OF WARRANTIES AND REMEDIES. THIS WARRANTY IS EXTENDED ONLY TO THE BUYER WHO PURCHASES THE ABRASIVE BLAST POT DIRECTLY FROM THE MANUFACTURER OR ITS AUTHORIZED DISTRIBUTORS AND IS NON-TRANSFERABLE. THE PURCHASER'S EXCLUSIVE REMEDY ARISING FROM ITS PURCHASE OR USE OF THE PRODUCT SHALL BE STRICTLY LIMITED TO THE REPAIR OR REPLACEMENT OF THE PRODUCTS, AT THE DISCRETION OF THE MANUFACTURER, AND ALL WARRANTY CLAIMS OR REQUESTS MUST BE MADE IN WRITING TO THE MANUFACTURER WITHIN TEN (10) DAYS AFTER FAILURE OF THE PRODUCT. ALL OBLIGATIONS OR LIABILITIES OF MANUFACTURER OR SELLER FOR DAMAGES ARISING OUT OF OR IN CONNECTION WITH THE PRODUCT AND USE OR PERFORMANCE OF THE PRODUCTS, EXCEPT AS EXPRESSLY PROVIDED HEREIN, ARE FULLY DISCLAIMED AND EXCLUDED, AND NO SELLER OR DISTRIBUTOR HAS ANY AUTHORITY TO MAKE ANY WARRANTY OR ASSUME ANY LIABILITY ON BEHALF OF THE MANUFACTURER IN CONNECTION WITH THE SALE OF THE PRODUCT EXCEPT AS STATED HEREIN.

AS A CONDITION OF THE PURCHASE, PURCHASER AGREES THAT MANUFACTURER AND SELLER SHALL NOT, UNDER ANY CIRCUMSTANCES, BE LIABLE FOR ANY COST OF FREIGHT, SHIPPING OR TRANSPORTATION, LABOR, SPECIAL CHARGES, NORMAL MAINTENANCE SERVICES, LOST OPERATING TIME. LOSS OF USE, LOST PROFITS, LOSS OF GOODWILL, CONSEQUENTIAL DAMAGES, PUNITIVE OR EXEMPLARY DAMAGES, OR OTHER DAMAGES OR LOSS. OTHER THAN AS DESCRIBED HEREIN, MANUFACTURER AND SELLER MAKE NO WARRANTY OF ANY KIND, EXPRESS OR IMPLIED, WITH RESPECT TO THE PRODUCTS, AND SPECIFICALLY DISCLAIM ANY WARRANTY OF MERCHANTABILITY. FITNESS FOR A PARTICULAR PURPOSE. OR OTHER WARRANTY. PURCHASER ASSUMES ALL RISK AND LIABILITY RESULTING FROM THE USE OF THE PRODUCTS. PURCHASER FURTHER AGREES AS A CONDITION OF THE SALE AND THE USE OF THE PRODUCT, THAT ANY DAMAGES OR RISK OF LOSS OTHER THAN AS DESCRIBED HEREIN ABOVE, SHALL BE THE EXCLUSIVE RESPONSIBILITY OF THE PURCHASER AND NOT THE MANUFACTURER OR SELLER. MANUFACTURER AND SELLER SHALL NOT BE LIABLE FOR ANY DAMAGES INCURRED BY ANY PERSON AS A RESULT OF MISUSE, IMPROPER INSTALLATION, IMPROPER APPLICATION, IMPROPER OPERATION OF THE PRODUCTS, NORMAL WEAR AND TEAR, ALTERATIONS OR MODIFICATIONS MADE TO THE PRODUCTS, OR ACCIDENT. THE USE OF REPLACEMENT PARTS NOT PROVIDED OR AUTHORIZED BY THE MANUFACTURER VOIDS ALL WARRANTIES.

A COMPLETELY FILLED OUT WARRANTY CARD MUST BE RETURNED TO THE MANUFACTURER WITHIN THIRTY (30) DAYS OF PURCHASE OF THE PRODUCT OR ALL WARRANTIES ARE VOID. PRODUCT MUST BE MAINTAINED IN ACCORDANCE TO THE MAINTENANCE SCHEDULE PROVIDED IN THE PRODUCT MANUAL, FAILURE TO MAINTAIN THE PRODUCT IN ACCORDANCE WITH THE MAINTENANCE SCHEDULE VOIDS ALL WARRANTIES. THIS WARRANTY DOES NOT COVER FACTORY INSTALLED OR CUSTOMER INSTALLED ACCESSORIES.

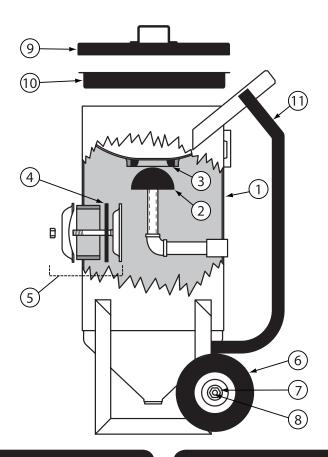
WARRANTY CLAIMS. Warranty claims must be submitted to the manufacturer within ten (10) days after failure of the product. Contact information for warranty claims:

Forecast Sales, Inc. 2719 Tobey Dr. Indianapolis, IN 46219 317-829-0147

Effective July 8, 2015



Pressure Vessel Parts Lists



3.5 Cu. Ft. Portable Vessels

1	888-1011-00303PB	VESSEL, PORTABLE, 3.5 CU. FT. (100 LITERS), 150 PSI (10.3 BAR), 90° CONE BOTTOM, 9" CLEARANCE, 18" DIA, INCLUDES HANDWAY ASSEMBLY, WHEELS, POP-UP & POP-UP GASKET
2	888-2100-010PB	POP-UP W/STEM URETHANE, LARGE
3	888-2100-011PB	POP-UP GASKET URETHANE, LARGE
4	888-7000-00106PB	GASKET, HANDWAY, 6" x 8"
5	888-7000-00111PB	HANDWAY CRAB ASSY 6" x 8"
6	888-7046-003PB	WHEEL & TIRE, 1 BAG, 3 BAG, 800 MT & 1600 MT
7	888-7019-519PB	NUT, NYLOCK, 3/4" UNC
8	888-7040-003PB	AXLE, 3/4" x 22", 1 BAG, 3 BAG & 1600 MT
9	888-5010-030PB	LID, 18" DIA, W/HANDLE, POWDER COATED
10	888-5011-030PB	SCREEN, LOW PROFILE, 18" (1/4" MESH), POWDER COATED BLACK
10	888-5011-031PB	SCREEN, FINE MESH, LOW PROFILE, 18" (3/32" MESH), POWDER COATED BLACK
11	888-7002-003PB	LOADING SKID / VALVE GUARD 3 BAG, POWDER

6.5 Cu. Ft. Portable Vessels

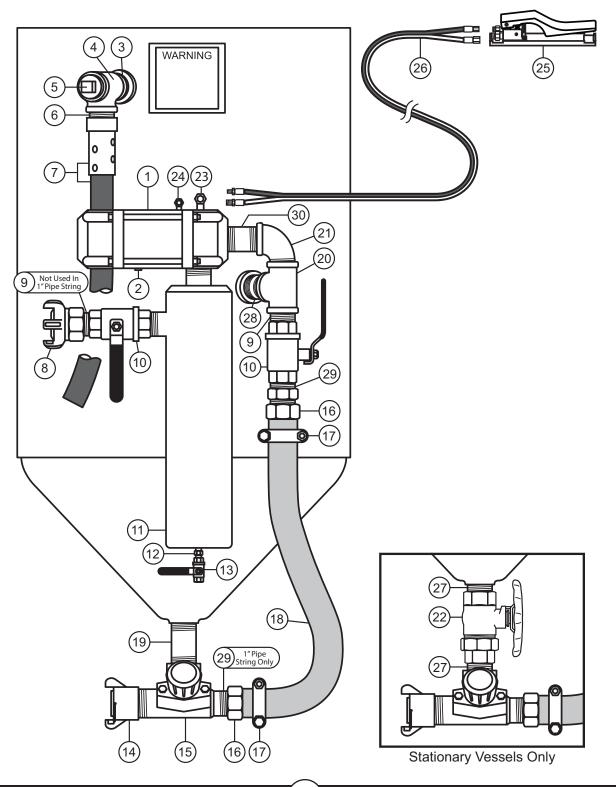
	1	888-1011-00603PB	VESSEL, PORTABLE, 6.5 CU. FT. (185 LITERS), 150 PSI (10.3 BAR), 90° CONE BOTTOM, 9" CLEARANCE, 24" DIA, INCLUDES HANDWAY ASSEMBLY, WHEELS, POP-UP & POP-UP GASKET
	2	888-2100-010PB	POP-UP W/STEM URETHANE, LARGE
	3	888-2100-011PB	POP-UP GASKET URETHANE, LARGE
	4	888-7000-00106PB	GASKET, HANDWAY, 6" x 8"
	5	888-7000-00111PB	HANDWAY CRAB ASSY 6" x 8"
Γ	6	120-4270	WHEEL AND TIRE, 16" x 4" BLACK
	7	888-7019-527PB	NUT, NYLOCK, 1" UNC
	8	888-7040-006PB	AXLE 1" x 33", 6 - 10 BAG POT
	9	888-5010-060PB	LID, 24" DIA, W/HANDLE, POWDER COATED
Γ	10	888-5011-060PB	SCREEN, LOW PROFILE, 24" (1/4" MESH), POWDER COATED BLACK
	10	888-5011-062PB	SCREEN, FINE MESH, LOW PROFILE, 24" (3/32" MESH), POWDER COATED BLACK
	11	888-7002-006PB	LOADING SKID / VALVE GUARD 6 BAG, POWDER COATED BLACK

6.5 Cu. Ft. Stationary Vessels

		·
1	888-0430-00000PB	VESSEL, STATIONARY, 6.5 CU FT (185 LITERS), 150 PSI (10.3 BAR), 90*CONE BOTTOM, 13"CLEARANCE, 54"OAH INCLUDES: 9"UMBRELLA, HANDWAY ASSEMBLY, POP-UP & SKIRTED POP-UP GASKET
2	888-2100-010PB	POP-UP W/STEM URETHANE, LARGE
3	888-2100-011PB	POP-UP GASKET URETHANE, LARGE
4	888-7000-00106PB	GASKET, HANDWAY, 6" x 8"
5	888-7000-00111PB	HANDWAY CRAB ASSY 6" x 8"
9	888-5010-060PB	LID, 24" DIA, W/HANDLE, POWDER COATED BLACK



SPR SERIES - Pneumatic Controls





3.5/6.5 Cu Ft SPR Abrasive Blasters - Pneumatic Controls - Parts List

1-1/4" PIPE STRING 1" PIPE STRING 1-1/2" BIG-GUN™ PIPE STRING VALVE, COMBINATION II, 1-1/2", BIG-GUN™ VALVE, COMBINATION, 1-1/4" 888-2225-000PB VALVE, COMBINATION II, 1-1/4" 888-2014-300PB 3 888-3029-10711PB NIPPLE, TBE, GALV, 1-1/4" x 3" 888-3029-10714PB NIPPLE, TBE, GALV, 1-1/4" x 4" PIPE PLUG, GALV, 1-1/4' 888-4115-005PB BLOWDOWN HOSE ASSY, 3/4" x 18", SURVIVOR TM, 4 PLY, WP 150 PSI (FOR ALL PORTABLE BLASTERS) 888-4115-00503PB BLOWDOWN HOSE ASSY, 3/4" x 3', SURVIVOR™, 4 PLY, WP 150 PSI 888-4115-00510PB BLOWDOWN HOSE ASSY, 3/4" x 10', SURVIVOR™, 4 PLY, WP 150 PS 888-4115-00515PB BLOWDOWN HOSE ASSY, 3/4" x 15', SURVIVOR™, 4 PLY, WP 150 PSI 888-3029-10799PB NIPPLE, TBE, GALV, 1-1/4" x CLOSED 9 888-3029-10699PB NIPPLE, TBE, GALV, 1" x CLOSED 888-3029-10899PB NIPPLE, TBE, GALV, 1-1/2" x CLOSED BALL VALVE, FULL PORT, 1" NPT BALL VALVE, FULL PORT, 1-1/2" NPT BALL VALVE, FULL PORT, 1-1/4" NPT 11 888-1200-006PB 888-1200-007PB MOISTURE TRAP 1-1/4 888-1200-010PE 888-3031-31202PB NIPPLE, HEX 1/4" MNPT x 1/4" MNPT 12 13 VB025 BALL VALVE, FULL PORT, 1/4" NPT THD QUICK COUPLING, ALUMINUM 1-1/2", FULL PORT SB-2-IR THD QUICK COUPLING, IRON, 1-1/2" SB-3X-AL 888-2125-106PB MPV, 1", W/URETHANE SLEEVE 888-2125-107PB MPV. 1-1/4", W/URETHANE SLEEVE 888-2125-108PB MPV. 1-1/2", W/URETHANE SLEEVE 888-2126-107PB MPV II, 1-1/4" W/ URETHANE SLEEVE 888-2126-106PB MPV II, 1" W/ URETHANE SLEEVE 888-2126-108PB MPV II, 1-1/2" W/ URETHANE SLEEVE HOSE, INSERT SWIVEL, 1", INCLUDES HOSE, INSERT SWIVEL, 1-1/4", HOSE, INSERT SWIVEL, 1-1/2", 888-4205-107PB 888-4205-108PB 888-4205-106PB GASKET INCLUDES GASKET INCLUDES GASKET 888-4205-10699PB HOSE, SWIVEL GASKET, 1" 888-4205-10799PB HOSE, SWIVEL GASKET, 1-1/4" 888-4205-10899PB HOSE, SWIVEL GASKET, 1-1/2" 17 888-4235-006PB HOSE, CLAMP, DOUBLE BOLT, 1" 888-4235-007PB HOSE, CLAMP, DOUBLE BOLT, 1-1/4" 888-4235-008PB HOSE, CLAMP, DOUBLE BOLT, 1-1/2" HOSE, AIR, RED. NOMINAL 1" ID x 1-1/2" HOSE, AIR, RED, NOMINAL 1-1/4" ID x HOSE, AIR, RED, NOMINAL 1-1/2" ID x 112-0114 1-51/64" OD, WP 250 PSI

TEE, GALV, 1-1/4"

888-3031-30707PB HEX NIPPLE, 1-1/4" x 1-1/4"

888-3011-107PB

STATIONARY VESSELS ONLY

888-2263-001PB HANDLE, CONTROL, PNEUMATIC #2 (DEADMAN CONTROL HANDLE) (STANDARD INCLUDED HANDLE)

HOSE, TWINLINE CONTROL, ASSEMBLY, YEL/YEL W/BLACK STRIPE, NOMINAL 3/16" ID x 55'
HOSE, TWINLINE CONTROL, ASSEMBLY, YEL/YEL W/BLACK STRIPE, NOMINAL 3/16" ID x 110

888-3028-10799PB NIPPLE, TBE, SCHEDULE 80, GALV, 1-1/4" x CLOSED

888-3028-10711PB NIPPLE, TBE, SCHEDULE 80, GALV, 1-1/4" x 3"

888-2263-000PB HANDLE, CONTROL, PNEUMATIC (DEADMAN CONTROL HANDLE)

888-2263-002PB HANDLE, CONTROL, PNEUMATIC #3 (DEADMAN CONTROL HANDLE)

888-3028-10714PB NIPPLE, TBE, SCHEDULE 80, GALV, 1-1/4" x 4"

888-3013-10706PB TEE, GALV, 1-1/4" x 1" x 1-1/4"

888-4203-50202PB SWIVEL 90°, 1/4"MNPT x 1/4"F

29 888-3031-30606PB HEX NIPPLE, 1" x 1"

30 888-3029-10711PB NIPPLE, TBE, GALV, 1-1/4" x 3"

888-3006-107PB ELBOW, STREET, 90°, GALV, 1-1/4"

TEE REDUCING, GALV, 1-1/2" x 1-1/2"

NIPPLE, TBE, SCHEDULE 80, GALV,

888-3006-108PB ELBOW, STREET, 90°, GALV, 1-1/2"

888-3031-30808PB | HEX NIPPLE, 1-1/2" x 1-1/2"

888-3029-10814PB NIPPLE, TBE, GALV, 1-1/2" x 4"

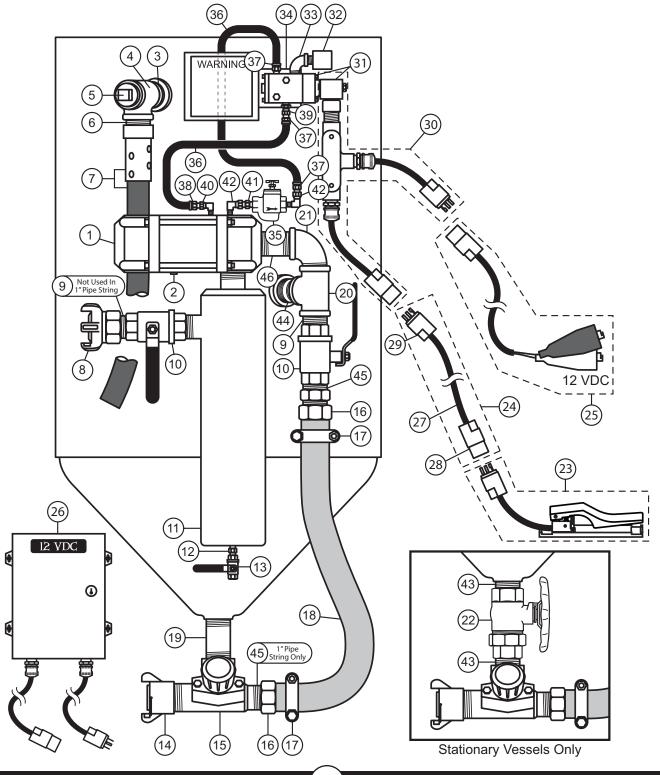
888-3038-10807PB

^{*} See "Valve Parts Lists" Section for detailed parts list.

^{**} See "Control Handle Parts Lists" Section for detailed parts list.



SPR SERIES - Electric Controls





3.5/6.5 Cu Ft SPR Abrasive Blasters - Electric Controls - Parts List 1-1/4" PIPE STRING 1" PIPE STRING 1-1/2" BIG-GUN™ PIPE STRING VALVE, COMBINATION II, 1-1/2", BIG-GUN™ VALVE, COMBINATION, 1-1/4" 888-2225-000PB VALVE, COMBINATION II, 1-1/4" 888-2014-300PB 888-3029-10714PB NIPPLE, TBE, GALV, 1-1/4" x 4" 3 888-3029-10711PB NIPPLE, TBE, GALV, 1-1/4" x 3" PIPE PLUG, GALV, 1-1/4' 888-4115-005PB BLOWDOWN HOSE ASSY, 3/4" x 18", SURVIVOR TM, 4 PLY, WP 150 PSI (FOR ALL PORTABLE BLASTERS) 888-4115-00503PB BLOWDOWN HOSE ASSY, 3/4" x 3', SURVIVOR™, 4 PLY, WP 150 PSI 888-4115-00510PB BLOWDOWN HOSE ASSY, 3/4" x 10', SURVIVOR™, 4 PLY, WP 150 PS 888-4115-00515PB BLOWDOWN HOSE ASSY, 3/4" x 15', SURVIVOR™, 4 PLY, WP 150 PSI 888-3029-10799PB NIPPLE, TBE, GALV, 1-1/4" x CLOSED 9 888-3029-10699PB NIPPLE, TBE, GALV, 1" x CLOSED 888-3029-10899PB NIPPLE, TBE, GALV, 1-1/2" x CLOSED BALL VALVE, FULL PORT, 1-1/2" NPT BALL VALVE, FULL PORT, 1" NPT BALL VALVE, FULL PORT, 1-1/4" NPT 11 888-1200-007PB MOISTURE TRAP 1-1/4 888-3031-31202PB NIPPLE, HEX 1/4" MNPT x 1/4" MNP BALL VALVE, FULL PORT, 1/4" NPT THD QUICK COUPLING, ALUMINUM 1-1/2", FULL PORT SB-2-IR THD QUICK COUPLING, IRON, 1-1/2' SB-3X-AL 888-2125-106PB MPV, 1", W/URETHANE SLEEVE 888-2125-108PB MPV. 1-1/2", W/URETHANE SLEEVE 888-2125-107PB MPV. 1-1/4", W/URETHANE SLEEVE 888-2126-107PB MPV II, 1-1/4" W/ URETHANE SLEEVE 888-2126-106PB MPV II, 1" W/ URETHANE SLEEVE 888-2126-108PB MPV II, 1-1/2" W/ URETHANE SLEEVE HOSE, INSERT SWIVEL, 1", INCLUDES HOSE, INSERT SWIVEL, 1-1/4", HOSE, INSERT SWIVEL, 1-1/2", 888-4205-107PB 888-4205-106PB 888-4205-108PB GASKET INCLUDES GASKET INCLUDES GASKET 888-4205-10699PB HOSE, SWIVEL GASKET, 1" 888-4205-10799PB HOSE, SWIVEL GASKET, 1-1/4" 888-4205-10899PB HOSE, SWIVEL GASKET, 1-1/2" 17 888-4235-006PB HOSE, CLAMP, DOUBLE BOLT, 1" 888-4235-007PB HOSE, CLAMP, DOUBLE BOLT, 1-1/4" 888-4235-008PB HOSE, CLAMP, DOUBLE BOLT, 1-1/2" HOSE, AIR, RED. NOMINAL 1" ID x 1-1/2" HOSE, AIR, RED, NOMINAL 1-1/4" ID x HOSE, AIR, RED. NOMINAL 1-1/2" ID x 112-0114 1-51/64" OD, WP 250 PSI 888-3028-10714PB NIPPLE, TBE, SCHEDULE 80, GALV, 1-1/4" x 4" TEE REDUCING, GALV, 1-1/2" x 1-1/2" 888-3013-10706PB TEE, GALV, 1-1/4" x 1" x 1-1/4" 888-3011-107PB TEE GALV 1-1/4" 888-3038-10807PB 888-3006-107PB ELBOW, STREET, 90°, GALV, 1-1/4" 888-3006-108PB ELBOW, STREET, 90°, GALV, 1-1/2" STATIONARY VESSELS ONLY BALL VALVE, UNION END, 1-1/4" 888-2263-40001PB HANDLE, CONTROL, ELECTRIC w/TWIST-LOCK PLUG (NOT FOR USE WITH STEEL ABR 888-2263-40101PB HANDLE, CONTROL, ELECTRIC #2 w/TWIST-LOCK PLUG (NOT FOR USE WITH STEEL A VES) (STANDARD INCLUDED NON-SEALED CONNECTOR HANDLE) 888-2263-40102PB HANDLE, CONTROL, ELECTRIC #2 w/3 PART SEALED STRAIN RELIEF (APPROPRIATE FOR USE WITH STEEL ABRASIVES) EXTN CORD W/TWIST-LOCK CONNECTORS, 55', 3 PRONG, 2 WIRE, X-TREME DUTY™ URETHANE CONTROL CORD EXTN CORD W/TWIST-LOCK CONNECTORS, 110°, 3 PRONG, 2 WIRE, X-TREME DUTY™ URETHANE CONTROL CORD 888-7074-05501PB EXTN CORD W/SEALED WATERPROOF CONNECTORS, 55′, 3 PRONG, 3 WIRE, X-TREME DUTY™ URETHANE CONTROL CORD EXTN CORD W/SEALED WATERPROOF CONNECTORS, 110', 3 PRONG, 3 WIRE, X-TREME DUTY™ URETHANE CONTROL CORU 888-7072-012PB POWER CORD, 25' 12VDC, 3-LUG, X-TREME DUTY™ URETHANE CORD 888-7072-01201PB POWER CORD W/SEALED WATERPROOF CONNECTOR, 25' 12VDC, 3 PRONG, X-TREME DUTY™ URETHANE CORD POWER SUPPLY 120AC INPUT/12VDC @ 2.5 AMP OUTPUT, 4 CONTROL VALVE MAX LOAD, 3 PRONG CONNECTOR, X-TREME DUTY™ URETHANE CORD PR-SMP3WP 888-7106-183PB CONTROL CORD, X-TREME DUTY™, URETHANE JACKET, 18AWG, 3 WIRE ELECTRIC CONNECTOR, FEMALE, TWIST-LOCK, 3 PRONC ELECTRIC CONNECTOR, SEALED WATERPROOF, FEMALE, 3 PRONG (APPROPRIATE FOR USE WITH STEEL ABRASIVES 888-7109-301PB ELECTRIC CONNECTOR, MALE, TWIST-LOCK, 3 PRONG 888-7109-30102PB ELECTRIC CONNECTOR, SEALED WATERPROOF, MALE, 3 PRONG (APPROPRIATE FOR USE WITH STEEL ABRASIVES) JUNCTION TEE ASSEMBLY, SMALL & BULK BLASTERS, 12VDC W/ TWIST-LOCK CONNECTORS, (1) OUTLET JUNCTION TEE ASSEMBLY, SMALL & BULK BLASTERS, 12VDC W/ SEALED WATERPROOF CONNECTORS, (1) OUTLET 888-2229-100PB VALVE, CONTROL, ELECTRIC, 12VDC (NORMALLY CLOSED) 888-2013-402PB DUST ELIMINATOR, 1/4" MNPT 888-3006-102PB ELBOW, STREET, 90°, GALV, 1/4 888-7033-002PB BRACKET, CONTROL VALVE 888-2301-90290PB STRAINER, BRZ 1/4" 90 MICRON 888-4101-002PB HOSE, AIR, INSTA-GRIP, BLACK, NOMINAL 1/4" ID, 300 PSI 888-4200-30202PB HOSE, PUSH-ON INSERT 1/4" x 1/4" NPT 38 888-4200-30200PB HOSE, PUSH-ON INSERT 1/4" x 1/8" NPT 888-4201-50202PB | STRAIGHT SWIVEL, 1/4"MNPT x 1/4"F 40 888-4203-50000PB SWIVEL 90°, 1/8"MNPT X 1/8"F 888-3031-30202PB HEX NIPPLE 1/4" NPT x 1/4" W/BALL ST 42 888-4203-50202PB SWIVEL 90°, 1/4"MNPT x 1/4"F 888-3028-10711PB NIPPLE, TBE, SCHEDULE 80, GALV, 1-1/4" x 3" NIPPLE, TB

45 888-3031-30606PB HEX NIPPLE, 1" x 1"

46 888-3029-10711PB NIPPLE, TBE, GALV, 1-1/4" x 3"

888-3031-30707PB | HEX NIPPLE, 1-1/4" x 1-1/4"

888-3031-30808PB HEX NIPPLE, 1-1/2" x 1-1/2"

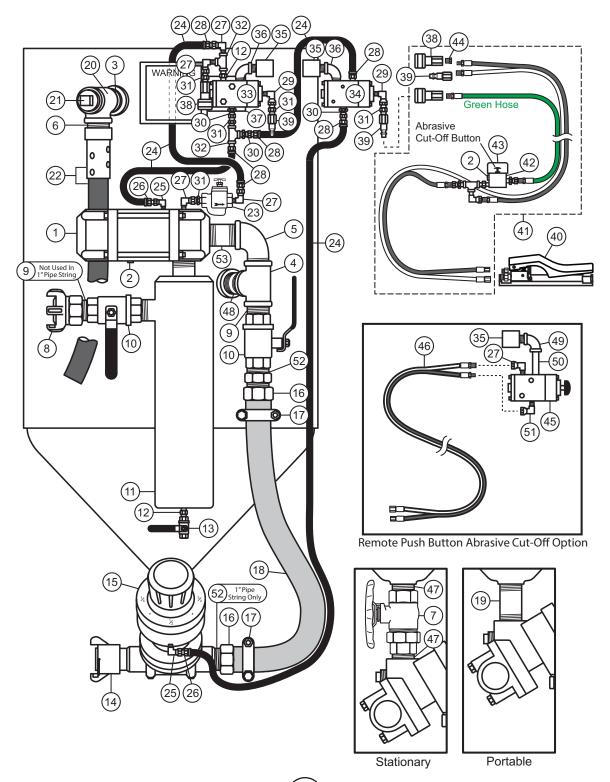
888-3029-10814PB NIPPLE, TBE, GALV, 1-1/4" x 4'

^{*} See "Valve Parts Lists" Section for detailed parts list.

^{**} See "Control Handle Parts Lists" Section for detailed parts list.



SPR SERIES - Pneumatic Abrasive Cut-Off





3.5/6.5 Cu Ft SPR Abrasive Blasters - Pneumatic Abrasive Cut-Off - Parts List

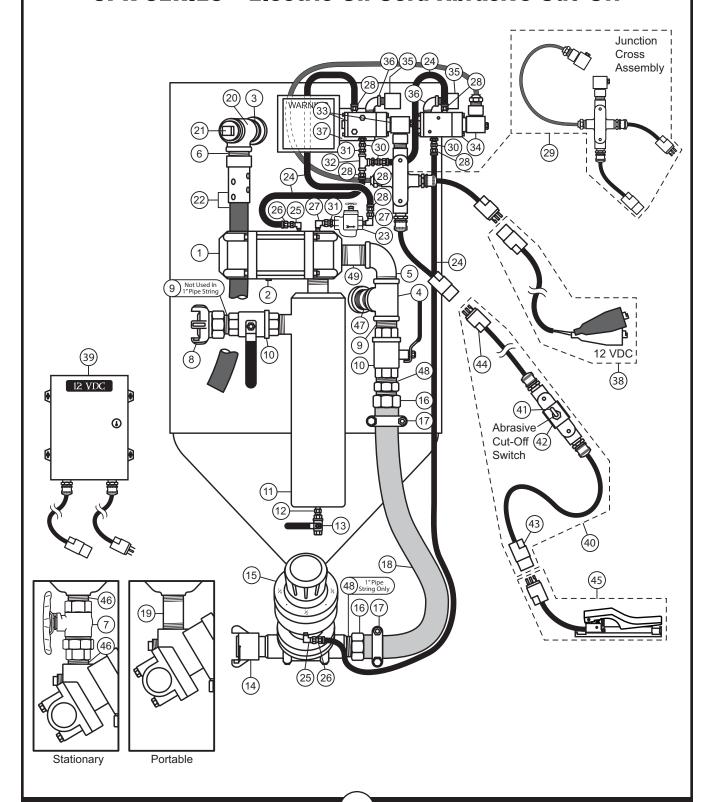
	1" PIPE STRING 1-1/4" PIPE STRING 1-1/2" BIG-GUN™ PIPI			G-GUN™ PIPE STRING		
1*	888-2223-000PB	VALVE, COMBINATION, 1-1/4"			888-2225-001PB	VALVE, COMBINATION II, 1-1/2",
2	888-2225-000PB 888-2014-300PB	VALVE, COMBINATION II, 1-1/4" VENT, 1/8"				BIG-GUN™
3	888-3029-10711PB	NIPPLE, TBE, GALV, 1-1/4" x 3"			888-3029-10714PB	NIPPLE, TBE, GALV, 1-1/4" x 4"
4	888-3013-10706PB	TEE, GALV, 1-1/4" x 1" x 1-1/4"	888-3011-107PB	TEE, GALV, 1-1/4"	888-3038-10807PB	TEE REDUCING, GALV, 1-1/2" x 1-1/2"
_		<u> </u>	000-3011-1071 B	TEE, GAEV, 1-1/4		x 1-1/4"
5 6	888-3006-107PB 888-3029-10799PB	ELBOW, STREET, 90°, GALV, 1-1/4" NIPPLE, TBE, GALV, 1-1/4" x CLOSED			888-3006-108PB	ELBOW, STREET, 90°, GALV, 1-1/2"
7	888-2408-907PB	BALL VALVE, UNION END, 1-1/4", BIG-BORI	E™, W/ HALF HANDL	E.		
8	UM-100	AIR HOSE COUPLING, 2 LUG, 1" MALE	UF-125	AIR HOSE COUPLINGS, 4 LUG, 1-1/4"	UF-150	AIR HOSE COUPLINGS, 4 LUG, 1-1/2"
9	888-3029-10699PB	NPT NIPPLE, TBE, GALV, 1" x CLOSED	888-3029-10799PB	FEMALE NPT NIPPLE, TBE, GALV, 1-1/4" x CLOSED	888-3029-10899PB	FEMALE NPT NIPPLE, TBE, GALV, 1-1/2" x CLOSED
10	VB100	BALL VALVE, FULL PORT, 1" NPT	VB125	BALL VALVE, FULL PORT, 1-1/4" NPT	VB150	BALL VALVE, FULL PORT, 1-1/2" NPT
11	888-1200-006PB	MOISTURE TRAP 1"	888-1200-007PB	MOISTURE TRAP 1-1/4"	888-1200-010PB	MOISTURE TRAP 1-1/2", BIG-GUN™
12	888-3031-31202PB	NIPPLE, HEX 1/4" MNPT x 1/4" MNPT				
13	VB025	BALL VALVE, FULL PORT, 1/4" NPT		ı		THD QUICK COUPLING, ALUMINUM,
14	SB-2-IR	THD QUICK COUPLING, IRON, 1-1/2"	SB-1S-IR	THD CPLG, STD NPS, IRON, 1-1/4"	SB-3X-AL	1-1/2", FULL PORT
	888-2149-106PB	APV, 1", W/ URETHANE SLEEVE	888-2149-107PB	APV, 1-1/4", W/ URETHANE SLEEVE	888-2149-108PB	APV, 1-1/2", W/ URETHANE SLEEVE
45*	888-2149-006PB	APV, 1", W/ TUNGSTEN CARBIDE	888-2149-007PB	APV, 1-1/4", W/ TUNGSTEN CARBIDE	888-2149-008PB	APV, 1-1/2", W/ TUNGSTEN CARBIDE
15*		SLEEVE APV II, 1" W/ SOLID TUNGSTEN CARBIDE		SLEEVE APV II, 1-1/4" W/ SOLID TUNGSTEN	-	SLEEVE APV II, 1-1/2" W/ SOLID TUNGSTEN
	888-2148-006PB	SLEEVE	888-2148-007PB	CARBIDE SLEEVE	888-2148-008PB	CARBIDE SLEEVE
16	888-4205-106PB	HOSE, INSERT SWIVEL, 1", INCLUDES GASKET	888-4205-107PB	HOSE, INSERT SWIVEL, 1-1/4", INCLUDES GASKET	888-4205-108PB	HOSE, INSERT SWIVEL, 1-1/2", INCLUDES GASKET
16	888-4205-10699PB	HOSE, SWIVEL GASKET, 1"	888-4205-10799PB	HOSE, SWIVEL GASKET, 1-1/4"	888-4205-10899PB	HOSE, SWIVEL GASKET, 1-1/2"
17	888-4235-006PB	HOSE, CLAMP, DOUBLE BOLT, 1"	888-4235-007PB	HOSE, CLAMP, DOUBLE BOLT, 1-1/4"	888-4235-008PB	HOSE, CLAMP, DOUBLE BOLT, 1-1/2"
18	112-0100	HOSE, AIR, RED, NOMINAL 1" ID x 1-1/2"	112-0114	HOSE, AIR, RED, NOMINAL 1-1/4" ID x	112-0112	HOSE, AIR, RED, NOMINAL 1-1/2" ID x 2-3/32" OD, WP 250 PSI
19		OD, WP 300 PSI NIPPLE, TBE, SCHEDULE 80, GALV, 1-1/4":		1-51/64" OD, WP 250 PSI		[2-3/32" OD, WP 250 PSI
20	888-3011-107PB	TEE, GALV, 1-1/4"	X 0			
21	888-3014-107PB	PIPE PLUG, GALV, 1-1/4"				
	888-4115-005PB	BLOWDOWN HOSE ASSY, 3/4" x 18", SURV				
22	888-4115-00503PB 888-4115-00510PB	BLOWDOWN HOSE ASSY, 3/4" x 3', SURVIV			_	
	888-4115-00510PB	BLOWDOWN HOSE ASSY, 3/4" x 10', SURV BLOWDOWN HOSE ASSY, 3/4" x 15', SURV				
23	888-2301-90290PB	STRAINER, BRZ 1/4" 90 MICRON	, , , , , , , , , , , , , , , , ,			
24	888-4101-002PB	HOSE, AIR, INSTA-GRIP, BLACK, NOMINAL	1/4" ID, 300 PSI			
25	888-4203-50000PB	SWIVEL 90°, 1/8"MNPT X 1/8"F				
26 27	888-4200-30200PB 888-4203-50202PB	HOSE, PUSH-ON INSERT 1/4" x 1/8" NPT SWIVEL 90°, 1/4"MNPT x 1/4"F				
28	888-4200-30202PB	HOSE, PUSH-ON INSERT 1/4" x 1/4" NPT				
29	888-4203-50002PB	SWIVEL 90°, 1/8" MNPT x 1/4" F				
30	888-4201-50202PB	STRAIGHT SWIVEL, 1/4"MNPT x 1/4"F				
31 32	888-3031-30202PB 888-3011-102PB	HEX NIPPLE 1/4" NPT x 1/4" W/BALL ST TEE, GALV, 1/4"				
	888-2229-000PB	VALVE, CONTROL, PNEUMATIC (NORMALI	LY CLOSED)			
33	888-2229-00099PB	VALVE, CONTROL, PNEUMATIC, REPAIR K				
34	888-2229-010PB	VALVE, CONTROL, PNEUMATIC (NORMALI				
35	888-2229-00099PB 888-2013-402PB	VALVE, CONTROL, PNEUMATIC, REPAIR K DUST ELIMINATOR, 1/4" MNPT	IT, HEAVY DUTY			
36	888-3006-102PB	ELBOW, STREET, 90°, GALV, 1/4"				
37	888-7033-002PB	BRACKET, CONTROL VALVE				
38	888-4224-30102PB	BRASS SOCKET, 1/4"				
39	888-4224-30002PB	PLUG, 1/4"	IANI CONTROL LIANES	E		
10**	888-2263-000PB 888-2263-001PB	HANDLE, CONTROL, PNEUMATIC (DEADM HANDLE, CONTROL, PNEUMATIC #2 (DEA				
٠٠	888-2263-001PB	HANDLE, CONTROL, PNEUMATIC #2 (DEA				
41	888-4100-50102PB	HOSE, TWINLINE ASSY 55' ACO W/ABRASI	IVE CUTOFF SWITCH			
		HOSE, TWINLINE ASSY 107 ACO WABRASIVE CUTOFF SWITCH				
46	888-4100-70102PB		SIVE CUTOFF SWITCH	VALVE, ABRASIVE CUTOFF (PNEU)		
42	888-2025-010PB	VALVE, ABRASIVE CUTOFF (PNEU)	SIVE COTOFF SWITCH			
42	888-2025-010PB 888-2025-10001PB		SIVE COTOFF SWITCH			
42 43 44	888-2025-010PB 888-2025-10001PB 888-3026-50200PB 888-2229-301PB	VALVE, ABRASIVE CUTOFF (PNEU) TOGGLE SWITCH GUARD BUSHING, PLATED 1/4" x 1/8"NPT VALVE, CONTROL, KNOB OPERATED 3W2	P			
42 43 44 45	888-2025-010PB 888-2025-10001PB 888-3026-50200PB 888-2229-301PB 888-2229-30199PB	VALVE, ABRASIVE CUTOFF (PNEU) TOGGLE SWITCH GUARD BUSHING, PLATED 1/4" x 1/8"NPT VALVE, CONTROL, KNOB OPERATED 3W2 VALVE, CONTROL, KNOB OPERATED 3W2	P P, REPAIR KIT, HEAVY	/ DUTY		
42 43 44 45 46	888-2025-010PB 888-2025-10001PB 888-3026-50200PB 888-2229-301PB 888-2229-30199PB 888-4100-301PB	VALVE, ABRASIVE CUTOFF (PNEU) TOGGLE SWITCH GUARD BUSHING, PLATED 1/4" x 1/8"NPT VALVE, CONTROL, KNOB OPERATED 3W2 VALVE, CONTROL, KNOB OPERATED 3W2 HOSE, TWINLINE CONTROL, ASSEMBLY, Y	P P, REPAIR KIT, HEAVY 'EL/YEL W/BLACK ST	/ DUTY		
42 43 44 45 46 47	888-2025-010PB 888-2025-10001PB 888-3026-50200PB 888-2229-301PB 888-2229-30199PB 888-4100-301PB 888-3028-10799PB	VALVE, ABRASIVE CUTOFF (PNEU) TOGGLE SWITCH GUARD BUSHING, PLATED 1/4" x 1/8"NPT VALVE, CONTROL, KNOB OPERATED 3W2 VALVE, CONTROL, KNOB OPERATED 3W2 HOSE, TWINLINE CONTROL, ASSEMBLY, Y NIPPLE, TBE, SCHEDULE 80, GALV, 1-1/4":	P P, REPAIR KIT, HEAVY 'ELYYEL WIBLACK ST x CLOSED	/ DUTY	I	INIPPLE TBE, SCHEDULER 80 GALV
42 43 44 45 46 47 48	888-2025-010PB 888-2025-10001PB 888-3026-50200PB 888-3026-50200PB 888-2229-301PB 888-2229-3019PB 888-4100-301PB 888-3028-10799PB	VALVE, ABRASIVE CUTOFF (PNEU) TOGGLE SWITCH GUARD BUSHING, PLATED 1/4" x 1/8"NPT VALVE, CONTROL, KNOB OPERATED 3W2 VALVE, CONTROL, KNOB OPERATED 3W2 HOSE, TWINLINE CONTROL, ASSEMBLY, Y NIPPLE, TBE, SCHEDULE 80, GALV, 1-1/4" NIPPLE, TBE, SCHEDULE 80, GALV, 1-1/4"	P P, REPAIR KIT, HEAVY 'ELYYEL WIBLACK ST x CLOSED	/ DUTY	888-3028-10714PB	NIPPLE, TBE, SCHEDULE 80, GALV, 1-1/4" x 4"
42 43 44 45 46 47 48	888-2025-010PB 888-2025-10001PB 888-3028-50200PB 888-2229-3019PB 888-2229-3019PB 888-4100-301PB 888-3028-10799PB 888-3028-10711PB 888-3000-102PB	VALVE, ABRASIVE CUTOFF (PNEU) TOGGLE SWITCH GUARD BUSHING, PLATED 1/4" x 1/8" NPT VALVE, CONTROL, KNOB OPERATED 3W2 VALVE, CONTROL, KNOB OPERATED 3W2 VALVE, CONTROL, KNOB OPERATED 3W2, HOSE, TWINLINE CONTROL, ASSEMBLY, NIPPLE, TBE, SCHEDULE 80, GALV, 1-1/4". RIPPLE, TBE, SCHEDULE 80, GALV, 1-1/4". ELBOW, GALV, 90", 1/4"	P P, REPAIR KIT, HEAVY 'ELYYEL WIBLACK ST x CLOSED	/ DUTY	888-3028-10714PB	
42 43 44 45 46 47 48 49 50	888-2025-010PB 8888-2025-10001PB 8888-3026-50200PB 8888-3229-301PB 888-2229-30199PB 888-4100-301PB 888-3028-10711PB 888-3000-102PB 888-3029-10209PB	VALVE, ABRASIVE CUTOFF (PNEU) TOGGLE SWITCH GUARD BUSHING, PLATED 1/4" x 1/8"NPT VALVE, CONTROL, KNOB OPERATED 3W2 VALVE, CONTROL, KNOB OPERATED 3W2 HOSE, TWINLINE CONTROL, ASSEMBLY, NIPPLE, TBE, SCHEDULE 80, GALV, 1-1/4" NIPPLE, TBE, SCHEDULE 80, GALV, 1-1/4" NIPPLE, TBE, SCHEDULE 80, GALV, 1-1/4" NIPPLE, TBE, GALV, 1/4" NIPPLE, TBE, GALV, 1/4" x 2"	P P, REPAIR KIT, HEAVY 'ELYYEL WIBLACK ST x CLOSED	/ DUTY	888-3028-10714PB	
42 43 44 45 46 47 48	888-2025-010PB 888-2025-10001PB 888-3026-50200PB 888-2229-301PB 888-2229-3019PB 888-4100-301PB 888-3028-10799PB 888-3000-102PB 888-3000-102PB 888-3029-10209PB 888-4203-50200PB	VALVE, ABRASIVE CUTOFF (PNEU) TOGGLE SWITCH GUARD BUSHING, PLATED 1/4" x 1/8" NPT VALVE, CONTROL, KNOB OPERATED 3W2 VALVE, CONTROL, KNOB OPERATED 3W2 VALVE, CONTROL, KNOB OPERATED 3W2, HOSE, TWINLINE CONTROL, ASSEMBLY, NIPPLE, TBE, SCHEDULE 80, GALV, 1-1/4". RIPPLE, TBE, SCHEDULE 80, GALV, 1-1/4". ELBOW, GALV, 90", 1/4"	P P, REPAIR KIT, HEAVY 'EL/YEL W.BLACK ST x CLOSED x 3"	/ DUTY		

^{*} See "Valve Parts Lists" Section for detailed parts list.

^{**} See "Control Handle Parts Lists" Section for detailed parts list.



SPR SERIES - Electric On Cord Abrasive Cut-Off





3.5/6.5 Cu Ft SPR Abrasive Blasters - Elec. On Cord Abr. Cut-Off - Parts List

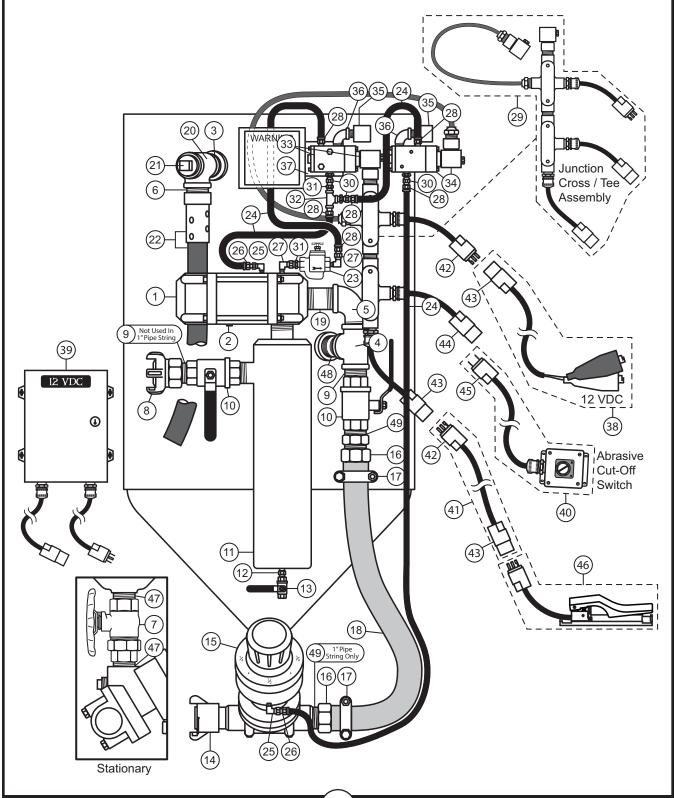
_	1'	1" PIPE STRING 1-1/4" PIPE STRING				1-1/2" BIG-GUN™ PIPE STRING		
1*	888-2223-000PB	VALVE, COMBINATION, 1-1/4"			888-2225-001PB	VALVE, COMBINATION II, 1-1/2",		
2	888-2225-000PB 888-2014-300PB	VALVE, COMBINATION II, 1-1/4" VENT, 1/8"				BIG-GUN™		
3	888-3029-10711PB	NIPPLE, TBE, GALV, 1-1/4" x 3"			888-3029-10714PB	NIPPLE, TBE, GALV, 1-1/4" x 4"		
4	888-3013-10706PB	TEE, GALV, 1-1/4" x 1" x 1-1/4"	888-3011-107PB	TEE, GALV, 1-1/4"	888-3038-10807PB	TEE REDUCING, GALV, 1-1/2" x 1-1/2		
			600-3011-107FB	TEE, GALV, 1-1/4		x 1-1/4"		
	888-3006-107PB	ELBOW, STREET, 90°, GALV, 1-1/4" 888-3006-1				ELBOW, STREET, 90°, GALV, 1-1/2"		
	888-3029-10799PB 888-2408-907PB	NIPPLE, TBE, GALV, 1-1/4" x CLOSED BALL VALVE, UNION END, 1-1/4", BIG-BOR	ETM W/HALEHANDI	Ē				
7		AIR HOSE COUPLING, 2 LUG, 1" MALE		AIR HOSE COUPLINGS, 4 LUG, 1-1/4"	I	AIR HOSE COUPLINGS, 4 LUG, 1-1/2		
	UM-100	NPT	UF-125	FEMALE NPT	UF-150	FEMALE NPT		
	888-3029-10699PB	NIPPLE, TBE, GALV, 1" x CLOSED	888-3029-10799PB	NIPPLE, TBE, GALV, 1-1/4" x CLOSED	888-3029-10899PB	NIPPLE, TBE, GALV, 1-1/2" x CLOSED		
	VB100	BALL VALVE, FULL PORT, 1" NPT	VB125	BALL VALVE, FULL PORT, 1-1/4" NPT	VB150	BALL VALVE, FULL PORT, 1-1/2" NPT		
2	888-1200-006PB 888-3031-31202PB	MOISTURE TRAP 1" NIPPLE, HEX 1/4" MNPT x 1/4" MNPT	888-1200-007PB	MOISTURE TRAP 1-1/4"	888-1200-010PB	MOISTURE TRAP 1-1/2", BIG-GUN™		
3	VB025	BALL VALVE, FULL PORT, 1/4" NPT						
╗		i	0D 40 ID	TUD ODLO OTO NDO IDON 4.44	00.07.41	THD QUICK COUPLING, ALUMINUM,		
1	SB-2-IR	THD QUICK COUPLING, IRON, 1-1/2"	SB-1S-IR	THD CPLG, STD NPS, IRON, 1-1/4"	SB-3X-AL	1-1/2", FULL PORT		
ı	888-2149-106PB	APV, 1", W/ URETHANE SLEEVE	888-2149-107PB	APV, 1-1/4", W/ URETHANE SLEEVE	888-2149-108PB	APV, 1-1/2", W/ URETHANE SLEEVE		
*	888-2149-006PB	APV, 1", W/ TUNGSTEN CARBIDE SLEEVE	888-2149-007PB	APV, 1-1/4", W/ TUNGSTEN CARBIDE SLEEVE	888-2149-008PB	APV, 1-1/2", W/ TUNGSTEN CARBIDE SLEEVE		
ı		APV II, 1" W/ SOLID TUNGSTEN CARBIDE		APV II, 1-1/4" W/ SOLID TUNGSTEN		APV II, 1-1/2" W/ SOLID TUNGSTEN		
	888-2148-006PB	SLEEVE SLEEVE	888-2148-007PB	CARBIDE SLEEVE	888-2148-008PB	CARBIDE SLEEVE		
1	888-4205-106PB	HOSE, INSERT SWIVEL, 1", INCLUDES	888-4205-107PB	HOSE, INSERT SWIVEL, 1-1/4",	888-4205-108PB	HOSE, INSERT SWIVEL, 1-1/2",		
١		GASKET		INCLUDES GASKET HOSE, SWIVEL GASKET, 1-1/4"		INCLUDES GASKET		
ı	888-4205-10699PB 888-4235-006PB	HOSE, SWIVEL GASKET, 1" HOSE, CLAMP, DOUBLE BOLT, 1"	888-4205-10799PB 888-4235-007PB	HOSE, CLAMP, DOUBLE BOLT, 1-1/4"	888-4205-10899PB 888-4235-008PB	HOSE, SWIVEL GASKET, 1-1/2" HOSE, CLAMP, DOUBLE BOLT, 1-1/2		
٦		HOSE, AIR, RED, NOMINAL 1" ID x 1-1/2"		HOSE, AIR, RED, NOMINAL 1-1/4" ID x	i	HOSE, AIR, RED, NOMINAL 1-1/2" ID		
1	112-0100	OD, WP 300 PSI	112-0114	1-51/64" OD, WP 250 PSI	112-0112	2-3/32" OD, WP 250 PSI		
9	888-3028-10711PB	NIPPLE, TBE, SCHEDULE 80, GALV, 1-1/4"	x 3"					
	888-3011-107PB	TEE, GALV, 1-1/4"						
Ц	888-3014-107PB	PIPE PLUG, GALV, 1-1/4"						
1	888-4115-005PB	BLOWDOWN HOSE ASSY, 3/4" x 18", SURV						
2	888-4115-00503PB 888-4115-00510PB	BLOWDOWN HOSE ASSY, 3/4" x 3', SURVI BLOWDOWN HOSE ASSY, 3/4" x 10', SURV						
1	888-4115-00510PB	BLOWDOWN HOSE ASSY, 3/4 x 10, SURV						
3	888-2301-90290PB	STRAINER, BRZ 1/4" 90 MICRON	TVOIC , 4 FEI, WF IS	0131				
1	888-4101-002PB	S TRAINER, BIX 14 90 MICROIN HOSE, AIR, INSTA-GRIP, BLACK, NOMINAL 1/4* ID, 300 PSI						
5	888-4203-50000PB	SWIVEL 90°, 1/8"MNPT X 1/8"F						
3	888-4200-30200PB	HOSE, PUSH-ON INSERT 1/4" x 1/8" NPT						
7	888-4203-50202PB	SWIVEL 90°, 1/4"MNPT x 1/4"F						
В	888-4200-30202PB	HOSE, PUSH-ON INSERT 1/4" x 1/4" NPT						
9	888-7112-00002PB			DC, ACO ON CORD W/ TWIST-LOCK CONN				
5	888-7112-00002PB-01 888-4201-50202PB	STRAIGHT SWIVEL, 1/4"MNPT x 1/4"F	BULK BLASTERS, 12V	DC, ACO ON CORD W/ SEALED WATERPRO	OOF CONNECTORS, (I) OUILEI		
	888-3031-30202PB	HEX NIPPLE 1/4" NPT x 1/4" W/BALL ST						
2	888-3011-102PB	TEE, GALV, 1/4"						
П	888-2229-100PB	VALVE, CONTROL, ELECTRIC, 12VDC (NC	RMALLY CLOSED)					
3	888-2229-10099PB	VALVE, CONTROL, REPAIR KIT, ELECTRIC						
	888-2229-600PB							
		VALVE, CONTROL, ELECTRIC, 12VDC (NC	RMALLY OPEN)					
ᆚ	888-2229-10099PB	VALVE, CONTROL, REPAIR KIT, ELECTRIC						
5	888-2013-402PB	VALVE, CONTROL, REPAIR KIT, ELECTRIC DUST ELIMINATOR, 1/4" MNPT						
5 S	888-2013-402PB 888-3006-102PB	VALVE, CONTROL, REPAIR KIT, ELECTRIC DUST ELIMINATOR, 1/4" MNPT ELBOW, STREET, 90°, GALV, 1/4"						
5	888-2013-402PB 888-3006-102PB 888-7033-002PB	VALVE, CONTROL, REPAIR KIT, ELECTRIC DUST ELIMINATOR, 1/4" MNPT ELBOW, STREET, 90°, GALV, 1/4" BRACKET, CONTROL VALVE	, HEAVY DUTY	is copp				
,	888-2013-402PB 888-3006-102PB 888-7033-002PB 888-7072-012PB	VALVE, CONTROL, REPAIR KIT, ELECTRIC DUST ELIMINATOR, 1/4" MNPT ELBOW, STREET, 90°, GALV, 1/4" BRACKET, CONTROL VALVE POWER CORD, 25' 12VDC, 3-LUG, X-TREI	C, HEAVY DUTY ME DUTY™ URETHAN		ANF CORD			
4 5 6 7	888-2013-402PB 888-3006-102PB 888-7033-002PB 888-7072-012PB 888-7072-01201PB	VALVE, CONTROL, REPAIR KIT, ELECTRIC DUST ELIMINATOR, 1/4" MNPT ELBOW, STREET, 90°, GALV, 1/4" BRACKET, CONTROL VALVE POWER CORD, 25 12VDC, 3-LUG, X-TREI POWER CORD W/SEALED WATERPROOF	E, HEAVY DUTY ME DUTY™ URETHAN CONNECTOR, 25' 12'	VDC, 3 PRONG, X-TREME DUTY™ URETHA		UTY™ URETHANE CORD		
5 7 3	888-2013-402PB 888-3006-102PB 888-7033-002PB 888-7072-012PB 888-7072-01201PB PB-SMP3WP	VALVE, CONTROL, REPAIR KIT, ELECTRIC DUST ELIMINATOR, 1/4" MNPT ELBOW, STREET, 90°, GAU, 1/4" BRACKET, CONTROL VALVE POWER CORD, 25° 12VDC, 3-LUG, X-TREI POWER CORD WISEALED WATERPROOF POWER SUPPLY 120AC INPUT/12VDC @	ME DUTY™ URETHAN CONNECTOR, 25' 12' 2.5 AMP OUTPUT, 4 C	VDC, 3 PRONG, X-TREME DUTY™ URETHA ONTROL VALVE MAX LOAD, 3 PRONG CON	NECTOR, X-TREME D			
3	888-2013-402PB 888-3006-102PB 888-7033-002PB 888-7072-012PB 888-7072-01201PB	VALVE, CONTROL, REPAIR KIT, ELECTRIC DUST ELIMINATOR, 1/4" MNPT ELBOW, STREET, 90°, GALV, 1/4" BRACKET, CONTROL VALVE POWER CORD, 25° 12VDC, 3-LUG, X-TREI POWER CORD WISSALED WATERPROOF POWER SUPPLY 120AC INPUT/12VDC @ CORD WITWIST-LOCK CONNECTORS & A	ME DUTY™ URETHAN CONNECTOR, 25° 12° 2.5 AMP OUTPUT, 4 C BRASIVE CUTOFF SV	VDC, 3 PRONG, X-TREME DUTY™ URETHA	NECTOR, X-TREME D K-TREME DUTY™ URE	THANE CONTROL CORD		
	888-2013-402PB 888-3006-102PB 888-7033-002PB 888-7072-012PB 888-7072-01201PB PB-SMP3WP 888-7075-055PB	VALVE, CONTROL, REPAIR KIT, ELECTRIC DUST ELIMINATOR, 1/4" MNPT ELBOW, STREET, 90°, GALV, 1/4" BRACKET, CONTROL VALVE POWER CORD, 25' 12VDC, 3-LUG, X-TREI POWER CORD WISEALED WATTERPROOF POWER SUPPLY 120AC INPUTIVANC CORD WITWIST-LOCK CONNECTORS & A CORD WITWIST-LOCK CONNECTORS & A	ME DUTY™ URETHAN CONNECTOR, 25' 12' 2.5 AMP OUTPUT, 4 C BRASIVE CUTOFF SV BRASIVE CUTOFF SV	VDC, 3 PRONG, X-TREME DUTY™ URETHÆ ONTROL VALVE MAX LOAD, 3 PRONG CON VITCH ASSEMBLY, 55', 3-PRONG, 3-WIRE, >	NECTOR, X-TREME D X-TREME DUTY™ URE X-TREME DUTY™ UR	THANE CONTROL CORD ETHANE CONTROL CORD		
	888-2013-402PB 888-3006-102PB 888-7032-002PB 888-7072-012PB 888-7072-01201PB PB-SMP3WP 888-7075-055PB 888-7075-110PB 888-7075-05501PB	VALVE, CONTROL, REPAIR KIT, ELECTRIC DUST ELIMINATOR, 1/4" MNPT ELBOW, STREET, 90°, GALV, 1/4" BRACKET, CONTROL VALVE POWER CORD, 25° 12VDC, 3-LUG, X-TREI POWER CORD WISEALED WATERPROOF POWER SUPPLY 120AC INPUT/12VDC @ CORD WITWIST-LOCK CONNECTORS & A CORD WISEALED WATERPROOF CONNE CORD WISEALED WATERPROOF CONNE CORD WISEALED WATERPROOF CONNE	ME DUTY™ URETHAN CONNECTOR, 25 '12' 2.5 AMP OUTPUT, 4 C BRASIVE CUTOFF SV BRASIVE CUTOFF SV CTORS & ABRASIVE (VDC, 3 PRONG, X-TREME DUTY™ URETHA ONTROL VALVE MAX LOAD, 3 PRONG CON WITCH ASSEMBLY, 55°, 3-PRONG, 3-WIRE, X WITCH ASSEMBLY, 110°, 3-PRONG, 3-WIRE, CUTOFF SWITCH ASSEMBLY, 55°, 3 PRONG	NECTOR, X-TREME D X-TREME DUTY™ URE X-TREME DUTY™ UR 5, 3 WIRE, X-TREME DI	THANE CONTROL CORD ETHANE CONTROL CORD JTY™ URETHANE CONTROL CORD		
	888-2013-402PB 888-3006-102PB 888-7033-002PB 888-7072-012PB 888-7072-01201PB PB-SMP3WP 888-7075-055PB 888-7075-05501PB 888-7075-05501PB 888-7075-05501PB 888-7075-05501PB	VALVE, CONTROL, REPAIR KIT, ELECTRIC DUST ELIMINATOR, 1/4" MNPT ELBOW, STREET, 90°, GALV, 1/4" BRACKET, CONTROL VALVE POWER CORD, 25' 12VDC, 3-LUG, X-TREI POWER CORD WISEALED WATERPROOF POWER SUPPLY 120AC INPUT/12VDC @ CORD WITWIST-LOCK CONNECTORS & A CORD WITWIST-LOCK CONNECTORS & A CORD WISEALED WATERPROOF CONNE CORD WISEALED WATERPROOF CONNE ABRA CUTOFF SWITCH (ELEC)	ME DUTY™ URETHAN CONNECTOR, 25 '12' 2.5 AMP OUTPUT, 4 C BRASIVE CUTOFF SV BRASIVE CUTOFF SV CTORS & ABRASIVE (VDC, 3 PRONG, X-TREME DUTY™ URETHA ONTROL VALVE MAX LOAD, 3 PRONG CON WITCH ASSEMBLY, 55°, 3-PRONG, 3-WIRE, X WITCH ASSEMBLY, 110°, 3-PRONG, 3-WIRE, CUTOFF SWITCH ASSEMBLY, 55°, 3 PRONG	NECTOR, X-TREME D X-TREME DUTY™ URE X-TREME DUTY™ UR 5, 3 WIRE, X-TREME DI	THANE CONTROL CORD ETHANE CONTROL CORD JTY™ URETHANE CONTROL CORD		
	888-2013-402PB 888-3006-102PB 888-7073-002PB 888-7072-012PB 888-7072-0120PB PB-SMP3WP 888-7075-055PB 888-7075-0550PB 888-7075-100PB 888-7075-1000PB	VALVE, CONTROL, REPAIR KIT, ELECTRIC DUST ELIMINATOR, 1/4" MNPT ELBOW, STREET, 90°, GALV, 1/4" BRACKET, CONTROL VALVE POWER CORD, 25' 12VDC, 3-LUG, X-TRE! POWER CORD WISEALED WATERPROOF POWER SUPPLY 120AC INPUT/12VDC @ CORD WITWIST-LOCK CONNECTORS & A CORD WITWIST-LOCK CONNECTORS & A CORD WISEALED WATERPROOF CONNE CORD WISEALED WATERPROOF CONNE CORD WISEALED WATERPROOF CONNE ABRA CUTOFF SWITCH (ELEC) TOGGLE SWITCH GUARD	ME DUTY™ URETHAN CONNECTOR, 25 12 5.5 AMP OUTPUT, 4 C BRASIVE CUTOFF SV BRASIVE CUTOFF SV CTORS & ABRASIVE C CTORS & ABRASIVE (VDC, 3 PRONG, X-TREME DUTY™ URETHA ONTROL VALVE MAX LOAD, 3 PRONG CON WITCH ASSEMBLY, 55°, 3-PRONG, 3-WIRE, X WITCH ASSEMBLY, 110°, 3-PRONG, 3-WIRE, CUTOFF SWITCH ASSEMBLY, 55°, 3 PRONG	NECTOR, X-TREME D X-TREME DUTY™ URE X-TREME DUTY™ UR 5, 3 WIRE, X-TREME DI	THANE CONTROL CORD ETHANE CONTROL CORD JTY™ URETHANE CONTROL CORD		
	888-2013-402PB 888-3006-102PB 888-7073-002PB 888-7072-012PB 888-7072-0120PB PB-SMP3WP 888-7075-055PB 888-7075-1100PB 888-7075-11001PB 888-2025-10002PB 888-2025-10002PB	VALVE, CONTROL, REPAIR KIT, ELECTRIC DUST ELIMINATOR, 1/4" MNPT ELBOW, STREET, 90°, GALV, 1/4" BRACKET, CONTROL VALVE POWER CORD, 25° 12VDC, 3-LUG, X-TREI POWER CORD WISEALED WATERPROOF POWER SUPPLY 120AC INPUT/12VDC @ CORD WITWIST-LOCK CONNECTORS & A CORD WITWIST-LOCK CONNECTORS & A CORD WITWIST-LOCK CONNECTORS & CORD WISEALED WATERPROOF CONNE CORD WISEALED WATERPROOF CONNE CORD WISEALED WATERPROOF CONNE TOGGLE SWITCH (ELEC) TOGGLE SWITCH GUARD ELECTRIC CONNECTOR, FEMALE, TWIST	E, HEAVY DUTY ME DUTY™ URETHAN CONNECTOR, 25' 12' 2.5 AMP OUTPUT, 4 C BRASIVE CUTOFF SV BRASIVE CUTOFF SV CTORS & ABRASIVE C CTORS & ABRASIVE C CTORS & ABRASIVE C	VDC, 3 PRONG, X-TREME DUTY™ URETH/ DNTROL VALVE MAX LOAD, 3 PRONG CON WITCH ASSEMBLY, 55°, 3-PRONG, 3-WIRE, 3- WITCH ASSEMBLY, 110°, 3-PRONG, 3-WIRE, 5- CUTOFF SWITCH ASSEMBLY, 51°, 3 PRONG CUTOFF SWITCH ASSEMBLY, 110°, 3 PRONG	NECTOR, X-TREME D K-TREME DUTY™ URE X-TREME DUTY™ URE 5, 3 WIRE, X-TREME DI G, 3 WIRE, X-TREME D	THANE CONTROL CORD ETHANE CONTROL CORD JTY™ URETHANE CONTROL CORD		
	888-2013-402PB 888-3006-102PB 888-7072-012PB 888-7072-012PB 888-7072-01201PB PB-SMP3WP 888-7075-055PB 888-7075-0101PB 888-7075-0501PB 888-709-3001PB	VALVE, CONTROL, REPAIR KIT, ELECTRIC DUST ELIMINATOR, 1/4" MNPT ELBOW, STREET, 90°, GALV, 1/4" BRACKET, CONTROL VALVE POWER CORD, 25° 12VDC, 3-LUG, X-TREI POWER CORD WISEALED WATERPROOF POWER SUPPLY 120AC INPUT/12VDC @ CORD WITWIST-LOCK CONNECTORS & A CORD WITWIST-LOCK CONNECTORS & A CORD WISEALED WATERPROOF CONNE CORD WISEALED WATERPROOF CONNE ABRA CUTOFF SWITCH (ELEC) TOGGLE SWITCH GUARD ELECTRIC CONNECTOR, FEMALE, TWISI ELECTRIC CONNECTOR, SEALED WATER	HEAVY DUTY ME DUTY™ URETHAN CONNECTOR, 25' 12' 2.5 AMP OUTPUT, 4 C BRASIVE CUTOFF SV BRASIVE CUTOFF SV BRASIVE CUTOFF SV CTORS & ABRASIVE C CTORS & ABRASIVE C CTORS & ABRASIVE C CTORS & ABRASIVE C	VDC, 3 PRONG, X-TREME DUTY™ URETH/ DNTROL VALVE MAX LOAD, 3 PRONG CON WITCH ASSEMBLY, 55°, 3-PRONG, 3-WIRE, 3- WITCH ASSEMBLY, 110°, 3-PRONG, 3-WIRE, 5- CUTOFF SWITCH ASSEMBLY, 51°, 3 PRONG CUTOFF SWITCH ASSEMBLY, 110°, 3 PRONG	NECTOR, X-TREME D K-TREME DUTY™ URE X-TREME DUTY™ URE 5, 3 WIRE, X-TREME DI G, 3 WIRE, X-TREME D	THANE CONTROL CORD ETHANE CONTROL CORD JTY™ URETHANE CONTROL CORD		
5 6 7	888-2013-402PB 888-3006-102PB 888-7033-002PB 888-7072-012PB 888-7072-012PB 888-7075-055PB 888-7075-055PB 888-7075-05501PB 888-7075-0501PB 888-7075-0501PB 888-7075-0501PB 888-7075-01001PB 888-2025-10001PB 888-7109-300PB 888-7109-300PB	VALVE, CONTROL, REPAIR KIT, ELECTRIC DUST ELIMINATOR, 1/4" MNPT ELBOW, STREET, 90°, GALV, 1/4" BRACKET, CONTROL VALVE POWER CORD, 25' 12VDC, 3-LUG, X-TREI POWER CORD WISEALED WATERPROOF POWER SUPPLY 120AC INPUT/12VDC @ CORD WITWIST-LOCK CONNECTORS & A CORD WITWIST-LOCK CONNECTORS & A CORD WISEALED WATERPROOF CONNE CORD WISEALED WATERPROOF CONNE ABRA CUTOFF SWITCH (ELEC) TOGGLE SWITCH GUARD ELECTRIC CONNECTOR, SEALED WATEE ELECTRIC CONNECTOR, SEALED WATEE ELECTRIC CONNECTOR, SEALED WATEE	ME DUTY™ URETHAN CONNECTOR, 25 12 2.5 AMP OUTPUT, 4 C BRASIVE CUTOFF SV BRASIVE CUTOFF SV BRASIVE CUTOFF SV CTORS & ABRASIVE C C C C C C C C C C C C C C C C C C C	VDC, 3 PRONG, X-TREME DUTY™ URETH/ ONTROL VALVE MAX LOAD, 3 PRONG COM WITCH ASSEMBLY, 55', 3-PRONG, 3-WIRE,) WITCH ASSEMBLY, 110', 3-PRONG, 3-WIRE,) UTCH ASSEMBLY, 110', 3-PRONG, 3-WIRE, CUTOFF SWITCH ASSEMBLY, 110', 3 PRONG RONG (APPROPRIATE FOR USE WITH STI	INECTOR, X-TREME D K-TREME DUTY™ URE X-TREME DUTY™ URE S, 3 WIRE, X-TREME DI G, 3 WIRE, X-TREME DI G, 3 WIRE, X-TREME DI EEL ABRASIVES)	THANE CONTROL CORD ETHANE CONTROL CORD JTY™ URETHANE CONTROL CORD		
5 6 7 9	888-2013-402PB 888-3006-102PB 888-703-002PB 888-7072-012PB 888-7072-0120PB PB-SMP3WP 888-7075-055PB 888-7075-1100PB 888-7075-1001PB 888-2025-10002PB 888-7109-300PB 888-7109-300PB 888-7109-301PB	VALVE, CONTROL, REPAIR KIT, ELECTRIC DUST ELIMINATOR, 1/4" MNPT ELBOW, STREET, 90°, GALV, 1/4" BRACKET, CONTROL VALVE POWER CORD, 25° 12VDC, 3-LUG, X-TREI POWER CORD WSEALED WATERPROOF POWER SUPPLY 120AC INPUT/12VDC @ CORD WITWIST-LOCK CONNECTORS & A CORD WITWIST-LOCK CONNECTORS & A CORD WISEALED WATERPROOF CONNE CORD WISEALED WATERPROOF CONNE ABRA CUTOFF SWITCH (ELEC) TOGGLE SWITCH GLEC) TOGGLE SWITCH GLEC ELECTRIC CONNECTOR, SEALED WATER ELECTRIC CONNECTOR, SEALED WATER ELECTRIC CONNECTOR, MALE, TWIST-L ELECTRIC CONNECTOR, SEALED WATER	ME DUTY™ URETHAN CONNECTOR, 26' 12' 2.5 AMP OUTPUT, 4 C BRASIVE CUTOFF SV CTORS & ABRASIVE C CTORS & ABRASIVE C CTORS & ABRASIVE C CTORS & ABRASIVE C CCOK, 3 PRONG PROOF, FEMALE, 3 F CCK, 3 PRONG PROOF, MALE, 3 PROME	VDC, 3 PRONG, X-TREME DUTY™ URETHA DNTROL VALVE MAX LOAD, 3 PRONG CON WITCH ASSEMBLY, 55°, 3-PRONG, 3-WIRE, 3- WITCH ASSEMBLY, 110°, 3-PRONG, 3-WIRE, 5- CUTOFF SWITCH ASSEMBLY, 55°, 3 PRONG CUTOFF SWITCH ASSEMBLY, 110°, 3 PRONG CUTOFF SWITCH ASSEMBLY, 110°, 3 PRONG CUTOFF SWITCH ASSEMBLY, 110°, 3 PRONG CRONG (APPROPRIATE FOR USE WITH STIE CONG (APPROPRIATE FOR USE WITH STIEL CONG (APPROPRIATE FOR USE WITH STEEL	INECTOR, X-TREME D K-TREME DUTY™ URE X-TREME DUTY™ URE S, 3 WIRE, X-TREME DI G, 3 WIRE, X-TREME DI G, 3 WIRE, X-TREME DI EEL ABRASIVES)	THANE CONTROL CORD ETHANE CONTROL CORD JTY™ URETHANE CONTROL CORD		
5 6 7 8 9	888-2013-402PB 888-3006-102PB 888-7072-012PB 888-7072-012PB 888-7072-01201PB 888-7075-055PB 888-7075-055PB 888-7075-055PB 888-7075-0550PB 888-7075-0550PB 888-7075-0500PB 888-7093-01001PB 888-2025-10001PB 888-7109-300PB 888-7109-300PB 888-7109-301PB 888-7109-301PB 888-7109-301PB	VALVE, CONTROL, REPAIR KIT, ELECTRIC DUST ELIMINATOR, 1/4" MNPT ELBOW, STREET, 90°, GALV, 1/4" BRACKET, CONTROL VALVE POWER CORD, 25° 12VDC, 3-LUG, X-TREI POWER CORD WISEALED WATERPROOF POWER SUPPLY 120AC INPUT/12VDC @ CORD WITWIST-LOCK CONNECTORS & A CORD WISEALED WATERPROOF CONNE CORD WISEALED WATERPROOF CONNE CORD WISEALED WATERPROOF CONNE CORD WISEALED WATERPROOF CONNE ABRA CUTOFF SWITCH (ELEC) TOGGLE SWITCH GUARD ELECTRIC CONNECTOR, FEMALE, TWIST ELECTRIC CONNECTOR, SEALED WATER ELECTRIC CONNECTOR, SEALED WATER HANDLE, CONTROL, ELECTRIC WTWIST-	E, HEAVY DUTY ME DUTY™ URETHAN CONNECTOR, 25 12 2.5 AMP OUTPUT, 4 C BRASIVE CUTOFF SV BRASIVE CUTOFF SV BRASIVE CUTOFF SV BRASIVE COTORS & ABRASIVE C CTORS & ABRASIVE C CTORS & ABRASIVE C CTORS & ABRASIVE C COCK, 3 PRONG PROOF, FEMALE, 3 F CK, 3 PRONG PROOF, MALE, 3 PR LOCK PLUG (NOT FO LOCK PLUG (NOT FO	VDC, 3 PRONG, X-TREME DUTY™ URETH/ DNTROL VALVE MAX LOAD, 3 PRONG CON WITCH ASSEMBLY, 55°, 3-PRONG, 3-WIRE, 3- WITCH ASSEMBLY, 110°, 3-PRONG, 3-WIRE, 3- WITCH ASSEMBLY, 110°, 3-PRONG, 3-WIRE, CUTOFF SWITCH ASSEMBLY, 110°, 3 PRONG CUTOFF SWITCH ASSEMBLY, 110°, 3 PRONG CUTOFF SWITCH ASSEMBLY, 110°, 3 PRONG WITCH ASSEMBLY, 110°, 3 PRONG	INECTOR, X-TREME DE **TREME DUTY™ URE **3, 3 WIRE, X-TREME DE **6, 3 WIRE, X-TREME DE **6, 3 WIRE, X-TREME DE **EELABRASIVES) LABRASIVES)	THANE CONTROL CORD ETHANE CONTROL CORD JUTY™ URETHANE CONTROL CORD JUTY™ URETHANE CONTROL CORD		
5 7 3 1 2	888-2013-402PB 888-3006-102PB 888-7033-002PB 888-7072-012PB 888-7072-012PB PB-SMP3WP 888-7075-055PB 888-7075-055PB 888-7075-05501PB 888-7075-01001PB 888-2025-10001PB 888-7109-30002PB 888-7109-30102PB 888-7109-30102PB 888-7109-30102PB 888-2263-40001PB 888-2263-40001PB	VALVE, CONTROL, REPAIR KIT, ELECTRIC DUST ELIMINATOR, 1/4" MNPT ELBOW, STREET, 90°, GALV, 1/4" BRACKET, CONTROL VALVE POWER CORD, 25° 12VDC, 3-LUG, X-TREI POWER CORD WISEALED WATERPROOF POWER SUPPLY 120AC INPUT/12VDC @ CORD WITWIST-LOCK CONNECTORS & A CORD WITWIST-LOCK CONNECTORS & A CORD WISEALED WATERPROOF CONNE CORD WISEALED WATERPROOF CONNE ABRA CUTOFF SWITCH (ELEC) TOGGLE SWITCH GUARD ELECTRIC CONNECTOR, FEMALE, TWIST ELECTRIC CONNECTOR, SEALED WATER ELECTRIC CONNECTOR, SEALED WATER ELECTRIC CONNECTOR, SEALED WATER HANDLE, CONTROL, ELECTRIC #2 WITWIST- HANDLE, CONTROL, ELECTRIC #2 WITWIST- HANDLE, CONTROL, ELECTRIC #2 WITWIST-	E, HEAVY DUTY ME DUTY™ URETHAN CONNECTOR, 25 12 2 5 AMP OUTPUT, 4 C BRASIVE CUTOFF SV BRASIVE CUTOFF SV CTORS & ABRASIVE (CT	VDC, 3 PRONG, X-TREME DUTY™ URETH/ ONTROL VALVE MAX LOAD, 3 PRONG COM VITCH ASSEMBLY, 51', 3-PRONG, 3-WIRE, J WITCH ASSEMBLY, 110', 3-PRONG, 3-WIRE, UTOFF SWITCH ASSEMBLY, 55', 3 PRONG CUTOFF SWITCH ASSEMBLY, 110', 3 PRONG CUTOFF SWITCH ASSEMBLY, 110', 3 PRONG UTOFF SWITCH ASSEMBLY, 110', 3 PRONG WITCH A	INECTOR, X-TREME DE K-TREME DUTY™ URE S, 3 WIRE, X-TREME DE G, 3 WIRE, X-TREME DE EELABRASIVES) L ABRASIVES) IDARD INCLUDED NO	THANE CONTROL CORD ETHANE CONTROL CORD JUTY™ URETHANE CONTROL CORD JUTY™ URETHANE CONTROL CORD		
3	888-2013-402PB 888-3006-102PB 888-7033-002PB 888-7072-012PB 888-7072-012PB PB-SMP3WP 888-7075-055PB 888-7075-055PB 888-7075-05501PB 888-7075-01001PB 888-2025-10001PB 888-7109-30002PB 888-7109-30102PB 888-7109-30102PB 888-7109-30102PB 888-2263-40001PB 888-2263-40001PB	VALVE, CONTROL, REPAIR KIT, ELECTRIC DUST ELIMINATOR, 1/4" MNPT ELBOW, STREET, 90°, GALV, 1/4" BRACKET, CONTROL VALVE POWER CORD, 25° 12VDC, 3-LUG, X-TREI POWER CORD WSEALED WATERPROOF POWER SUPPLY 120AC INPUT/12VDC @ CORD WITWIST-LOCK CONNECTORS & A CORD WITWIST-LOCK CONNECTORS & A CORD WISEALED WATERPROOF CONNE CORD WISEALED WATERPROOF CONNE CORD WSEALED WATERPROOF CONNE ABRA CUTOFF SWITCH (ELEC) TOGGLE SWITCH GUARD ELECTRIC CONNECTOR, SEALED WATER ELECTRIC CONNECTOR, MALE, TWIST-L ELECTRIC CONNECTOR, SEALED WATER HANDLE, CONTROL, ELECTRIC #2 W/TWIST-	ME DUTY™ URETHAN CONNECTOR, 26' 12' 2.5 AMP OUTPUT, 4 C BRASIVE CUTOFF SV CTORS & ABRASIVE C CTORS & C C CTORS & C C CTORS & C C C C C C C C C C C C C C C C C C C	VDC, 3 PRONG, X-TREME DUTY™ URETH/ ONTROL VALVE MAX LOAD, 3 PRONG COM VITCH ASSEMBLY, 51', 3-PRONG, 3-WIRE, J WITCH ASSEMBLY, 110', 3-PRONG, 3-WIRE, UTOFF SWITCH ASSEMBLY, 55', 3 PRONG CUTOFF SWITCH ASSEMBLY, 110', 3 PRONG CUTOFF SWITCH ASSEMBLY, 110', 3 PRONG UTOFF SWITCH ASSEMBLY, 110', 3 PRONG WITCH A	INECTOR, X-TREME DE **TREME DUTY**** URE **S, 3 WIRE, X-TREME DI **G, 3 WIRE, X-TREME DI **G, 3 WIRE, X-TREME DI **EELABRASIVES) **LABRASIVES) **IDARD INCLUDED NO **EELABRASIVES)	THANE CONTROL CORD ETHANE CONTROL CORD JTY™ URETHANE CONTROL CORD JUTY™ URETHANE CONTROL CORD JUTY™ URETHANE CONTROL CORD		
3	888-2013-402PB 888-3006-102PB 888-7033-002PB 888-7072-012PB 888-7072-012PB 888-7075-055PB 888-7075-055PB 888-7075-05501PB 888-7075-11001PB 888-705-10001PB 888-2025-10002PB 888-7109-300PB 888-7109-300PB 888-7109-30102PB 888-7109-30102PB 888-7109-30102PB 888-7109-30102PB	VALVE, CONTROL, REPAIR KIT, ELECTRIC DUST ELIMINATOR, 1/4" MNPT ELBOW, STREET, 90°, GALV, 1/4" BRACKET, CONTROL VALVE POWER CORD, 25° 12VDC, 3-LUG, X-TREI POWER CORD WSEALED WATERPROOF POWER SUPPLY 120AC INPUT/12VDC @ CORD WITWIST-LOCK CONNECTORS & A CORD WITWIST-LOCK CONNECTORS & A CORD WISEALED WATERPROOF CONNE CORD WISEALED WATERPROOF CONNE CORD WSEALED WATERPROOF CONNE ABRA CUTOFF SWITCH (ELEC) TOGGLE SWITCH GUARD ELECTRIC CONNECTOR, SEALED WATER ELECTRIC CONNECTOR, MALE, TWIST-L ELECTRIC CONNECTOR, SEALED WATER HANDLE, CONTROL, ELECTRIC #2 W/TWIST-	ME DUTY™ URETHAN CONNECTOR, 25 12 2.5 AMP OUTPUT, 4 C BRASIVE CUTOFF SV BRASIVE CUTOFF SV BRASIVE CUTOFF SV CTORS & ABRASIVE C C C C C C C C C C C C C C C C C C C	VDC, 3 PRONG, X-TREME DUTY™ URETH/ ONTROL VALVE MAX LOAD, 3 PRONG CON WITCH ASSEMBLY, 55°, 3-PRONG, 3-WIRE, 3 WITCH ASSEMBLY, 110°, 3-PRONG, 3-WIRE, CUTOFF SWITCH ASSEMBLY, 55°, 3 PRONG CUTOFF SWITCH ASSEMBLY, 110°, 3 PRONG CRONG (APPROPRIATE FOR USE WITH STIE ONG (APPROPRIATE FOR USE WITH STIEL ONG (APPROPRIATE FOR USE WITH STIEL ONG (APPROPRIATE FOR USE WITH STEEL ONG SWITH STEEL ABRASIVES) (STAN RELIEF (APPROPRIATE FOR USE WITH ST	INECTOR, X-TREME DE **TREME DUTY**** URE **S, 3 WIRE, X-TREME DI **G, 3 WIRE, X-TREME DI **G, 3 WIRE, X-TREME DI **EELABRASIVES) **LABRASIVES) **IDARD INCLUDED NO **EELABRASIVES)	THANE CONTROL CORD ETHANE CONTROL CORD JTY™ URETHANE CONTROL CORD JUTY™ URETHANE CONTROL CORD JUTY™ URETHANE CONTROL CORD		
	888-2013-402PB 888-3006-102PB 888-7072-012PB 888-7072-012PB 888-7072-01201PB 888-7075-055PB 888-7075-055PB 888-7075-055PB 888-7075-0550PB 888-7075-0550PB 888-7075-0550PB 888-7075-0550PB 888-7093-010PB 888-2025-10002PB 888-7109-300PB 888-7109-300PB 888-7109-301PB 888-7109-301PB 888-7109-301PB 888-2263-40101PB 888-2263-40101PB 888-2263-40104PB 888-2263-40104PB 888-2263-40104PB 888-2263-40104PB 888-2263-40104PB 888-2263-40104PB	VALVE, CONTROL, REPAIR KIT, ELECTRIC DUST ELIMINATOR, 1/4" MNPT ELBOW, STREET, 90", GALV, 1/4" BRACKET, CONTROL VALVE POWER CORD, 25' 12VDC, 3-LUG, X-TREI POWER CORD WISEALED WATERPROOF POWER SUPPLY 120AC INPUT/12VDC @ CORD WITWIST-LOCK CONNECTORS & A CORD WITST-LOCK CONNECTORS & A CORD WISEALED WATERPROOF CONNE ELECTRIC CONNECTOR, SEALED WATER ELECTRIC CONNECTOR, SEALED WATER ELECTRIC CONNECTOR, SEALED WATER HANDLE, CONTROL, ELECTRIC WITWIST- HANDLE, CONTROL, ELECTRIC #2 WITWI HANDLE, CONTROL, ELECTRIC #2 WITWI HANDLE, CONTROL, ELECTRIC #2 WISEA HANDLE, CONTROL, ELECTRIC #2 WISEA	ME DUTY™ URETHAN CONNECTOR, 25' 12 2.5 AMP OUTPUT, 4 C BRASIVE CUTOFF SV BRASIVE CUTOFF SV CTORS & ABRASIVE C CTORS & C ABRASIVE C CTORS & C C CTORS & C CTORS & C C CTORS & C C CTORS & C C C C C C C C C C C C C C C C C C C	VDC, 3 PRONG, X-TREME DUTY™ URETH/ ONTROL VALVE MAX LOAD, 3 PRONG CON WITCH ASSEMBLY, 55°, 3-PRONG, 3-WIRE, 3 WITCH ASSEMBLY, 110°, 3-PRONG, 3-WIRE, CUTOFF SWITCH ASSEMBLY, 55°, 3 PRONG CUTOFF SWITCH ASSEMBLY, 110°, 3 PRONG CRONG (APPROPRIATE FOR USE WITH STIE ONG (APPROPRIATE FOR USE WITH STIEL ONG (APPROPRIATE FOR USE WITH STIEL ONG (APPROPRIATE FOR USE WITH STEEL ONG SWITH STEEL ABRASIVES) (STAN RELIEF (APPROPRIATE FOR USE WITH ST	INECTOR, X-TREME DE X-TREME DUTY™ URE 3, 3 WIRE, X-TREME DITY G, 3 WIRE, X-TREME DI G, 3 WIRE, X-TREME DI EELABRASIVES) L ABRASIVES) IDARD INCLUDED NO EEL ABRASIVES) TH STEEL ABRASIVES 888-3028-10714PB	THANE CONTROL CORD ETHANE CONTROL CORD JTY™ URETHANE CONTROL CORD JUTY™ URETHANE CONTROL CORD JUTY™ URETHANE CONTROL CORD		

^{*} See "Valve Parts Lists" Section for detailed parts list.

^{**} See "Control Handle Parts Lists" Section for detailed parts list.



SPR SERIES - Electric Remote Switch Abrasive Cut-Off





3.5/6.5 Cu Ft SPR Abrasive Blasters - Elec. Remote Abr. Cut-Off - Parts List

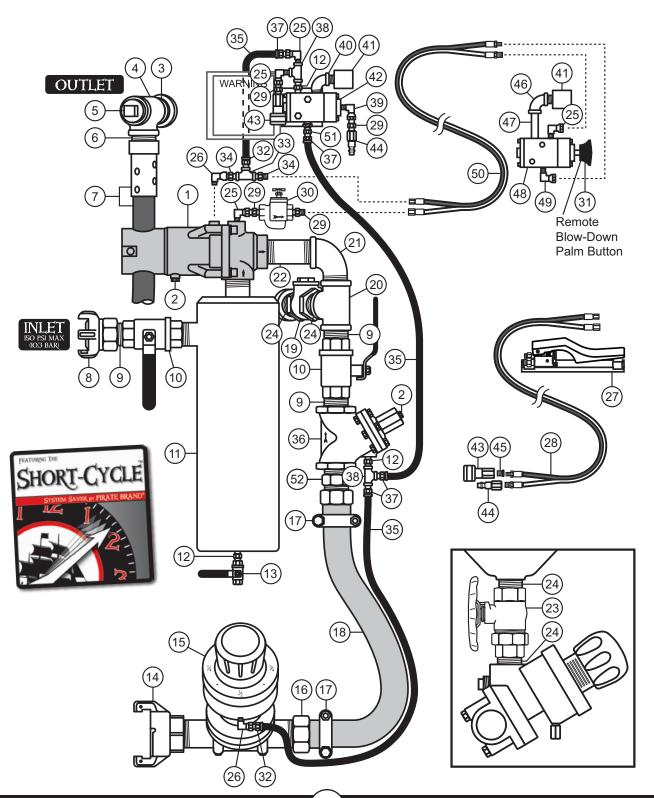
	1'	1" PIPE STRING 1-1/4" PIPE STRING 1-1/2" BIG-GUN™					
	888-2223-000PB	VALVE, COMBINATION, 1-1/4"			888-2225-001PB	VALVE, COMBINATION II, 1-1/2",	
	888-2225-000PB	VALVE, COMBINATION II, 1-1/4"			888-2225-001PB	BIG-GUN™	
4	888-2014-300PB	VENT, 1/8"			I ((The state of the s	
4	888-3029-10711PB	NIPPLE, TBE, GALV, 1-1/4" x 3"		1	888-3029-10714PB	NIPPLE, TBE, GALV, 1-1/4" x 4" TEE REDUCING, GALV, 1-1/2" x 1-1/2	
	888-3013-10706PB	TEE, GALV, 1-1/4" x 1" x 1-1/4"	888-3011-107PB	TEE, GALV, 1-1/4"	888-3038-10807PB	x 1-1/4"	
	888-3006-107PB	ELBOW, STREET, 90°, GALV, 1-1/4"			888-3006-108PB	ELBOW, STREET, 90°, GALV, 1-1/2"	
Ц	888-3029-10799PB	NIPPLE, TBE, GALV, 1-1/4" x CLOSED					
4	888-2408-907PB	BALL VALVE, UNION END, 1-1/4", BIG-BOR AIR HOSE COUPLING, 2 LUG, 1" MALE		AIR HOSE COUPLINGS, 4 LUG, 1-1/4"	т	AIR HOSE COUPLINGS, 4 LUG, 1-1/2	
1	UM-100	NPT	UF-125	FEMALE NPT	UF-150	FEMALE NPT	
9	888-3029-10699PB	NIPPLE, TBE, GALV, 1" x CLOSED	888-3029-10799PB	NIPPLE, TBE, GALV, 1-1/4" x CLOSED	888-3029-10899PB	NIPPLE, TBE, GALV, 1-1/2" x CLOSEI	
0	VB100	BALL VALVE, FULL PORT, 1" NPT	VB125	BALL VALVE, FULL PORT, 1-1/4" NPT	VB150	BALL VALVE, FULL PORT, 1-1/2" NPT	
2	888-1200-006PB 888-3031-31202PB	MOISTURE TRAP 1" NIPPLE, HEX 1/4" MNPT x 1/4" MNPT	888-1200-007PB	MOISTURE TRAP 1-1/4"	888-1200-010PB	MOISTURE TRAP 1-1/2", BIG-GUN™	
3	VB025	BALL VALVE, FULL PORT, 1/4" NPT					
╗	SB-2-IR	THD QUICK COUPLING, IRON, 1-1/2"	CD 4C ID	THD CPLG, STD NPS, IRON, 1-1/4"	CD 2V AI	THD QUICK COUPLING, ALUMINUM	
4			SB-1S-IR		SB-3X-AL	1-1/2", FULL PORT	
	888-2149-106PB	APV, 1", W/ URETHANE SLEEVE	888-2149-107PB	APV, 1-1/4", W/ URETHANE SLEEVE	888-2149-108PB	APV, 1-1/2", W/ URETHANE SLEEVE	
*	888-2149-006PB	APV, 1", W/ TUNGSTEN CARBIDE SLEEVE	888-2149-007PB	APV, 1-1/4", W/ TUNGSTEN CARBIDE SLEEVE	888-2149-008PB	APV, 1-1/2", W/ TUNGSTEN CARBIDE SLEEVE	
	888-2148-006PB	APV II, 1" W/ SOLID TUNGSTEN CARBIDE SLEEVE	888-2148-007PB	APV II, 1-1/4" W/ SOLID TUNGSTEN CARBIDE SLEEVE	888-2148-008PB	APV II, 1-1/2" W/ SOLID TUNGSTEN CARBIDE SLEEVE	
1	888-4205-106PB	HOSE, INSERT SWIVEL, 1", INCLUDES GASKET	888-4205-107PB	HOSE, INSERT SWIVEL, 1-1/4",	888-4205-108PB	HOSE, INSERT SWIVEL, 1-1/2",	
ì	888-4205-10699PB	HOSE, SWIVEL GASKET, 1"	888-4205-10799PB	INCLUDES GASKET HOSE, SWIVEL GASKET, 1-1/4"	888-4205-10899PB	INCLUDES GASKET HOSE, SWIVEL GASKET, 1-1/2"	
7	888-4235-006PB	HOSE, CLAMP, DOUBLE BOLT, 1"	888-4235-007PB	HOSE, CLAMP, DOUBLE BOLT, 1-1/4"	888-4235-008PB	HOSE, CLAMP, DOUBLE BOLT, 1-1/2	
3	112-0100	HOSE, AIR, RED, NOMINAL 1" ID x 1-1/2"	112-0114	HOSE, AIR, RED, NOMINAL 1-1/4" ID x	112-0112	HOSE, AIR, RED, NOMINAL 1-1/2" ID	
_		OD, WP 300 PSI	112-0114	1-51/64" OD, WP 250 PSI		2-3/32" OD, WP 250 PSI	
)	888-3029-10711PB 888-3011-107PB	NIPPLE, TBE, GALV, 1-1/4" x 3" TEE, GALV, 1-1/4"			888-3029-10814PB	NIPPLE, TBE, GALV, 1-1/2" x 4"	
1	888-3014-107PB	PIPE PLUG, GALV, 1-1/4"					
-	888-4115-005PB	BLOWDOWN HOSE ASSY, 3/4" x 18", SURV	IVOR™, 4 PLY, WP 15	50 PSI (FOR ALL PORTABLE BLASTERS)			
2	888-4115-00503PB	BLOWDOWN HOSE ASSY, 3/4" x 3', SURVIV					
۱ ا	888-4115-00510PB	BLOWDOWN HOSE ASSY, 3/4" x 10', SURV					
۷	888-4115-00515PB	BLOWDOWN HOSE ASSY, 3/4" x 15', SURV	IVOR™, 4 PLY, WP 15	50 PSI			
3	888-2301-90290PB	STRAINER, BRZ 1/4" 90 MICRON	4/4" ID 000 DOI				
4 5	888-4101-002PB 888-4203-50000PB	HOSE, AIR, INSTA-GRIP, BLACK, NOMINAL 1/4" ID, 300 PSI					
6	888-4200-30200PB						
7	888-4203-50202PB	SWIVEL 90°, 1/4"MNPT x 1/4"F					
8	888-4200-30202PB	HOSE, PUSH-ON INSERT 1/4" x 1/4" NPT					
9	888-7112-00004PB	JUNCTION CROSS/TEE ASSEMBLY, SMAL					
	888-7112-00004PB-01	JUNCTION CROSS/TEE ASSEMBLY, SMAL	L & BULK BLASTERS.	, 12VDC, SSACO W/ SEALED WATERPROC	F CONNECTORS, (1)	DUTLET	
1	888-4201-50202PB 888-3031-30202PB	STRAIGHT SWIVEL, 1/4"MNPT x 1/4"F HEX NIPPLE 1/4" NPT x 1/4" W/BALL ST					
2	888-3011-102PB	TEE, GALV, 1/4"					
	888-2229-100PB	VALVE, CONTROL, ELECTRIC, 12VDC (NO	RMALLY CLOSED)				
3	888-2229-10099PB	VALVE, CONTROL, REPAIR KIT, ELECTRIC					
4	888-2229-600PB	VALVE, CONTROL, ELECTRIC, 12VDC (NO	RMALLY OPEN)				
_	888-2229-10099PB	VALVE, CONTROL, REPAIR KIT, ELECTRIC	, HEAVY DUTY				
5	888-2013-402PB	DUST ELIMINATOR, 1/4" MNPT					
6 7	888-3006-102PB 888-7033-002PB	ELBOW, STREET, 90°, GALV, 1/4" BRACKET, CONTROL VALVE					
\neg	888-7072-012PB	POWER CORD, 25' 12VDC, 3-LUG, X-TREN	IE DUTY™ URFTHAN	IE CORD			
8	888-7072-01201PB	POWER CORD W/SEALED WATERPROOF			ANE CORD		
$\overline{}$	PB-SMP3WP	POWER SUPPLY 120AC INPUT/12VDC @ 2				UTY™ URETHANE CORD	
9	999-8400-35104PB-02	SELECTOR SWITCH OPERATOR W/ TWIST					
╗			D WATERPROOF CO	ONNECTOR, 25' CORD, 2 PRONG, X-TREM		CONTROL CORD	
╗	999-8400-35104PB-04			ADE NAMED OF STREET			
╗	999-8400-35104PB-04 888-7073-055PB	EXTN CORD W/TWIST-LOCK CONNECTOR	RS, 55', 3 PRONG, 2 V				
0	999-8400-35104PB-04 888-7073-055PB 888-7073-110PB	EXTN CORD W/TWIST-LOCK CONNECTOR EXTN CORD W/TWIST-LOCK CONNECTOR	RS, 55', 3 PRONG, 2 V RS, 110', 3 PRONG, 2 '	WIRE, X-TREME DUTY™ URETHANE CON	TROL CORD		
0	999-8400-35104PB-04 888-7073-055PB 888-7073-110PB 888-7074-05501PB	EXTN CORD W/TWIST-LOCK CONNECTOR EXTN CORD W/TWIST-LOCK CONNECTOR EXTN CORD W/SEALED WATERPROOF CO	RS, 55', 3 PRONG, 2 V RS, 110', 3 PRONG, 2 ' DNNECTORS, 55', 3 F	WIRE, X-TREME DUTY™ URETHANE CON PRONG, 3 WIRE, X-TREME DUTY™ URETH	TROL CORD ANE CONTROL CORD		
1	999-8400-35104PB-04 888-7073-055PB 888-7073-110PB 888-7074-05501PB	EXTN CORD W/TWIST-LOCK CONNECTOR EXTN CORD W/TWIST-LOCK CONNECTOR	RS, 55', 3 PRONG, 2 W RS, 110', 3 PRONG, 2 ' DNNECTORS, 55', 3 F DNNECTORS, 110', 3	WIRE, X-TREME DUTY™ URETHANE CON PRONG, 3 WIRE, X-TREME DUTY™ URETH	TROL CORD ANE CONTROL CORD		
1	999-8400-35104PB-04 888-7073-055PB 888-7073-110PB 888-7074-05501PB 888-7074-11001PB 888-7109-301PB	EXTN CORD W/TWIST-LOCK CONNECTOR EXTN CORD W/TWIST-LOCK CONNECTOR EXTN CORD W/SEALED WATERPROOF CO EXTN CORD W/SEALED WATERPROOF CO	2S, 55', 3 PRONG, 2 V 2S, 110', 3 PRONG, 2 ' DNNECTORS, 55', 3 F DNNECTORS, 110', 3 DCK, 3 PRONG	WIRE, X-TREME DUTY™ URETHANE CON PRONG, 3 WIRE, X-TREME DUTY™ URETH PRONG, 3 WIRE, X-TREME DUTY™ URETH	TROL CORD ANE CONTROL CORD HANE CONTROL CORD		
2	999-8400-35104PB-04 888-7073-055PB 888-7073-110PB 888-7074-05501PB 888-7074-11001PB 888-7109-301PB 888-7109-30102PB	EXTN CORD W/TWIST-LOCK CONNECTOR EXTN CORD W/TWIST-LOCK CONNECTOR EXTN CORD W/SEALED WATERPROOF CO EXTN CORD W/SEALED WATERPROOF CO ELECTRIC CONNECTOR, MALE, TWIST-LO ELECTRIC CONNECTOR, SEALED WATER ELECTRIC CONNECTOR, FEMALE, TWIST-LO	RS, 55', 3 PRONG, 2 V RS, 110', 3 PRONG, 2 D DNNECTORS, 55', 3 F DNNECTORS, 110', 3 DCK, 3 PRONG PROOF, MALE, 3 PRO LOCK, 3 PRONG	WIRE, X-TREME DUTY™ URETHANE CON PRONG, 3 WIRE, X-TREME DUTY™ URETH PRONG, 3 WIRE, X-TREME DUTY™ URETI DNG (APPROPRIATE FOR USE WITH STEE	TROL CORD ANE CONTROL CORD HANE CONTROL CORD LABRASIVES))	
2	999-8400-35104PB-04 888-7073-055PB 888-7073-110PB 888-7074-05501PB 888-7074-11001PB 888-7109-3010PB 888-7109-30102PB 888-7109-300PB	EXTN CORD W/TWIST-LOCK CONNECTOR EXTN CORD W/TWIST-LOCK CONNECTOR EXTN CORD W/SEALED WATERPROOF CO EXTN CORD W/SEALED WATERPROOF CO ELECTRIC CONNECTOR, MALE, TWIST-LO ELECTRIC CONNECTOR, FEMALE, TWIST- ELECTRIC CONNECTOR, FEMALE, TWIST- ELECTRIC CONNECTOR, SEALED WATER	28, 55', 3 PRONG, 2 V 28, 110', 3 PRONG, 2 ' DINNECTORS, 55', 3 F DINNECTORS, 110', 3 DOK, 3 PRONG PROOF, MALE, 3 PRO- LOCK, 3 PRONG PROOF, FEMALE, 3 F	WIRE, X-TREME DUTY™ URETHANE CON PRONG, 3 WIRE, X-TREME DUTY™ URETH PRONG, 3 WIRE, X-TREME DUTY™ URETI DNG (APPROPRIATE FOR USE WITH STEE	TROL CORD ANE CONTROL CORD HANE CONTROL CORD LABRASIVES)		
1 2	999-8400-35104PB-04 888-7073-055PB 888-7073-110PB 888-7074-05501PB 888-7074-11001PB 888-7109-30102PB 888-7109-30002PB 888-7109-30002PB 10-352	EXTN CORD W/TWIST-LOCK CONNECTOR EXTN CORD W/TWIST-LOCK CONNECTOR EXTN CORD W/SEALED WATERPROOF CO EXTN CORD W/SEALED WATERPROOF CO ELECTRIC CONNECTOR, MALE, TWIST-LO ELECTRIC CONNECTOR, SEALED WATER ELECTRIC CONNECTOR, SEALED WATER ELECTRIC CONNECTOR, SEALED WATER FEMALE TWIST-LOCK CONNECTOR, 2 PR	RS, 55', 3 PRONG, 2 V RS, 110', 3 PRONG, 2 'D DNNECTORS, 55', 3 F DNNECTORS, 110', 3 DCK, 3 PRONG PROOF, MALE, 3 PRONG PROOF, FEMALE, 3 F DNG	WIRE, X-TREME DUTY™ URETHANE CON PRONG, 3 WIRE, X-TREME DUTY™ URETH PRONG, 3 WIRE, X-TREME DUTY™ URETH DNG (APPROPRIATE FOR USE WITH STEE PRONG (APPROPRIATE FOR USE WITH ST	TROL CORD ANE CONTROL CORD HANE CONTROL CORD L ABRASIVES) EEL ABRASIVES)		
1 2 3	999-8400-35104PB-04 888-7073-055PB 888-7073-110PB 888-7074-05501PB 888-7074-11001PB 888-7109-30102PB 888-7109-30002PB 888-7109-30002PB 10-352 888-7109-20002PB	EXTN CORD W/TWIST-LOCK CONNECTOR EXTN CORD W/TWIST-LOCK CONNECTOR EXTN CORD W/SEALED WATERPROOF CO EXTN CORD W/SEALED WATERPROOF CO ELECTRIC CONNECTOR, MALE, TWIST-LO ELECTRIC CONNECTOR, SEALED WATER ELECTRIC CONNECTOR, SEALED WATER ELECTRIC CONNECTOR, SEALED WATER FEMALE TWIST-LOCK CONNECTOR, 2 PR ELECTRIC CONNECTOR, SEALED WATER	IS, 55', 3 PRONG, 2 V IS, 110', 3 PRONG, 2 Z DNNECTORS, 55', 3 F DONECTORS, 110', 3 DONECTORS, 110', 3 DONECTORS, 110', 3 PROOF, MALE, 3 PRONG PROOF, FEMALE, 3 F DONG	WIRE, X-TREME DUTY™ URETHANE CON PRONG, 3 WIRE, X-TREME DUTY™ URETH PRONG, 3 WIRE, X-TREME DUTY™ URETH DNG (APPROPRIATE FOR USE WITH STEE PRONG (APPROPRIATE FOR USE WITH ST	TROL CORD ANE CONTROL CORD HANE CONTROL CORD L ABRASIVES) EEL ABRASIVES)		
1 2 3	999-8400-35104PB-04 888-7073-055PB 888-7073-110PB 888-7074-110PB 888-7074-11001PB 888-7109-301PB 888-7109-3012PB 888-7109-3002PB 10-352 10-352 10-354	EXTN CORD W/TWIST-LOCK CONNECTOR EXTN CORD W/TWIST-LOCK CONNECTOR EXTN CORD W/SEALED WATERPROOF CO EXTN CORD W/SEALED WATERPROOF CO ELECTRIC CONNECTOR, MALE, TWIST-LO ELECTRIC CONNECTOR, SEALED WATER ELECTRIC CONNECTOR, FEMALE, TWIST- ELECTRIC CONNECTOR, SEALED WATER FEMALE TWIST-LOCK CONNECTOR, 2 PR ELECTRIC CONNECTOR, SEALED WATER MALE TWIST-LOCK CONNECTOR, 2 PR MALE TWIST-LOCK CONNECTOR, 2 PROM	IS, 55', 3 PRONG, 2 V IS, 110', 3 PRONG, 2 I IS, 110', 3 PRONG, 2 I DNNECTORS, 51', 3 P DNNECTORS, 110', 3 PRONG PROOF, MALE, 3 PRO LOCK, 3 PRONG PROOF, FEMALE, 3 F DNG PROOF, FEMALE, 2 F G	WIRE, X-TREME DUTY™ URETHANE CON PRONG, 3 WIRE, X-TREME DUTY™ URETH PRONG, 3 WIRE, X-TREME DUTY™ URETH PRONG, 3 WIRE, X-TREME DUTY™ URETH DONG (APPROPRIATE FOR USE WITH STEEPRONG (APPROPRIATE FOR USE WITH STEEPRONG (APPROPRIATE FOR USE WITH STEEPRONG (APPROPRIATE FOR USE WITH ST	TROL CORD ANE CONTROL CORD HANE CONTROL CORD L ABRASIVES) EEL ABRASIVES) EEL ABRASIVES)		
9 0 1 2 3 4 5	999-8400-35104PB-04 888-7073-055PB 888-7073-110PB 888-7074-010PB 888-7109-301PB 888-7109-301PB 888-7109-300PB 888-7109-300PB 888-7109-3002PB 10-352 888-7109-2002PB 10-354 888-7109-20102PB	EXTN CORD W/TWIST-LOCK CONNECTOR EXTN CORD W/TWIST-LOCK CONNECTOR EXTN CORD W/SEALED WATERPROOF CO EXTN CORD W/SEALED WATERPROOF CO ELECTRIC CONNECTOR, MALE, TWIST-LO ELECTRIC CONNECTOR, SEALED WATER ELECTRIC CONNECTOR, FEMALE, TWIST- ELECTRIC CONNECTOR, SEALED WATER FEMALE TWIST-LOCK CONNECTOR, 2 PR ELECTRIC CONNECTOR, SEALED WATER MALE TWIST-LOCK CONNECTOR, 2 PRON ELECTRIC CONNECTOR, SEALED WATER	IS, 55', 3 PRONG, 2 W IS, 110', 3 PRONG, 2 V IS, 110', 3 PRONG, 2 V DNNECTORS, 55', 3 F DNNECTORS, 110', 3 V DNNECTORS, 110', 3 V DNC, 3 PRONG PROOF, MALE, 3 PRONG PROOF, FEMALE, 3 F G PROOF, FEMALE, 2 F G PROOF, MALE, 2 PROOF, MALE,	WIRE, X-TREME DUTY™ URETHANE CON PRONG, 3 WIRE, X-TREME DUTY™ URETH PRONG, 3 WIRE, X-TREME DUTY™ URETH PRONG, 3 WIRE, X-TREME DUTY™ URETH ONG (APPROPRIATE FOR USE WITH STEEPRONG WITH	TROL CORD ANE CONTROL CORD HANE CONTROL CORD L ABRASIVES) EEL ABRASIVES) EEL ABRASIVES)		
1 2 3 5	999-8400-35104PB-04 888-7073-055PB 888-7073-110PB 888-7074-05501PB 888-7074-11001PB 888-7109-30102PB 888-7109-30002PB 10-352 888-7109-20002PB 10-354 888-7109-20002PB 888-7209-20002PB 888-7209-20002PB 10-354	EXTN CORD W/TWIST-LOCK CONNECTOR EXTN CORD W/TWIST-LOCK CONNECTOR EXTN CORD W/SEALED WATERPROOF CO EXTN CORD W/SEALED WATERPROOF CO ELECTRIC CONNECTOR, MALE, TWIST-LO ELECTRIC CONNECTOR, SEALED WATER ELECTRIC CONNECTOR, FEMALE, TWIST- ELECTRIC CONNECTOR, SEALED WATER FEMALE TWIST-LOCK CONNECTOR, 2 PR ELECTRIC CONNECTOR, SEALED WATER MALE TWIST-LOCK CONNECTOR, 2 PR MALE TWIST-LOCK CONNECTOR, 2 PROM	IS, 55', 3 PRONG, 2 W IS, 110', 3 PRONG, 2 V IS, 110', 3 PRONG, 2 V DNNECTORS, 55', 3 F DNNECTORS, 110', 3 DCK, 3 PRONG PROOF, MALE, 3 PRONG PROOF, FEMALE, 3 F DNG PROOF, FEMALE, 2 F GPROOF, MALE, 2 PROOF,	WIRE, X-TREME DUTY™ URETHANE CON PRONG, 3 WIRE, X-TREME DUTY™ URETH PRONG, 3 WIRE, X-TREME DUTY™ URETH PRONG, 3 WIRE, X-TREME DUTY™ URETH DONG (APPROPRIATE FOR USE WITH STEED PRONG (APPROPRIATE FOR USE WITH STEED ONG (APPROPRIATE FOR USE WITH ST	TROL CORD ANE CONTROL CORD HANE CONTROL CORD L ABRASIVES) EEL ABRASIVES) EEL ABRASIVES) L ABRASIVES)		
1 2 3 4	999-8400-35104PB-04 888-7073-055PB 888-7073-110PB 888-7074-05501PB 888-7074-11001PB 888-7109-30102PB 888-7109-30002PB 10-352 888-7109-20002PB 10-354 888-7109-20002PB 888-2263-40001PB 888-2263-40001PB	EXTN CORD W/TWIST-LOCK CONNECTOR EXTN CORD W/TWIST-LOCK CONNECTOR EXTN CORD W/SEALED WATERPROOF CO EXTN CORD W/SEALED WATERPROOF CO ELECTRIC CONNECTOR, MALE, TWIST-LO ELECTRIC CONNECTOR, SEALED WATER ELECTRIC CONNECTOR, SEALED WATER FEMALE TWIST-LOCK CONNECTOR, 2 PRO ELECTRIC CONNECTOR, SEALED WATER MALE TWIST-LOCK CONNECTOR, 2 PRO MALE TWIST-LOCK CONNECTOR AND MA	IS, 55', 3 PRONG, 2 W IS, 110', 3 PRONG, 2 V IS, 110', 3 PRONG, 2 V DNNECTORS, 55', 3 F DNNECTORS, 55', 3 F DNNECTORS, 510', 3 PRONG PROOF, MALE, 3 PRONG PROOF, FEMALE, 3 F G PROOF, FEMALE, 2 F G PROOF, MALE, 2 PRONG DOCK PLUG (NOT FO ST-LOCK PLUG (NOT FO	WIRE, X-TREME DUTY™ URETHANE CON PRONG, 3 WIRE, X-TREME DUTY™ URETH PRONG, 3 WIRE, X-TREME DUTY™ URETH PRONG, 3 WIRE, X-TREME DUTY™ URETH DONG (APPROPRIATE FOR USE WITH STEPHONG (APPROPRIATE	TROL CORD ANE CONTROL CORD HANE CONTROL CORD L ABRASIVES) EEL ABRASIVES) EEL ABRASIVES) L ABRASIVES) UABRASIVES)		
1 3 4	999-8400-35104PB-04 888-7073-055PB 888-7073-110PB 888-7073-110PB 888-7074-05501PB 888-7109-301PB 888-7109-301PB 888-7109-3002PB 10-352 888-7109-2002PB 10-354 888-7109-2002PB 888-2263-40001PB 888-2263-40101PB 888-2263-40101PB	EXTN CORD W/TWIST-LOCK CONNECTOR EXTN CORD W/TWIST-LOCK CONNECTOR EXTN CORD W/SEALED WATERPROOF CO EXTN CORD W/SEALED WATERPROOF CO ELECTRIC CONNECTOR, MALE, TWIST-LO ELECTRIC CONNECTOR, SEALED WATER ELECTRIC CONNECTOR, SEALED WATER FEMALE TWIST-LOCK CONNECTOR, 2 PRO ELECTRIC CONNECTOR, SEALED WATER MALE TWIST-LOCK CONNECTOR, 2 PRO ELECTRIC CONNECTOR, SEALED WATER MALE TWIST-LOCK CONNECTOR, 2 PRO ELECTRIC CONNECTOR, SEALED WATER HANDLE, CONTROL, ELECTRIC W/TWIST- HANDLE, CONTROL, ELECTRIC #W/TWIST- HANDLE, CONTROL, ELECTRIC #W/TWIST-	IS, 55', 3 PRONG, 2 V IS, 110', 3 PRONG INCOTORS, 110', 3 PRONG, 110', 110', 110', 110', 110', 110', 110', 110', 110', 110', 110', 110', 110', 110', 110', 110', 110', 110', 110', 110', 110', 110', 110', 110', 110', 110', 110', 110', 110', 110', 110', 110', 110', 110', 110', 110', 110', 110', 110', 110', 110', 110', 110', 110', 110', 110', 110', 110', 110', 110', 110', 110', 110', 110', 110', 110', 110', 110', 110', 110', 110', 110', 110', 110', 110', 110', 110', 110', 110', 110', 110', 110', 110', 110', 110', 110', 110', 110', 110', 110', 110', 110', 110', 110', 110', 110', 110', 110', 110', 110', 110', 110', 110', 110', 110', 110', 110', 110', 110', 110', 110', 110', 110', 110', 110', 110', 110', 110', 110', 110', 110', 110', 110', 110', 110', 110', 110', 110', 110', 110', 110', 110', 110', 110', 110', 110', 110', 110', 110', 110', 110', 110', 110', 110', 110', 110', 110', 110', 110', 110', 110', 110', 110', 110', 110', 110', 110', 110', 110', 110', 110', 110', 110', 110', 110', 110', 110', 110', 110', 110', 110', 110', 110', 110', 110', 110', 110', 110', 110', 110', 110', 110', 110', 110', 110', 110', 110', 110', 110', 110', 110', 110', 110', 110', 110', 110', 110', 110', 110', 110', 110', 110', 110', 110', 110', 110', 110', 110', 110', 110', 110', 110', 110', 110', 110', 110', 110', 110', 110', 110', 110', 110', 110', 110', 110', 110', 110', 110', 110', 110', 110', 110', 110', 110', 110', 110', 110', 110', 110', 110', 110', 110', 110', 110', 110', 110', 110', 110', 110', 110', 110', 110', 110', 110', 110', 110', 110', 110', 110', 110', 110', 110', 110', 110', 110', 110', 110', 110', 110', 110', 110', 110', 110', 110', 110', 110', 110', 110', 110', 110', 110', 110', 110', 110', 110', 110', 110', 110', 110', 110', 110', 110', 110', 110', 110', 110', 110', 110', 110', 110', 110'	WIRE, X-TREME DUTY™ URETHANE CON PRONG, 3 WIRE, X-TREME DUTY™ URETH PRONG, 3 WIRE, X-TREME DUTY™ URETH PRONG, 3 WIRE, X-TREME DUTY™ URETH DING (APPROPRIATE FOR USE WITH STER PRONG (APPROPRIATE FOR USE WITH STER USE WITH STEEL ABRASIVES) FOR USE WITH STEEL ABRASIVES) (STAI SELIEF (APPROPRIATE FOR USE WITH STEEL ABRASIVES)	TROL CORD ANE CONTROL CORD HANE CONTROL CORD LABRASIVES) EEL ABRASIVES) LABRASIVES) LABRASIVES) NDARD INCLUDED NO EEL ABRASIVES)	N-SEALED CONNECTOR HANDLE)	
1 3 4	999-8400-35104PB-04 888-7073-055PB 888-7073-110PB 888-7074-05501PB 888-7074-1001PB 888-7109-30102PB 888-7109-30002PB 10-352 888-7109-20002PB 10-354 888-7109-20002PB 888-7109-20002PB 888-7109-20002PB 888-7109-20002PB 888-7109-20002PB 888-7109-20002PB 888-7109-20002PB 888-7109-20002PB	EXTN CORD W/TWIST-LOCK CONNECTOR EXTN CORD W/TWIST-LOCK CONNECTOR EXTN CORD W/SEALED WATERPROOF CO EXTN CORD W/SEALED WATERPROOF CO ELECTRIC CONNECTOR, MALE, TWIST-LO ELECTRIC CONNECTOR, FEMALE, TWIST-LO ELECTRIC CONNECTOR, SEALED WATER FEMALE TWIST-LOCK CONNECTOR, 2 PR ELECTRIC CONNECTOR, SEALED WATER MALE TWIST-LOCK CONNECTOR, 2 PR ELECTRIC CONNECTOR, SEALED WATER MALE TWIST-LOCK CONNECTOR, 2 PRON ELECTRIC CONNECTOR, SEALED WATER HANDLE, CONTROL, ELECTRIC W/TWIST-I HANDLE, CONTROL, ELECTRIC W/TWIST-I HANDLE, CONTROL, ELECTRIC #2 W/3 PAI HANDLE, CONTROL, ELECTRIC #2 W/3 PAI	IS, 55', 3 PRONG, 2 W IS, 110', 3 PRONG, 2 V IS, 110', 3 PRONG, 2 V DNNECTORS, 55', 3 F DNNECTORS, 110', 3 DCK, 3 PRONG PROOF, MALE, 3 PRO DNG PROOF, FEMALE, 3 PRO G PROOF, FEMALE, 2 PRO OCK PLUG (NOT FO T-LOCK PLUG (NOT FO T-T SEALED STRAIN IN LED WATERPROOF OF	WIRE, X-TREME DUTY™ URETHANE CON PRONG, 3 WIRE, X-TREME DUTY™ URETH PRONG, 3 WIRE, X-TREME DUTY™ URETH PRONG, 3 WIRE, X-TREME DUTY™ URETH DING (APPROPRIATE FOR USE WITH STER PRONG (APPROPRIATE FOR USE WITH STER USE WITH STEEL ABRASIVES) FOR USE WITH STEEL ABRASIVES) (STAI SELIEF (APPROPRIATE FOR USE WITH STEEL ABRASIVES)	TROL CORD ANE CONTROL CORD HANE CONTROL CORD LABRASIVES) EEL ABRASIVES) LABRASIVES) LABRASIVES) NDARD INCLUDED NO EEL ABRASIVES)	N-SEALED CONNECTOR HANDLE)	
3	999-8400-35104PB-04 888-7073-055PB 888-7073-110PB 888-7074-05501PB 888-7074-1001PB 888-7109-30102PB 888-7109-30002PB 10-352 888-7109-20002PB 10-354 888-7109-20002PB 888-7109-20002PB 888-7109-20002PB 888-7109-20002PB 888-7109-20002PB 888-7109-20002PB 888-7109-20002PB 888-7109-20002PB	EXTN CORD W/TWIST-LOCK CONNECTOR EXTN CORD W/TWIST-LOCK CONNECTOR EXTN CORD W/SEALED WATERPROOF CO EXTN CORD W/SEALED WATERPROOF CO ELECTRIC CONNECTOR, MALE, TWIST-LOC ELECTRIC CONNECTOR, SEALED WATER ELECTRIC CONNECTOR, SEALED WATER ELECTRIC CONNECTOR, SEALED WATER FEMALE TWIST-LOCK CONNECTOR, 2 PR ELECTRIC CONNECTOR, SEALED WATER MALE TWIST-LOCK CONNECTOR, 2 PRON ELECTRIC CONNECTOR, SEALED WATER HANDLE, CONTROL, ELECTRIC W/TWIST- HANDLE, CONTROL, ELECTRIC #2 w/TWIST- HANDLE, CONTROL, ELECTRIC #2 w/S PA	IS, 55', 3 PRONG, 2 V IS, 110', 3 PRONG INCETORS, 51', 3 F INNECTORS, 110', 3 PRONG PROOF, MALE, 3 PRONG PROOF, FEMALE, 3 PRONG PROOF, FEMALE, 2 F IS INCETOR OF THE STANDARD OF THE STAN	WIRE, X-TREME DUTY™ URETHANE CON PRONG, 3 WIRE, X-TREME DUTY™ URETH PRONG, 3 WIRE, X-TREME DUTY™ URETH PRONG, 3 WIRE, X-TREME DUTY™ URETH DING (APPROPRIATE FOR USE WITH STER PRONG (APPROPRIATE FOR USE WITH STER USE WITH STEEL ABRASIVES) FOR USE WITH STEEL ABRASIVES) (STAI SELIEF (APPROPRIATE FOR USE WITH STEEL ABRASIVES)	TROL CORD ANE CONTROL CORD HANE CONTROL CORD LABRASIVES) EEL ABRASIVES) LABRASIVES) LABRASIVES) NDARD INCLUDED NO EEL ABRASIVES)	N-SEALED CONNECTOR HANDLE)	

^{*} See "Valve Parts Lists" Section for detailed parts list.

** See "Control Handle Parts Lists" Section for detailed parts list.



SHORT-CYCLE™ BIG-GUN™ - Pneumatic Controls





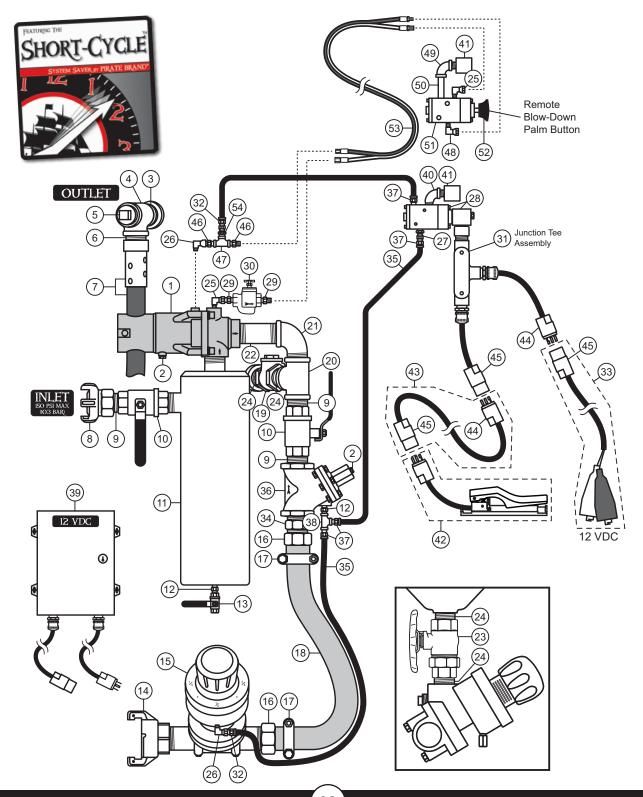
1*	888-2225-001PB	VALVE, COMBINATION II, 1-1/2", BIG-GUN™ COMPLETE (OLDER MODELS MAY USE 1-1/4" COMBINATION VALVE)
2	888-2014-300PB	VENT, 1/8" VENT, 1/8"
3	888-3029-10714PB	NIPPLE, TBE, GALV, 1-1/4" x 4"
1	888-3011-107PB	TEE. GALV. 1-1/4"
5	888-3014-107PB	PIPE PLUG, GALV, 1-1/4"
3	888-3029-10799PB	NIPPLE, TBE, GALV, 1-1/4" x CLOSED
T	888-4115-005PB	BLOWDOWN HOSE ASSY, 3/4" x 18", SURVIVOR™, 4 PLY, WP 150 PSI (FOR ALL PORTABLE BLASTERS)
,	888-4115-00503PB	BLOWDOWN HOSE ASSY, 3/4" x 3', SURVIVOR™, 4 PLY, WP 150 PSI
	888-4115-00510PB	BLOWDOWN HOSE ASSY, 3/4" x 10', SURVIVOR™, 4 PLY, WP 150 PSI
Ц	888-4115-00515PB	BLOWDOWN HOSE ASSY, 3/4" x 15', SURVIVOR™, 4 PLY, WP 150 PSI
_	UF-150	AIR HOSE COUPLING, 4 LUG, 1-1/2" FEMALE NPT (OPTIONAL)
	888-3029-10899PB	NIPPLE, TBE, GALV, 1-1/2" x CLOSED
0	VB150	BALL VALVE, FULL PORT, 1-1/2" NPT
1	888-1200-010PB	MOISTURE TRAP, BIG GUN™, 1-1/2" NPT (1-1/2" NPT INLET x 1-1/2" NPT OUTLET, 350 CFM (OLDER MODELS MAY USE 1-1/4" MOISTURE TRAP)
2	888-3031-31202PB	NIPPLE, HEX 1/4" MNPT x 1/4" MNPT
3	VB025	BALL VALVE, FULL PORT, 1/4" NPT
4	SB-3X-AL	THD QUICK COUPLING, ALUMINUM, 1-1/2", FULL PORT, 150 PSI MAX
	888-2149-108PB	APV, 1-1/2", W/ URETHANE SLEEVE
**	888-2149-008PB	APV, 1-1/2", W/ TUNGSTEN CARBIDE SLEEVE
4	888-2148-008PB	APV II, 1-1/2" W/ SOLID TUNGSTEN CARBIDE SLEEVE (STANDARD)
6	888-4205-108PB 888-4205-10899PB	HOSE, INSERT SWIVEL, 1-1/2", INCLUDES GASKET
7	888-4205-10899PB 888-4235-008PB	HOSE, SWIVEL GASKET, 1-1/2" HOSE, CLAMP, DOUBLE BOLT, 1-1/2"
/ В	112-0112	HOSE, AIR, RED, NOMINAL 1-1/2" ID x 2-3/32" OD, WP 250 PSI
9	888-2490-90701PB	CHECK VALVE, SWING 1-1/4", W/ 5/32" DIFFERENTIAL EQUALIZER HOLE
0	888-3038-10807PB	TEE REDUCING, GALV, 1-1/2" x 1-1/2" x 1-1/4"
1	888-3006-108PB	ELBOW, STREET, 90°, GALV, 1-1/2"
2	888-3029-10814PB	NIPPLE, TBE, GALV, 1-1/2" x 4"
3	888-2408-907PB	BALL VALVE, UNION END, 1-1/4", BIG-BORE™, W/ HALF HANDLE
4	888-3028-10799PB	NIPPLE, TBE, SCHEDULE 80, GALV, 1-1/4" x CLOSE
5	888-4203-50202PB	SWIVEL 90°, 1/4"MNPT x 1/4"F
6	888-4203-50000PB	SWIVEL 90°, 1/8"MNPT X 1/8"F
	888-2263-000PB	HANDLE, CONTROL, PNEUMATIC (DEADMAN CONTROL HANDLE)
7	888-2263-001PB	HANDLE, CONTROL, PNEUMATIC #2 (DEADMAN CONTROL HANDLE) (STANDARD INCLUDED HANDLE)
_	888-2263-002PB	HANDLE, CONTROL, PNEUMATIC #3 (DEADMAN CONTROL HANDLE)
в	200-055	HOSE, TWINLINE CONTROL, ASSEMBLY, YEL/YEL W/BLACK STRIPE, NOMINAL 3/16" ID x 55'
4	200-110	HOSE, TWINLINE CONTROL, ASSEMBLY, YEL/YEL W/BLACK STRIPE, NOMINAL 3/16" ID x 110'
9	888-3031-30202PB	HEX NIPPLE 1/4" NPT x 1/4" W/BALL ST
0	888-2301-90290PB	STRAINER, BRZ 1/4" 90 MICRON
1	PB-30A01003	PALM BUTTON, BLACK, FITS 888-2229-301PB CONTROL VALVE
2	888-4200-30200PB 888-3011-100PB	HOSE, PUSH-ON INSERT 1/4" x 1/8" NPT
3 4	888-3011-100PB 888-3031-30000PB	TEE, GALV 1/8" HEX NIPPLE 1/8" NPT x 1/8" W/BALL ST
5	888-4101-002PB	HOSE, AIR, INSTA-GRIP, BLACK, NOMINAL 1/4" ID, 300 PSI
6	888-2123-108PB-L	VALVE, AUTO AIR, 1-1/2" FULL FLOW, (NORMALLY CLOSED)
7	888-4200-30202PB	HOSE, PUSH-ON INSERT 1/4" x 1/4" NPT
В	888-3011-102PB	TEE, GALV, 1/4"
9	888-4203-50002PB	SWIVEL 90°, 1/8" MNPT x 1/4" F
0	888-3006-102PB	ELBOW, STREET, 90°, GALV, 1/4"
1	888-2013-402PB	DUST ELIMINATOR, 1/4" MNPT
2	888-2229-000PB	VALVE, CONTROL, PNEUMATIC (NORMALLY CLOSED)
لــُ	888-2229-00099PB	VALVE, CONTROL, PNEUMATIC, REPAIR KIT, HEAVY DUTY
3	888-4224-30102PB	BRASS SOCKET, 1/4"
4	888-4224-30002PB	PLUG, 1/4"
5	888-3026-50200PB	BUSHING, PLATED 1/4" x 1/8"NPT
3	888-3000-102PB	ELBOW, GALV, 90°, 1/4"
7	888-3029-10209PB	NIPPLE, TBE, GALV, 1/4" x 2"
8	888-2229-301PB	VALVE, CONTROL, KNOB OPERATED 3W2P
_	888-2229-30199PB	VALVE, CONTROL, KNOB OPERATED 3W2P, REPAIR KIT, HEAVY DUTY
	888-4203-50200PB	SWIVEL 90°, 1/4" MNPT x 1/8" F
9		
9 0 1	888-4100-301PB 888-4201-50202PB	HOSE, TWINLINE CONTROL, ASSEMBLY, YELIYEL W/BLACK STRIPE, NOMINAL 3/16" ID x 25' STRAIGHT SWIVEL, 1/4"MNPT x 1/4"F

^{*} See "Valve Parts Lists" Section for detailed parts list.

^{**} See "Control Handle Parts Lists" Section for detailed parts list.



SHORT-CYCLE™ BIG-GUN™ - Electric Controls





1*	888-2225-001PB	VALVE, COMBINATION II, 1-1/2", BIG-GUN™ COMPLETE (OLDER MODELS MAY USE 1-1/4" COMBINATION VALVE)
2	888-2014-300PB	VENT, 1/8"
3	888-3029-10714PB	NIPPLE, TBE, GALV, 1-1/4" x 4"
4	888-3011-107PB	TEE, GALV, 1-1/4"
5 6	888-3014-107PB 888-3029-10799PB	PIPE PLUG, GALV, 1-1/4" NIPPLE, TBE, GALV, 1-1/4" x CLOSED
	888-4115-005PB	BLOWDOWN HOSE ASSY, 34" x 18", SURVIVOR TM, 4 PLY, WP 150 PSI (FOR ALL PORTABLE BLASTERS)
	888-4115-00503PB	BLOWDOWN HOSE ASSY, 3/4" x 3', SURVIVOR™, 4 PLY, WP 150 PSI
7	888-4115-00510PB	BLOWDOWN HOSE ASSY, 3/4" x 10', SURVIVOR™, 4 PLY, WP 150 PSI
	888-4115-00515PB	BLOWDOWN HOSE ASSY, 3/4" x 15', SURVIVOR™, 4 PLY, WP 150 PSI
3	UF-150	AIR HOSE COUPLING, 4 LUG, 1-1/2" FEMALE NPT (OPTIONAL)
)	888-3029-10899PB	NIPPLE, TBE, GALV, 1-1/2" x CLOSED
0	VB150	BALL VALVE, FULL PORT, 1-1/2" NPT
2	888-1200-010PB 888-3031-31202PB	MOISTURE TRAP, BIG GUN™, 1-1/2" NPT (1-1/2" NPT INLET x 1-1/2" NPT OUTLET, 350 CFM (OLDER MODELS MAY USE 1-1/4" MOISTURE TRAP) NIPPLE. HEX 1/4" MNPT x 1/4" MNPT
3	VB025	BALL VALVE, FULL PORT, 1/4" NNP1
4	SB-3X-AL	THD QUICK COUPLING, ALUMINUM, 1-1/2", FULL PORT, 150 PSI MAX
	888-2149-108PB	APV, 1-1/2", W. URETHANE SLEEVE
**	888-2149-008PB	APV, 1-1/2", W/ TUNGSTEN CARBIDE SLEEVE
	888-2148-008PB	APV II, 1-1/2" W/ SOLID TUNGSTEN CARBIDE SLEEVE (STANDARD)
6	888-4205-108PB	HOSE, INSERT SWIVEL, 1-1/2", INCLUDES GASKET
_	888-4205-10899PB	HOSE, SWIVEL GASKET, 1-1/2"
7	888-4235-008PB	HOSE, CLAMP, DOUBLE BOLT, 1-1/2"
3	112-0112	HOSE, AIR, RED, NOMINAL 1-1/2" ID x 2-3/32" OD, WP 250 PSI
9	888-2490-90701PB	CHECK VALVE, SWING 1-1/4", W/ 5/32" DIFFERENTIAL EQUALIZER HOLE
1	888-3038-10807PB	TEE REDUCING, GALV, 1-1/2" x 1-1/4" ELBOW, STREET, 90°, GALV, 1-1/2" x 1-1/4"
2	888-3006-108PB 888-3029-10814PB	NIPPLE, TBE, GALV, 1-1/2" x 4"
3	888-2408-907PB	BALL VALVE, UNION BND, 1-1/4*, BIG-BORE™, W/ HALF HANDLE
4	888-3028-10799PB	NIPPLE, TBE, SCHEDULE 80, GALV, 1-1/4" x CLOSE
5	888-4203-50202PB	SWIVEL 90°, 1/4"MNPT x 1/4"F
5	888-4203-50000PB	SWIVEL 90°, 1/8"MNPT X 1/8"F
7	888-4201-50202PB	STRAIGHT SWIVEL, 1/4"MNPT x 1/4"F
3	888-2229-100PB	VALVE, CONTROL, ELECTRIC, 12VDC (NORMALLY CLOSED)
_	888-2229-10099PB	VALVE, CONTROL, REPAIR KIT, ELECTRIC, HEAVY DUTY
9	888-3031-30202PB	HEX NIPPLE 1/4" NPT x 1/4" W/BALL ST
0	888-2301-90290PB	STRAINER, BRZ 1/4" 90 MICRON
1	888-7112-000PB 888-7112-000PB-01	JUNCTION TEE ASSEMBLY, SMALL & BULK BLASTERS, 12VDC W/TWIST-LOCK CONNECTORS, (1) OUTLET JUNCTION TEE ASSEMBLY, SMALL & BULK BLASTERS, 12VDC W/ SEALED WATERPROOF CONNECTORS, (1) OUTLET
2	888-4200-30200PB	HOSE, PUSH-ON INSERT 1/4" x 1/8" NPT
	888-7072-012PB	POWER CORD, 25 12 VDC, 3-LUG, X-TREME DUTY™ URETHANE CORD
3	888-7072-01201PB	POWER CORD W/SEALED WATERPROOF CONNECTOR, 25' 12VDC, 3 PRONG, X-TREME DUTY™ URETHANE CORD
4	888-3031-30808PB	HEX NIPPLE, 1-1/2" x 1-1/2"
5	888-4101-002PB	HOSE, AIR, INSTA-GRIP, BLACK, NOMINAL 1/4" ID, 300 PSI
3	888-2123-108PB-L	VALVE, AUTO AIR, 1-1/2" FULL FLOW, (NORMALLY CLOSED)
7	888-4200-30202PB	HOSE, PUSH-ON INSERT 1/4" x 1/4" NPT
3	888-3011-102PB	TEE, GALV, 1/4"
9	PB-SMP3WP	POWER SUPPLY 120AC INPUT/12VDC @ 2.5 AMP OUTPUT, 4 CONTROL VALVE MAX LOAD, 3 PRONG CONNECTOR, X-TREME DUTY™ URETHANE CORD
0	888-3006-102PB	ELBOW, STREET, 90°, GALV, 1/4"
1	888-2013-402PB 888-2263-40001PB	DUST ELIMINATOR, 1/4" MNPT ANADIS CONTROL ELECTRIC AND
	888-2263-40001PB 888-2263-40101PB	HANDLE, CONTROL, ELECTRIC W/TWIST-LOCK PLUG (NOT FOR USE WITH STEEL ABRASIVES) HANDLE, CONTROL, ELECTRIC #2 W/TWIST-LOCK PLUG (NOT FOR USE WITH STEEL ABRASIVES) (STANDARD INCLUDED NON-SEALED CONNECTOR HAND
**	888-2263-40101PB	HANDLE, CONTROL, ELECTRIC #2 W/7 WIS1-LOCK FLOS (NOT FOR USE WITH STEEL ABRASIVES) (STANDARD INCLUDED NON-SEALED CONNECTOR HANDLE, CONTROL, ELECTRIC #2 W/3 PART SEALED STRAIN RELIEF (APPROPRIATE FOR USE WITH STEEL ABRASIVES)
	888-2263-40104PB	HANDLE, CONTROL, ELECTRIC #2 w/SEALED WATERPROOF CONNECTOR (APPROPRIATE FOR USE WITH STEEL ABRASIVES)
	888-7073-055PB	EXTN CORD W/TWIST-LOCK CONNECTORS, 55', 3 PRONG, 2 WIRE, X-TREME DUTY TO WITH URETHANE CONTROL CORD
	888-7073-110PB	EXTN CORD W/TWIST-LOCK CONNECTORS, 110', 3 PRONG, 2 WIRE, X-TREME DUTY™ URETHANE CONTROL CORD
3	888-7074-05501PB	EXTN CORD W/SEALED WATERPROOF CONNECTORS, 55°, 3 PRONG, 3 WIRE, X-TREME DUTY™ URETHANE CONTROL CORD
	888-7074-11001PB	EXTN CORD W/SEALED WATERPROOF CONNECTORS, 110′, 3 PRONG, 3 WIRE, X-TREME DUTY™ URETHANE CONTROL CORD
,	888-7109-301PB	ELECTRIC CONNECTOR, MALE, TWIST-LOCK, 3 PRONG
Ц	888-7109-30102PB	ELECTRIC CONNECTOR, SEALED WATERPROOF, MALE, 3 PRONG (APPROPRIATE FOR USE WITH STEEL ABRASIVES)
5	888-7109-300PB	ELECTRIC CONNECTOR, FEMALE, TWIST-LOCK, 3 PRONG
	888-7109-30002PB	ELECTRIC CONNECTOR, SEALED WATERPROOF, FEMALE, 3 PRONG (APPROPRIATE FOR USE WITH STEEL ABRASIVES)
3	888-3031-30000PB	HEX NIPPLE 1/8" NPT x 1/8" W/BALL ST
7	888-3011-100PB	TEE, GALV 1/8" CM/D/EL 00° 1/4" MAIDT v 1/6" E
8 9	888-4203-50200PB 888-3000-102PB	SWIVEL 90°, 1/4" MNPT x 1/8" F ELBOW, GALV, 90°, 1/4"
9	888-3029-10209PB	NIPPLE, TBE, GALV, 1/4" x 2"
	888-2229-301PB	VALVE, CONTROL, KNOB OPERATED 3W2P
1	888-2229-30199PB	VALVE, CONTROL, KNOB OPERATED 3W2P, REPAIR KIT, HEAVY DUTY
2	PB-30A01003	PALM BUTTON, BLACK, FITS 888-2229-301PB CONTROL VALVE
- 1		
3	888-4100-301PB	HOSE, TWINLINE CONTROL, ASSEMBLY, YEL/YEL W/BLACK STRIPE, NOMINAL 3/16" ID x 25'

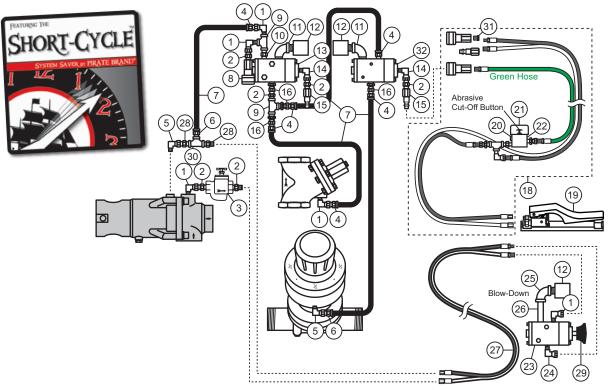
^{*} See "Valve Parts Lists" Section for detailed parts list.

^{**} See "Control Handle Parts Lists" Section for detailed parts list.

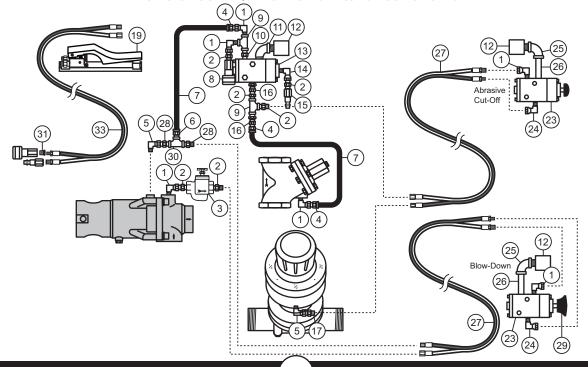


SHORT-CYCLE™ - Pneumatic Abrasive Cut-Off

REMOTE BLOW-DOWN W/ ON HOSE ABRASIVE CUT-OFF BUTTON OPTION



REMOTE BLOW-DOWN W/ REMOTE ABRASIVE CUT-OFF BUTTON OPTION





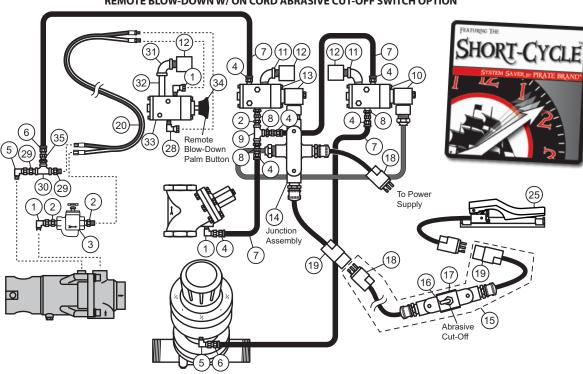
	6.5 Cu Ft SHORT	-CYCLE™ Abrasive Blasters - Pneumatic Abrasive Cut-Off - Parts List
1	888-4203-50202PB	SWIVEL 90°, 1/4"MNPT x 1/4"F
2	888-3031-30202PB	HEX NIPPLE 1/4" NPT x 1/4" W/BALL ST
3	888-2301-90290PB	STRAINER, BRZ 1/4" 90 MICRON
4	888-4200-30202PB	HOSE, PUSH-ON INSERT 1/4" x 1/4" NPT
5	888-4203-50000PB	SWIVEL 90°, 1/8"MNPT X 1/8"F
6	888-4200-30200PB	HOSE, PUSH-ON INSERT 1/4" x 1/8" NPT
7	888-4101-002PB	HOSE, AIR, INSTA-GRIP, BLACK, NOMINAL 1/4" ID, 300 PSI
8	888-4224-30102PB	BRASS SOCKET, 1/4"
9	888-3011-102PB	TEE, GALV, 1/4"
10	888-3031-31202PB	NIPPLE, HEX 1/4" MNPT x 1/4" MNPT
11	888-3006-102PB	ELBOW, STREET, 90°, GALV, 1/4"
12	888-2013-402PB	DUST ELIMINATOR, 1/4" MNPT
40	888-2229-000PB	VALVE, CONTROL, PNEUMATIC (NORMALLY CLOSED)
13	888-2229-00099PB	VALVE, CONTROL, PNEUMATIC, REPAIR KIT, HEAVY DUTY
14	888-4203-50002PB	SWIVEL 90°, 1/8" MNPT x 1/4" F
15	888-4224-30002PB	PLUG, 1/4"
16	888-4201-50202PB	STRAIGHT SWIVEL, 1/4"MNPT x 1/4"F
17	WH42-2	1/8" HOSE UNION
18	888-4100-50102PB	HOSE, TWINLINE ASSY 55' ACO W/ABRASIVE CUTOFF SWITCH
10	888-4100-70102PB	HOSE, TWINLINE ASSY 110' ACO W/ABRASIVE CUTOFF SWITCH
	888-2263-000PB	HANDLE, CONTROL, PNEUMATIC (DEADMAN CONTROL HANDLE)
19**	888-2263-001PB	HANDLE, CONTROL, PNEUMATIC #2 (DEADMAN CONTROL HANDLE) (STANDARD INCLUDED HANDLE)
	888-2263-002PB	HANDLE, CONTROL, PNEUMATIC #3 (DEADMAN CONTROL HANDLE)
20	888-2014-300PB	VENT, 1/8"
21	888-2025-10001PB	TOGGLE SWITCH GUARD
22	888-2025-010PB	VALVE, ABRASIVE CUTOFF (PNEU)
23	888-2263-001PB	HANDLE, CONTROL, PNEUMATIC #2 (DEADMAN CONTROL HANDLE)
23	888-2229-30199PB	VALVE, CONTROL, KNOB OPERATED 3W2P, REPAIR KIT, HEAVY DUTY
24	888-4203-50200PB	SWIVEL 90°, 1/4" MNPT x 1/8" F
25	888-3000-102PB	ELBOW, GALV, 90°, 1/4"
26	888-3029-10209PB	NIPPLE, TBE, GALV, 1/4" x 2"
27	888-4100-301PB	HOSE, TWINLINE CONTROL, ASSEMBLY, YEL/YEL W/BLACK STRIPE, NOMINAL 3/16" ID x 25'
28	888-3031-30000PB	HEX NIPPLE 1/8" NPT x 1/8" W/BALL ST
29	PB-30A01003	PALM BUTTON, BLACK, FITS 888-2229-301PB CONTROL VALVE
30	888-3011-100PB	TEE, GALV 1/8"
31	888-3026-50200PB	BUSHING, PLATED 1/4" x 1/8"NPT
32	888-2229-010PB	VALVE, CONTROL, PNEUMATIC (NORMALLY OPEN)
J2 [888-2229-00099PB	VALVE, CONTROL, PNEUMATIC, REPAIR KIT, HEAVY DUTY
33	200-055	HOSE, TWINLINE CONTROL, ASSEMBLY, YEL/YEL W/BLACK STRIPE, NOMINAL 3/16" ID x 55'
	200-110	HOSE, TWINLINE CONTROL, ASSEMBLY, YEL/YEL W/BLACK STRIPE, NOMINAL 3/16" ID x 110'

^{**} See "Control Handle Parts Lists" Section for detailed parts list.

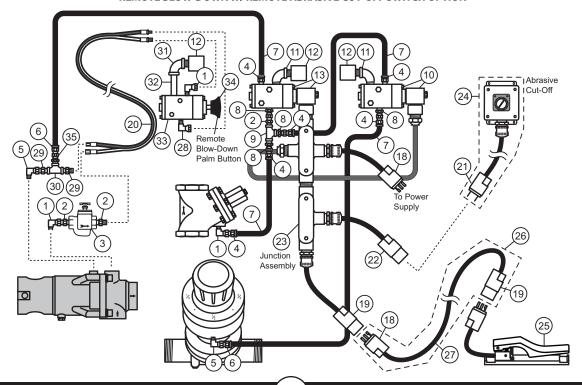


SHORT-CYCLE™ - Electric Abrasive Cut-Off

REMOTE BLOW-DOWN W/ ON CORD ABRASIVE CUT-OFF SWITCH OPTION



REMOTE BLOW-DOWN W/ REMOTE ABRASIVE CUT-OFF SWITCH OPTION



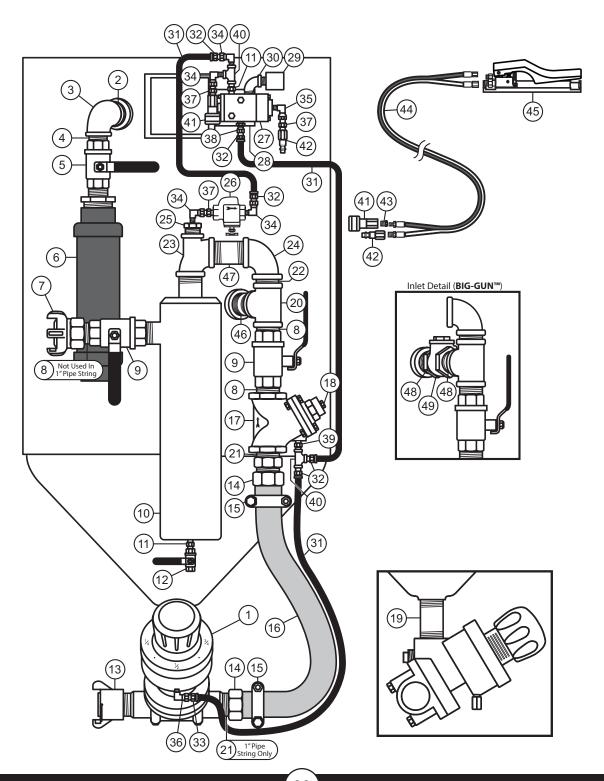


1	888-4203-50202PB	SWIVEL 90°, 1/4"MNPT x 1/4"F
2	888-3031-30202PB	HEX NIPPLE 1/4" NPT x 1/4" W/BALL ST
3	888-2301-90290PB	STRAINER, BRZ 1/4" 90 MICRON
4	888-4200-30202PB	HOSE, PUSH-ON INSERT 1/4" x 1/4" NPT
5	888-4203-50000PB	SWIVEL 90°, 1/8"MNPT X 1/8"F
6	888-4200-30200PB	HOSE, PUSH-ON INSERT 1/4" x 1/8" NPT
7	888-4101-002PB	HOSE, AIR, INSTA-GRIP, BLACK, NOMINAL 1/4" ID, 300 PSI
8	888-4201-50202PB	STRAIGHT SWIVEL, 1/4"MNPT x 1/4"F
9	888-3011-102PB	TEE, GALV, 1/4"
10	888-2229-600PB	VALVE, CONTROL, ELECTRIC, 12VDC (NORMALLY OPEN)
10	888-2229-10099PB	VALVE, CONTROL, REPAIR KIT, ELECTRIC, HEAVY DUTY
11	888-3006-102PB	ELBOW, STREET, 90°, GALV, 1/4"
12	888-2013-402PB	DUST ELIMINATOR, 1/4" MNPT
13	888-2229-100PB	VALVE, CONTROL, ELECTRIC, 12VDC (NORMALLY CLOSED)
10	888-2229-10099PB	VALVE, CONTROL, REPAIR KIT, ELECTRIC, HEAVY DUTY
	888-7112-00002PB	JUNCTION CROSS ASSEMBLY, SMALL & BULK BLASTERS, 12VDC, ACO ON CORD W/TWIST-LOCK CONNECTORS, (1) OUTLET
14	888-7112-00002PB-01	JUNCTION CROSS ASSEMBLY, SMALL & BULK BLASTERS, 12VDC, ACO ON CORD W/ SEALED WATERPROOF CONNECTORS, (1) OUTLET
	888-7075-055PB	CORD W/TWIST-LOCK CONNECTORS & ABRASIVE CUTOFF SWITCH ASSEMBLY, 55°, 3-PRONG, 3-WIRE, X-TREME DUTY™ URETHAN CONTROL CORD
15	888-7075-110PB	CORD W/TWIST-LOCK CONNECTORS & ABRASIVE CUTOFF SWITCH ASSEMBLY, 110', 3-PRONG, 3-WIRE, X-TREME DUTY™ URETHANE CONTROL CORD CORD W/CFALED WATERPROOF CONNECTORS & ABRASIVE CUTOFF SWITCH ASSEMBLY, #51, 2 DRONG, 2 WIRE X-TREME DUTY™
	888-7075-05501PB	CORD W/SEALED WATERPROOF CONNECTORS & ABRASIVE CUTOFF SWITCH ASSEMBLY, 55', 3 PRONG, 3 WIRE, X-TREME DUTY™ URETHANE CONTROL CORD CORD W/SEALED WATERPROOF CONNECTORS & ABRASIVE CUTOFF SWITCH ASSEMBLY, 110', 3 PRONG, 3 WIRE, X-TREME DUTY™
16	888-7075-11001PB	URETHANE CONTROL CORD
16	888-2025-10002PB	ABRA CUTOFF SWITCH (ELEC) TOGGLE SWITCH GUARD
17	888-2025-10001PB 888-7109-301PB	ELECTRIC CONNECTOR, MALE, TWIST-LOCK, 3 PRONG
18	888-7109-30102PB	ELECTRIC CONNECTOR, WALE, TWIST-LOCK, 3 FRONG ELECTRIC CONNECTOR, SEALED WATERPROOF, MALE, 3 PRONG (APPROPRIATE FOR USE WITH STEEL ABRASIVES)
	888-7109-300PB	ELECTRIC CONNECTOR, FEMALE, TWIST-LOCK, 3 PRONG
19	888-7109-30002PB	ELECTRIC CONNECTOR, SEALED WATERPROOF, FEMALE, 3 PRONG (APPROPRIATE FOR USE WITH STEEL ABRASIVES)
20	888-4100-301PB	HOSE, TWINLINE CONTROL, ASSEMBLY, YEL/YEL W/BLACK STRIPE, NOMINAL 3/16" ID x 25'
04	10-354	MALE TWIST-LOCK CONNECTOR, 2 PRONG
21	888-7109-20102PB	ELECTRIC CONNECTOR, SEALED WATERPROOF, MALE, 2 PRONG (APPROPRIATE FOR USE WITH STEEL ABRASIVES)
22	10-352	FEMALE TWIST-LOCK CONNECTOR, 2 PRONG
	888-7109-20002PB	ELECTRIC CONNECTOR, SEALED WATERPROOF, FEMALE, 2 PRONG (APPROPRIATE FOR USE WITH STEEL ABRASIVES)
23	888-7112-00004PB	JUNCTION CROSS/TEE ASSEMBLY, SMALL & BULK BLASTERS, 12VDC, SSACO W/ TWIST-LOCK CONNECTORS, (1) OUTLET
	888-7112-00004PB-01	JUNCTION CROSS/TEE ASSEMBLY, SMALL & BULK BLASTERS, 12VDC, SSACO W/ SEALED WATERPROOF CONNECTORS, (1) OUTLE
24	999-8400-35104PB-02 999-8400-35104PB-04	SELECTOR SWITCH OPERATOR W/ TWIST-LOCK CONNECTOR, 25' CORD, 2 PRONG, X-TREME DUTY™ URETHANE CONTROL CORD SELECTOR SWITCH OPERATOR W/SEALED WATERPROOF CONNECTOR, 25' CORD, 2 PRONG, X-TREME DUTY™ URETHANE CON-
		TROL CORD
	888-2263-40001PB 888-2263-40101PB	HANDLE, CONTROL, ELECTRIC W/TWIST-LOCK PLUG (NOT FOR USE WITH STEEL ABRASIVES) HANDLE, CONTROL, ELECTRIC #2 W/TWIST-LOCK PLUG (NOT FOR USE WITH STEEL ABRASIVES) (STANDARD INCLUDED NON-
25**	888-2263-40102PB	SEALED CONNECTOR HANDLE)
		HANDLE, CONTROL, ELECTRIC #2 w/3 PART SEALED STRAIN RELIEF (APPROPRIATE FOR USE WITH STEEL ABRASIVES)
	888-2263-40104PB	HANDLE, CONTROL, ELECTRIC #2 W/SEALED WATERPROOF CONNECTOR (APPROPRIATE FOR USE WITH STEEL ABRASIVES)
	888-7073-055PB 888-7073-110PB	EXTN CORD W/TWIST-LOCK CONNECTORS, 55', 3 PRONG, 2 WIRE, X-TREME DUTY™ URETHANE CONTROL CORD EXTN CORD W/TWIST-LOCK CONNECTORS, 110', 3 PRONG, 2 WIRE, X-TREME DUTY™ URETHANE CONTROL CORD
26	888-7074-05501PB	EXTN CORD W/TWIST-LOCK CONNECTORS, 110, 3 PRONG, 2 WIRE, X-TREME BUTT™ URETHANE CONTROL CORD EXTN CORD W/SEALED WATERPROOF CONNECTORS, 55′, 3 PRONG, 3 WIRE, X-TREME DUTY™ URETHANE CONTROL CORD
	888-7074-11001PB	EXTN CORD W/SEALED WATERPROOF CONNECTORS, 110′, 3 PRONG, 3 WIRE, X-TREME DUTY™ URETHANE CONTROL CORD
27	888-7106-183PB	CONTROL CORD, X-TREME DUTY TM , URETHANE JACKET, 18AWG, 3 WIRE
28	888-4203-50200PB	SWIVEL 90°, 1/4" MNPT x 1/8" F
29	888-3031-30000PB	HEX NIPPLE 1/8" NPT x 1/8" W/BALL ST
30	888-3011-100PB	TEE, GALV 1/8"
31	888-3000-102PB	ELBOW, GALV, 90°, 1/4"
32	888-3029-10209PB	NIPPLE, TBE, GALV, 1/4" x 2"
	888-2229-301PB	VALVE, CONTROL, KNOB OPERATED 3W2P
33	888-2229-30199PB	VALVE, CONTROL, KNOB OPERATED 3W2P, REPAIR KIT, HEAVY DUTY
34	PB-30A01003	PALM BUTTON, BLACK, FITS 888-2229-301PB CONTROL VALVE

^{**} See "Control Handle Parts Lists" Section for detailed parts list.



SPH SERIES - Pneumatic Controls





3.5/6.5 Cu Ft SPH Abrasive Blasters - Pneumatic Controls - Parts List

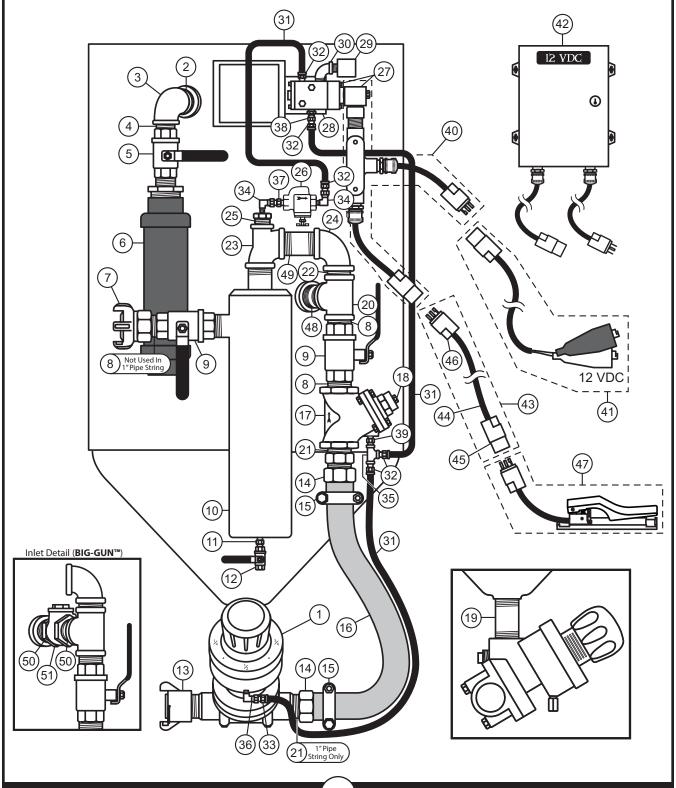
	1	" PIPE STRING	1-1/	/4" PIPE STRING	1-1/2" BI	G-GUN™ PIPE STRIN
	888-2149-106PB	APV, 1", W/ URETHANE SLEEVE	888-2149-107PB	APV, 1-1/4", W/ URETHANE SLEEVE	888-2149-108PB	APV, 1-1/2", W/ URETHANE SLEEVE
	888-2149-006PB	APV, 1", W/ TUNGSTEN CARBIDE	888-2149-007PB	APV, 1-1/4", W/ TUNGSTEN CARBIDE	888-2149-008PB	APV, 1-1/2", W/ TUNGSTEN CARBID
i	888-2148-006PB	APV II, 1" W/ SOLID TUNGSTEN CARBIDE	888-2148-007PB	APV II, 1-1/4" W/ SOLID TUNGSTEN	888-2148-008PB	APV II, 1-1/2" W/ SOLID TUNGSTEN
۲	888-3029-10711PB	NIPPLE, TBE, GALV, 1-1/4" x 3"		CARBIDE SLEEVE		CARBIDE SLEEVE
ľ	888-3010-10706PB	ELBOW, REDUCING, GALV, 1-1/4" x 1"				
ī	888-3029-10699PB	NIPPLE, TBE, GALV, 1" x CLOSED				
ı	VB100	BALL VALVE, FULL PORT, 1" NPT				
ī	888-2011-006PB	MUFFLER, BLOWDOWN, 1" MNPT				
	UM-100	AIR HOSE COUPLING, 2 LUG, 1" MALE NPT	UF-125	AIR HOSE COUPLINGS, 4 LUG, 1-1/4" FEMALE NPT	UF-150	AIR HOSE COUPLINGS, 4 LUG, 1-1/ FEMALE NPT
ī	888-3029-10699PB	NIPPLE, TBE, GALV, 1" x CLOSED	888-3029-10799PB	NIPPLE, TBE, GALV, 1-1/4" x CLOSED	888-3029-10899PB	NIPPLE, TBE, GALV, 1-1/2" x CLOSE
ı	VB100	BALL VALVE, FULL PORT, 1" NPT	VB125	BALL VALVE, FULL PORT, 1-1/4" NPT	VB150	BALL VALVE, FULL PORT, 1-1/2" NP
-						
4	888-1200-006PB	MOISTURE TRAP 1"	888-1200-007PB	MOISTURE TRAP 1-1/4"	888-1200-010PB	MOISTURE TRAP 1-1/2", BIG-GUN™
Ų	888-3031-31202PB	NIPPLE, HEX 1/4" MNPT x 1/4" MNPT				
Ц	VB025	BALL VALVE, FULL PORT, 1/4" NPT		,	·	
	SB-2-IR	THD QUICK COUPLING, IRON, 1-1/2"	SB-1S-IR	THD CPLG, STD NPS, IRON, 1-1/4"	SB-3X-AL	THD QUICK COUPLING, ALUMINUM 1-1/2", FULL PORT
	888-4205-106PB	HOSE, INSERT SWIVEL, 1", INCLUDES GASKET	888-4205-107PB	HOSE, INSERT SWIVEL, 1-1/4", INCLUDES GASKET	888-4205-108PB	HOSE, INSERT SWIVEL, 1-1/2", INCLUDES GASKET
J	888-4205-10699PB	HOSE, SWIVEL GASKET, 1"	888-4205-10799PB	HOSE, SWIVEL GASKET, 1-1/4"	888-4205-10899PB	HOSE, SWIVEL GASKET, 1-1/2"
ĺ	888-4235-006PB	HOSE, CLAMP, DOUBLE BOLT, 1"	888-4235-007PB	HOSE, CLAMP, DOUBLE BOLT, 1-1/4"	888-4235-008PB	HOSE, CLAMP, DOUBLE BOLT, 1-1/2
1	112-0100	HOSE, AIR, RED, NOMINAL 1" ID x 1-1/2" OD, WP 300 PSI	112-0114	HOSE, AIR, RED, NOMINAL 1-1/4" ID x 1-51/64" OD, WP 250 PSI	112-0112	HOSE, AIR, RED, NOMINAL 1-1/2" ID 2-3/32" OD, WP 250 PSI
*	888-2123-106PB	VALVE, AUTO AIR, 1", (NORMALLY CLOSED)	888-2123-107PB	VALVE, AUTO AIR, 1-1/4", (NORMALLY CLOSED)	888-2123-108PB-L	VALVE, AUTO AIR, 1-1/2" FULL FLOV (NORMALLY CLOSED)
٦	888-2014-300PB	VENT, 1/8"		,		,
i	888-3028-10711PB	NIPPLE, TBE, SCHEDULE 80, GALV, 1-1/4"	¥ 3"			
Ī	888-3013-10706PB	TEE, GALV, 1-1/4" x 1" x 1-1/4"	888-3011-107PB	TEE, GALV, 1-1/4"	888-3038-10807PB	TEE REDUCING, GALV, 1-1/2" x 1-1/2" x 1-1/2"
ı	888-3031-30606PB	HEX NIPPLE, 1" x 1"	000 2021 2070700	HEY NIDDLE 1 1/4" v 1 1/4"	888-3031-30808PB	
-			888-3031-30707PB	HEX NIPPLE, 1-1/4" x 1-1/4"	888-3029-10899PB	HEX NIPPLE, 1-1/2" x 1-1/2"
4	888-3029-10799PB	NIPPLE, TBE, GALV, 1-1/4" x CLOSED				NIPPLE, TBE, GALV, 1-1/2" x CLOSE
Į	888-3013-10705PB	TEE, GALV, 90°, 1-1/4" x 3/4" x 1-1/4"			888-3013-10805PB	TEE, GALV, 90°, 1-1/2" x 3/4" x 1-1/2"
4	888-3000-107PB	ELBOW, GALV, 90°, 1-1/4"			888-3000-108PB	ELBOW, GALV, 90°, 1-1/2"
	888-3026-10502PB	BUSHING, GALV, 3/4" x 1/4"				
	888-2301-90290PB	STRAINER, BRZ 1/4" 90 MICRON				
,	888-2229-000PB	VALVE, CONTROL, PNEUMATIC (NORMAL				
Ц	888-2229-00099PB	VALVE, CONTROL, PNEUMATIC, REPAIR R	(IT, HEAVY DUTY			
3	888-7033-002PB	BRACKET, CONTROL VALVE				
9	888-2013-402PB	DUST ELIMINATOR, 1/4" MNPT				
	888-3006-102PB	ELBOW, STREET, 90°, GALV, 1/4"				
1	888-4101-002PB	HOSE, AIR, INSTA-GRIP, BLACK, NOMINAL	1/4" ID, 300 PSI			
2	888-4200-30202PB	HOSE, PUSH-ON INSERT 1/4" x 1/4" NPT				
3	888-4200-30200PB	HOSE, PUSH-ON INSERT 1/4" x 1/8" NPT				
П	888-4203-50202PB	SWIVEL 90°, 1/4"MNPT x 1/4"F				
;	888-4203-50002PB	SWIVEL 90°, 1/8" MNPT x 1/4" F				
5	888-4203-50000PB	SWIVEL 90°, 1/8"MNPT X 1/8"F				
1	888-3031-30202PB	HEX NIPPLE 1/4" NPT x 1/4" W/BALL ST				
3	888-4201-50202PB	STRAIGHT SWIVEL, 1/4"MNPT x 1/4"F				
	888-3031-31200PB	NIPPLE, HEX, 1/4" MNPT x 1/8" MNPT			888-3031-31202PB	NIPPLE, HEX 1/4" MNPT x 1/4" MNP
ī	888-3011-102PB	TEE, GALV, 1/4"			230 000 TO 12021 B	
	888-4224-30102PB	BRASS SOCKET, 1/4"				
	888-4224-30002PB	PLUG. 1/4"				
-		1 1 1				
4	888-3026-50200PB	BUSHING, PLATED 1/4" x 1/8"NPT	/FI A/FI 14/FI 16//	DIDE MONINAL OMOF IS . 551		
١	200-055	HOSE, TWINLINE CONTROL, ASSEMBLY,				
Ų	200-110	HOSE, TWINLINE CONTROL, ASSEMBLY,				
	888-2263-000PB	HANDLE, CONTROL, PNEUMATIC (DEADN				
*	888-2263-001PB	HANDLE, CONTROL, PNEUMATIC #2 (DEA				
J	888-2263-002PB	HANDLE, CONTROL, PNEUMATIC #3 (DEA	DMAN CONTROL HAI	NDLE)		
П	888-3028-10711PB	NIPPLE, TBE, SCHEDULE 80, GALV, 1-1/4"	x 3"			NOT USED
1	888-3029-10711PB	NIPPLE, TBE, GALV, 1-1/4" x 3"			888-3029-10814PB	NIPPLE, TBE, GALV, 1-1/2" x 4"
		•	USED		888-3028-10799PB	NIPPLE, TBE, SCHEDULE 80, GALV. 1-1/4" x CLOSED
3		1101			1	1-1/4 X CLUSED

^{*} See "Valve Parts Lists" Section for detailed parts list.

^{**} See "Control Handle Parts Lists" Section for detailed parts list.



SPH SERIES - Electric Controls





3.5/6.5 Cu Ft SPH Abrasive Blasters - Electric Controls - Parts List 1" PIPE STRING 1-1/4" PIPE STRING 1-1/2" BIG-GUN™ PIPE STRING 888-2149-106PB APV, 1", W/ URETHANE SLEEVE APV, 1-1/4", W/ URETHANE SLEEVE APV, 1-1/2", W/ TUNGSTEN CARBIDE SLEEVE SLEEVE SLEEVE APV II, 1-1/2" W/ SOLID TUNGSTEN APV II, 1-1/4" W/ SOLID TUNGSTEN 888-2148-007PB 888-2148-008PB SLEEVE CARBIDE SLEEVE CARBIDE SLEEVE NIPPLE, TBE, GALV, 1-1/4" x 3 888-3010-10706PB ELBOW, REDUCING, GALV, 1-1/4" x 1' 4 888-3029-10699PB NIPPLE, TBE, GALV, 1" x CLOSED BALL VALVE, FULL PORT, 1" NPT 888-2011-006PB MUFFLER, BLOWDOWN, 1" MNPT AIR HOSE COUPLING, 2 LUG, 1" MALE AIR HOSE COUPLINGS, 4 LUG, 1-1/4 AIR HOSE COUPLINGS, 4 LUG, 1-1/2 UM-100 UF-125 UF-150 888-3029-10699PB NIPPLE, TBE, GALV, 1" x CLOSED 888-3029-10799PB NIPPLE, TBE, GALV, 1-1/4" x CLOSED 888-3029-10899PB NIPPLE, TBE, GALV, 1-1/2" x CLOSED 9 BALL VALVE, FULL PORT, 1" NPT BALL VALVE, FULL PORT, 1-1/4" NPT BALL VALVE, FULL PORT, 1-1/2" NPT VB100 VB125 888-1200-007PE 888-1200-010PB 11 888-3031-31202PB NIPPLE, HEX 1/4" MNPT x 1/4" MNPT BALL VALVE, FULL PORT, 1/4" NPT THD QUICK COUPLING, ALUMINUM THD QUICK COUPLING, IRON, 1-1/2 THD CPLG, STD NPS, IRON, 1-1/4" SB-3X-AL -1/2". FULL PORT HOSE, INSERT SWIVEL, 1", INCLUDES GASKET INCLUDES GASKET INCLUDES GASKET 15 888-4235-006PB HOSE CLAMP DOUBLE BOLT 1" 888-4235-007PB HOSE CLAMP DOUBLE BOLT 1-1/4" 888-4235-008PB HOSE CLAMP DOUBLE BOLT 1-1/2" HOSE, AIR, RED, NOMINAL 1" ID x 1-1/2" HOSE, AIR, RED, NOMINAL 1-1/4" ID x HOSE, AIR, RED, NOMINAL 1-1/2" ID x 112-0100 112-0114 112-0112 OD. WP 300 PSI -51/64" OD. WP 250 PSI 2-3/32" OD, WP 250 PSI VALVE, AUTO AIR, 1-1/2" FULL FLOW, VALVE, AUTO AIR, 1 888-2123-106PB 888-2123-107PB 888-2123-108PB-L (NORMALLY CLOSED) (NORMALLY CLOSED) (NORMALLY CLOSED) 888-2014-300PB 888-3028-10711PB NIPPLE, TBE, SCHEDULE 80, GALV, 1-1/4" x TEE REDUCING, GALV, 1-1/2" x 1-1/2 TEE, GALV, 1-1/4" x 1" x 1-1/4" 888-3011-107PB TEE, GALV, 1-1/4 888-3038-10807PB 888-3029-10799PB NIPPLE, TBE, GALV, 1-1/4" x CLOSED 888-3029-10899PB NIPPLE, TBE, GALV, 1-1/2" x CLOSED ELBOW, GALV. 90°. 1-1/2 888-3000-107PB FLBOW, GALV, 90°, 1-1/4' 888-3000-108PB 888-3026-10502PB BUSHING, GALV, 3/4" x 1/4" 888-2301-90290PB STRAINER, BRZ 1/4" 90 MICRON VALVE, CONTROL, ELECTRIC, 12VDC (NORMALLY CLOSED) 888-2229-10099PB VALVE, CONTROL, REPAIR KIT, ELECTRIC, HEAVY DUTY 888-7033-002PB BRACKET, CONTROL VALVE 888-2013-402PB DUST ELIMINATOR, 1/4" MNPT 888-4101-002PB HOSE, AIR, INSTA-GRIP, BLACK, NOMINAL 1/4" ID, 300 PS 888-4200-30202PB HOSE, PUSH-ON INSERT 1/4" x 1/4" NP 33 888-4200-30200PB HOSE, PUSH-ON INSERT 1/4" x 1/8" NPT SWIVEL 90°, 1/4" MNPT x 1/4"F 888-3011-102PB TEE, GALV, 1/4" SWIVEL 90°, 1/8" MNPT X 1/8" 888-3031-30202PB HEX NIPPLE 1/4" NPT x 1/4" W/BALL ST 39 888-3031-31200PB NIPPLE, HEX, 1/4" MNPT x 1/8" MNPT 888-3031-31202PB NIPPLE, HEX 1/4" MNPT x 1/4" MNPT JUNCTION TEE ASSEMBLY, SMALL & BULK BLASTERS, 12VDC W/TWIST-LOCK CONNECTORS, (1) OUTLET 888-7112-000PB POWER CORD, 25' 12VDC, 3-LUG, X-TREME DUTY™ URETHANE CORD 888-7072-01201PB POWER CORD W/SEALED WATERPROOF CONNECTOR, 25' 12VDC, 3 PRONG, X-TREME DUTY™ URETHANE CORD POWER SUPPLY 120AC INPUT/12VDC @ 2.5 AMP OUTPUT, 4 CONTROL VALVE MAX LOAD, 3 PRONG CONNECTOR, X-TREME DUTY™ URETHANE CORD EXTN CORD W/TWIST-LOCK CONNECTORS, 55', 3 PRONG, 2 WIRE, X-TREME DUTY™ URETHANE CONTROL CORD 888-7073-110PB EXTN CORD W/TWIST-LOCK CONNECTORS, 110', 3 PRONG, 2 WIRE, X-TREME DUTY™ URETHANE CONTROL CORD 888-7074-05501PB EXTN CORD W/SEALED WATERPROOF CONNECTORS, 55°, 3 PRONG, 3 WIRE, X-TREME DUTY™ URETHANE CONTROL CORD EXTN CORD W/SEALED WATERPROOF CONNECTORS, 110°, 3 PRONG, 3 WIRE, X-TREME DUTY™ URETHANE CONTROL CORD CONTROL CORD, X-TREME DUTY™, URETHANE JACKET, 18AWG, 3 WIRE 888-7109-300PB ELECTRIC CONNECTOR, FEMALE, TWIST-LOCK, 3 PRONG ELECTRIC CONNECTOR, SEALED WATERPROOF, FEMALE, 3 PRONG (APPROPRIATE FOR USE WITH STEEL ABRASIVES) 888-7109-30002PB ELECTRIC CONNECTOR, MALE, TWIST-LOCK, 3 PRON FLECTRIC CONNECTOR, SEALED WATERPROOF, MALE, 3 PRONG (APPROPRIATE FOR USE WITH STEEL ABRASIVES). 888-2263-40001PB HANDLE, CONTROL, ELECTRIC w/TWIST-LOCK PLUG (NOT FOR US 888-2263-40101PB HANDLE, CONTROL, ELECTRIC #2 w/TWIST-LOCK PLUG (NOT FOR US IVES) (STANDARD INCLUDED NON-SEALED CONNECTOR HANDLE) 888-2263-40102PB HANDLE, CONTROL, ELECTRIC #2 w/3 PART SEALED STRAIN RELIEF (APPROPRIATE FOR USE WITH STEEL ABRASIVES) 888-2263-40104PB HANDLE, CONTROL, ELECTRIC #2 w/SEALED WATERPROOF CO ECTOR (APPROPRIATE FOR USE WITH STEEL ABRASIVES) 49 888-3029-10711PB NIPPLE, TBE, GALV, 1-1/4" x 3' NIPPLE, TBE, GALV, 1-1/2" x 4 NIPPLE, TBE, SCHEDULE 80, GALV, NOT USED 888-3028-10799PB

NOT USED

888-2490-90701PB

CHECK VALVE, SWING 1-1/4", W/ 5/32

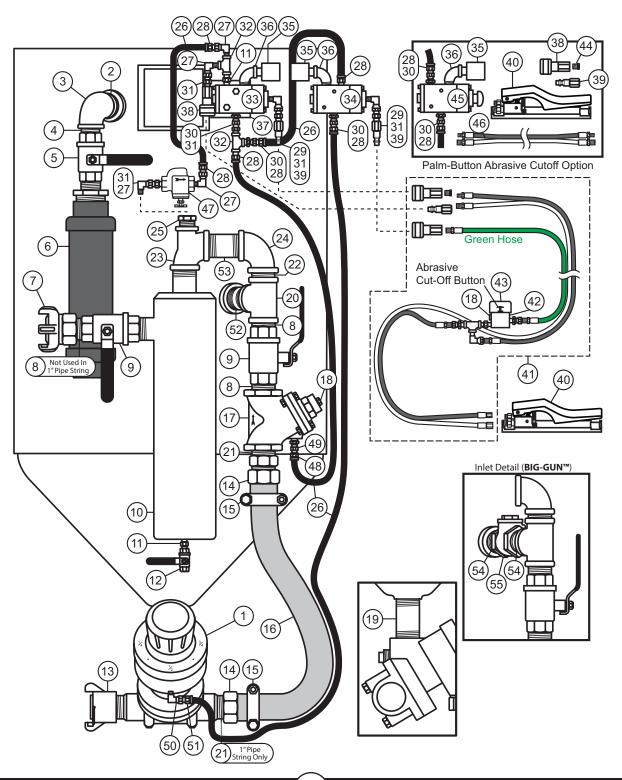
DIFFERENTIAL EQUALIZER HOLE

^{*} See "Valve Parts Lists" Section for detailed parts list.

^{**} See "Control Handle Parts Lists" Section for detailed parts list.



SPH SERIES - Pneumatic Abrasive Cut-Off





3.5/6.5 Cu Ft SPH Abrasive Blasters - Pneumatic Abrasive Cut-Off - Parts List

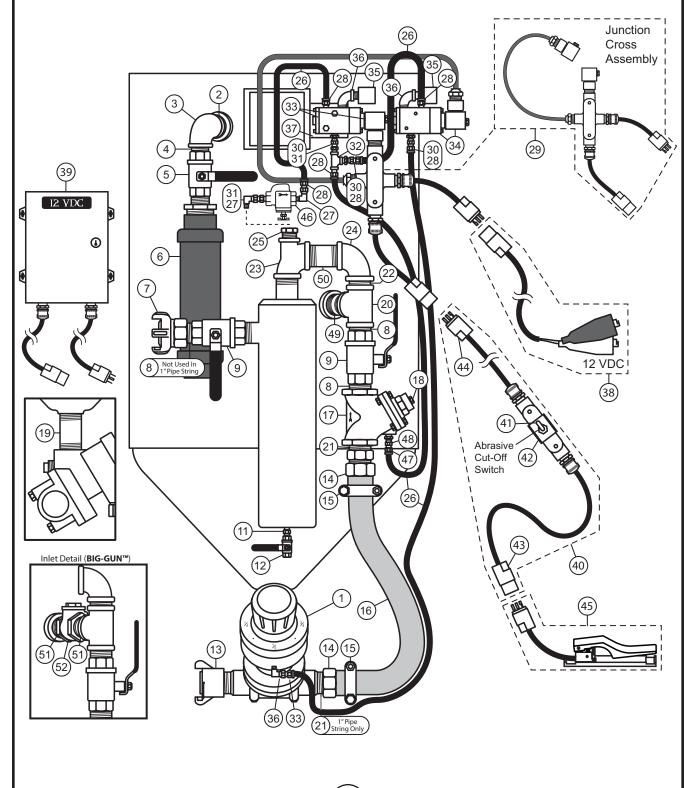
	1'	' PIPE STRING	1-1/	4" PIPE STRING	1-1/2" BI	G-GUN™ PIPE STRING
	888-2149-106PB	APV, 1", W/ URETHANE SLEEVE	888-2149-107PB	APV, 1-1/4", W/ URETHANE SLEEVE	888-2149-108PB	APV, 1-1/2", W/ URETHANE SLEEVE
	888-2149-006PB	APV, 1", W/ TUNGSTEN CARBIDE SLEEVE	888-2149-007PB	APV, 1-1/4", W/ TUNGSTEN CARBIDE SLEEVE	888-2149-008PB	APV, 1-1/2", W/ TUNGSTEN CARBIDE SLEEVE
	888-2148-006PB	APV II, 1" W/ SOLID TUNGSTEN CARBIDE SLEEVE	888-2148-007PB	APV II, 1-1/4" W/ SOLID TUNGSTEN CARBIDE SLEEVE	888-2148-008PB	APV II, 1-1/2" W/ SOLID TUNGSTEN CARBIDE SLEEVE
2	888-3029-10711PB	NIPPLE, TBE, GALV, 1-1/4" x 3"			•	
3	888-3010-10706PB	ELBOW, REDUCING, GALV, 1-1/4" x 1"				
4	888-3029-10699PB	NIPPLE, TBE, GALV, 1" x CLOSED				
5	VB100	BALL VALVE, FULL PORT, 1" NPT				
6	888-2011-006PB	MUFFLER, BLOWDOWN, 1" MNPT AIR HOSE COUPLING, 2 LUG, 1" MALE		AIR HOSE COUPLINGS, 4 LUG, 1-1/4"	1	AIR HOSE COUPLINGS, 4 LUG, 1-1/2"
7	UM-100 888-3029-10699PB	NPT NIPPLE, TBE, GALV, 1" x CLOSED	UF-125 888-3029-10799PB	FEMALE NPT NIPPLE, TBE, GALV, 1-1/4" x CLOSED	UF-150 888-3029-10899PB	FEMALE NPT NIPPLE, TBE, GALV, 1-1/2" x CLOSED
8 9	VB100	BALL VALVE, FULL PORT, 1" NPT	VB125	BALL VALVE, FULL PORT, 1-1/4" NPT	VB150	BALL VALVE, FULL PORT, 1-1/2" NPT
0	888-1200-006PB	MOISTURE TRAP 1"	888-1200-007PB	MOISTURE TRAP 1-1/4"	888-1200-010PB	MOISTURE TRAP 1-1/2", BIG-GUN™
1	888-3031-31202PB	NIPPLE, HEX 1/4" MNPT x 1/4" MNPT				
2	VB025	BALL VALVE, FULL PORT, 1/4" NPT				
3	SB-2-IR	THD QUICK COUPLING, IRON, 1-1/2"	SB-1S-IR	THD CPLG, STD NPS, IRON, 1-1/4"	SB-3X-AL	THD QUICK COUPLING, ALUMINUM, 1-1/2", FULL PORT
4	888-4205-106PB	HOSE, INSERT SWIVEL, 1", INCLUDES GASKET	888-4205-107PB	HOSE, INSERT SWIVEL, 1-1/4", INCLUDES GASKET	888-4205-108PB	HOSE, INSERT SWIVEL, 1-1/2", INCLUDES GASKET
	888-4205-10699PB	HOSE, SWIVEL GASKET, 1"	888-4205-10799PB	HOSE, SWIVEL GASKET, 1-1/4"	888-4205-10899PB	HOSE, SWIVEL GASKET, 1-1/2"
5	888-4235-006PB	HOSE, CLAMP, DOUBLE BOLT, 1"	888-4235-007PB	HOSE, CLAMP, DOUBLE BOLT, 1-1/4"	888-4235-008PB	HOSE, CLAMP, DOUBLE BOLT, 1-1/2"
6	112-0100	HOSE, AIR, RED, NOMINAL 1" ID x 1-1/2" OD, WP 300 PSI	112-0114	HOSE, AIR, RED, NOMINAL 1-1/4" ID x 1-51/64" OD, WP 250 PSI	112-0112	HOSE, AIR, RED, NOMINAL 1-1/2" ID x 2-3/32" OD, WP 250 PSI
7*	888-2123-106PB	VALVE, AUTO AIR, 1", (NORMALLY CLOSED)	888-2123-107PB	VALVE, AUTO AIR, 1-1/4", (NORMALLY CLOSED)	888-2123-108PB-L	VALVE, AUTO AIR, 1-1/2" FULL FLOW, (NORMALLY CLOSED)
8	888-2014-300PB	VENT, 1/8"		,		,
9	888-3028-10711PB	NIPPLE, TBE, SCHEDULE 80, GALV, 1-1/4"	x 3"			
20	888-3013-10706PB	TEE, GALV, 1-1/4" x 1" x 1-1/4"	888-3011-107PB	TEE, GALV, 1-1/4"	888-3038-10807PB	TEE REDUCING, GALV, 1-1/2" x 1-1/2" x 1-1/4"
1	888-3031-30606PB	HEX NIPPLE, 1" x 1"	888-3031-30707PB	HEX NIPPLE, 1-1/4" x 1-1/4"	888-3031-30808PB	HEX NIPPLE, 1-1/2" x 1-1/2"
2	888-3029-10799PB	NIPPLE, TBE, GALV, 1-1/4" x CLOSED			888-3029-10899PB	NIPPLE, TBE, GALV, 1-1/2" x CLOSED
3	888-3013-10705PB	TEE, GALV, 90°, 1-1/4" x 3/4" x 1-1/4"			888-3013-10805PB	TEE, GALV, 90°, 1-1/2" x 3/4" x 1-1/2"
4	888-3000-107PB	ELBOW, GALV, 90°, 1-1/4" 888-3000-108PB ELBOW, GALV, 90°, 1-1/2"				
_					888-3000-108PB	ELBOW, GALV, 90°, 1-1/2"
_	888-3026-10502PB	BUSHING, GALV, 3/4" x 1/4"	4/4" ID 200 DCI		888-3000-108PB	ELBOW, GALV, 90°, 1-1/2°
6	888-4101-002PB	BUSHING, GALV, 3/4" x 1/4" HOSE, AIR, INSTA-GRIP, BLACK, NOMINAL	. 1/4" ID, 300 PSI		888-3000-108PB	JELBOW, GALV, 90°, 1-1/2°
6	888-4101-002PB 888-4203-50202PB	BUSHING, GALV, 3/4" x 1/4" HOSE, AIR, INSTA-GRIP, BLACK, NOMINAL SWIVEL 90°, 1/4"MNPT x 1/4"F	. 1/4" ID, 300 PSI		888-3000-108PB	JELBOW, GALV, 90°, 1-1/2°
6 7 8	888-4101-002PB 888-4203-50202PB 888-4200-30202PB	BUSHING, GALV, 3/4" x 1/4" HOSE, AIR, INSTA-GRIP, BLACK, NOMINAL SWIVEL 90°, 1/4"MNPT x 1/4"F HOSE, PUSH-ON INSERT 1/4" x 1/4" NPT	1/4" ID, 300 PSI		888-3000-108PB	ELBOW, GALV, 90°, 1-172°
6 7 8 9	888-4101-002PB 888-4203-50202PB	BUSHING, GALV, 3/4" x 1/4" HOSE, AIR, INSTA-GRIP, BLACK, NOMINAL SWIVEL 90°, 1/4"MNPT x 1/4"F	1/4" ID, 300 PSI		888-3000-108PB	ELBOW, GALV, 90°, 1-1/2°
6 7 8 9	888-4101-002PB 888-4203-50202PB 888-4200-30202PB 888-4203-50002PB	BUSHING, GALV, 3/4" x 1/4" HOSE, AIR, INSTA-GRIP, BLACK, NOMINAL SWIVEL 90", 1/4"MNPT x 1/4"F HOSE, PUSH-ON INSERT 1/4" x 1/4" NPT SWIVEL 90", 1/8" MNPT x 1/4" F	1/4" ID, 300 PSI		888-3000-108PB	ELBOW, GALV, 90°, 1-1/2°
6 7 8 9 0	888-4101-002PB 888-4203-50202PB 888-4200-30202PB 888-4203-50002PB 888-4201-50202PB 888-3031-30202PB 888-3011-102PB	BUSHING, GALV, 3/4" x 1/4" HOSE, AIR, INSTA-GRIP, BLACK, NOMINAL SWIVEL 90", 1/4"MNPT x 1/4" F HOSE, PUSH-ON INSERT 1/4" x 1/4" NPT SWIVEL 90", 1/8" MNPT x 1/4" F STRAIGHT SWIVEL, 1/4"MNPT x 1/4" F HEX NIPPLE 1/4" NPT x 1/4" W/BALL ST TEE, GALV, 1/4"			888-3000-108PB	ELBOW, GALV, 90°, 1-1/2°
6 7 8 9 0 1 2	888-4101-002PB 888-4203-50202PB 888-4200-30202PB 888-4203-50002PB 888-4201-50202PB 888-3031-30202PB 888-3011-102PB 888-2229-000PB	BUSHING, GALV, 3/4" x 1/4" HOSE, AIR, INSTA-GRIP, BLACK, NOMINAL SWIVEL 90", 1/4"MNPT x 1/4" F HOSE, PUSH-ON INSERT 1/4" x 1/4" NPT SWIVEL 90", 1/8" MNPT x 1/4" F STRAIGHT SWIVEL, 1/4"MNPT x 1/4" F HEX NIPPLE 1/4" NPT x 1/4" W/BALL ST TEE, GALV, 1/4" VALVE, CONTROL, PNEUMATIC (NORMAL)	LY CLOSED)		888-3000-108PB	ELBOW, GALV, 90°, 1-1/2°
6 7 8 9 0 1	888-4101-002PB 888-4203-50202PB 888-4200-30202PB 888-4203-50002PB 888-4201-50202PB 888-3031-30202PB 888-3011-102PB 888-2229-000PB 888-2229-000PB	BUSHING, GALV, 3/4" x 1/4" HOSE, AIR, INSTA-GRIP, BLACK, NOMINAL SWIVEL 90", 1/4"MNPT x 1/4" F HOSE, PUSH-ON INSERT 1/4" x 1/4" NPT SWIVEL 90", 1/8" MNPT x 1/4" F STRAIGHT SWIVEL, 1/4"MNPT x 1/4" F HEX NIPPLE 1/4" NPT x 1/4" W/BALL ST TEE, GALV, 1/4" VALVE, CONTROL, PNEUMATIC (NORMAL VALVE, CONTROL, PNEUMATIC, REPAIR K	LY CLOSED) IT, HEAVY DUTY		888-3000-108PB	ELBOW, GALV, 90°, 1-1/2°
6 7 8 9 0 1 1 2	888-4101-002PB 888-4203-50202PB 888-4200-3020PB 888-4200-3020PB 888-4201-50002PB 888-3011-102PB 888-2229-000PB 888-2229-000PB 888-2229-000PB	BUSHING, GALV, 3/4" x 1/4" HOSE, AIR, INSTA-GRIP, BLACK, NOMINAL SWIVEL 90", 1/4"MNPT x 1/4"F HOSE, PUSH-ON INSERT 1/4" x 1/4" NPT SWIVEL 90", 1/8" MNPT x 1/4" F STRAIGHT SWIVEL, 1/4"MNPT x 1/4"F HEX NIPPLE 1/4" NPT x 1/4" W/BALL ST TEE, GALV, 1/4" VALVE, CONTROL, PNEUMATIC, ROPMAL VALVE, CONTROL, PNEUMATIC, REPAIR K VALVE, CONTROL, PNEUMATIC, NORMAL	LY CLOSED) IIT, HEAVY DUTY LY OPEN)		888-3000-108PB	ELBOW, GALV, 90°, 1-1/2°
6 7 8 9 6 6 1 2 3	888-4101-002PB 888-4203-50202PB 888-4203-50202PB 888-4203-50002PB 888-4201-50202PB 888-301-30202PB 888-301-102PB 888-2229-000PB 888-2229-000PB 888-2229-000PB 888-2229-000PB	BUSHING, GALV, 3/4" x 1/4" HOSE, AIR, INSTA-GRIP, BLACK, NOMINAL SWIVEL 90", 1/4"MNPT x 1/4"F HOSE, PUSH-ON INSERT 1/4" x 1/4" NPT SWIVEL 90", 1/8" MNPT x 1/4" F STRAIGHT SWIVEL, 1/4"MNPT x 1/4" F STRAIGHT SWIVEL, 1/4"MNPT x 1/4" F HEX NIPPLE 1/4" NPT x 1/4" W/BALL ST TEE, GALV, 1/4" VALVE, CONTROL, PNEUMATIC (NORMAL VALVE, CONTROL, PNEUMATIC, REPAIR K VALVE, CONTROL, PNEUMATIC, REPAIR K VALVE, CONTROL, PNEUMATIC, REPAIR K	LY CLOSED) IIT, HEAVY DUTY LY OPEN)		888-3000-108PB	ELBOW, GALV, 90°, 1-1/2°
6 7 8 9 0 1 2 3	888-4101-002PB 888-4203-50202PB 888-4200-30202PB 888-4201-50002PB 888-4201-50202PB 888-3031-30202PB 888-3229-000PB 888-2229-0009PB 888-2229-0009PB 888-2229-0009PB 888-2229-0009PB	BUSHING, GALV, 3/4" x 1/4" HOSE, AIR, INSTA-GRIP, BLACK, NOMINAL SWIVEL 90", 1/4"MNPT x 1/4" F HOSE, PUSH-ON INSERT 1/4" x 1/4" NPT SWIVEL 90", 1/8" MNPT x 1/4" F STRAIGHT SWIVEL, 1/4"MNPT x 1/4" F STRAIGHT SWIVEL, 1/4"MNPT x 1/4" F HEX NIPPLE 1/4" NPT x 1/4" W/BALL ST TEE, GALV, 1/4" VALVE, CONTROL, PNEUMATIC, REPAIR K VALVE, CONTROL, PNEUMATIC, REPAIR K VALVE, CONTROL, PNEUMATIC, REPAIR K DUST ELIMINATOR, 1/4" MNPT	LY CLOSED) IIT, HEAVY DUTY LY OPEN)		888-3000-108PB	ELBOW, GALV, 90°, 1-1/2
6 7 8 9 0 1 2 3	888-4101-002PB 888-4203-50202PB 888-4203-50202PB 888-4203-50002PB 888-4201-50202PB 888-301-30202PB 888-301-102PB 888-2229-000PB 888-2229-000PB 888-2229-000PB 888-2229-000PB	BUSHING, GALV, 3/4" x 1/4" HOSE, AIR, INSTA-GRIP, BLACK, NOMINAL SWIVEL 90", 1/4"MNPT x 1/4"F HOSE, PUSH-ON INSERT 1/4" x 1/4" NPT SWIVEL 90", 1/8" MNPT x 1/4" F STRAIGHT SWIVEL, 1/4"MNPT x 1/4" F STRAIGHT SWIVEL, 1/4"MNPT x 1/4" F HEX NIPPLE 1/4" NPT x 1/4" W/BALL ST TEE, GALV, 1/4" VALVE, CONTROL, PNEUMATIC (NORMAL VALVE, CONTROL, PNEUMATIC, REPAIR K VALVE, CONTROL, PNEUMATIC, REPAIR K VALVE, CONTROL, PNEUMATIC, REPAIR K	LY CLOSED) IIT, HEAVY DUTY LY OPEN)		888-3000-108PB	ELBOW, GALV, 90°, 1-1/2°
66 77 88 99 60 61 62 63 66 67	888-4101-002PB 888-4203-50202PB 888-4200-30202PB 888-4201-50002PB 888-3031-30202PB 888-3031-30202PB 888-3011-102PB 888-2229-000PB 888-2229-0009PB 888-2229-0009PB 888-2229-0009PB 888-2219-0009PB 888-2013-402PB 888-3006-102PB	BUSHING, GALV, 3/4" x 1/4" HOSE, AIR, INSTA-GRIP, BLACK, NOMINAL SWIVEL 90", 1/4"MNPT x 1/4"F HOSE, PUSH-ON INSERT 1/4" x 1/4" NPT SWIVEL 90", 1/8" MNPT x 1/4" x 1/4" NPT SWIVEL 90", 1/8" MNPT x 1/4" Y HEX NIPPLE 1/4" MPT x 1/4" W/BALL ST TEE, GALV, 1/4" VALVE, CONTROL, PNEUMATIC, REPAIR K DUST ELIMINATOR, 1/4" MNPT ELBOW, STREET, 90", GALV, 1/4"	LY CLOSED) IIT, HEAVY DUTY LY OPEN)		888-3000-108PB	ELBOW, GALV, 90°, 1-1/2°
25 26 27 28 29 30 31 32 33 34 4 35 36 37 38 39	888-4101-002PB 888-4203-50202PB 888-4200-30202PB 888-4201-50002PB 888-3031-30202PB 888-3031-30202PB 888-3011-102PB 888-2229-000PB 888-2229-0009PB 888-2229-0009PB 888-2229-0009PB 888-223-4012PB 888-3006-102PB 888-4224-30102PB	BUSHING, GALV, 3/4" x 1/4" HOSE, AIR, INSTA-GRIP, BLACK, NOMINAL SWIVEL 90", 1/4"MNPT x 1/4"F HOSE, PUSH-ON INSERT 1/4" x 1/4" NPT SWIVEL 90", 1/8" MNPT x 1/4" x 1/4" NPT SWIVEL 90", 1/8" MNPT x 1/4" x 1/4" NPT STRAIGHT SWIVEL, 1/4"MNPT x 1/4"F HEX NIPPLE 1/4" NPT x 1/4" W/BALL ST TEE, GALV, 1/4" VALVE, CONTROL, PNEUMATIC, NORMAL VALVE, CONTROL, PNEUMATIC, REPAIR K VALVE, CONTROL, PNEUMATIC, REPAIR K USLYE, CONTROL, PNEUMATIC, REPAIR K DUST ELIMINATOR, 1/4" MNPT ELBOW, STREET, 90", GALV, 1/4" BRACKET, CONTROL VALVE BRASS SOCKET, 1/4" PLUG, 1/4"	LY CLOSED) IT, HEAVY DUTY LY OPEN) IT, HEAVY DUTY		888-3000-108PB	ELBOW, GALV, 90°, 1-1/2°
6 7 8 9 6 6 1 1 2 3 3 4 4 5 6 6 7 8 8 9	888-4101-002PB 888-4203-50202PB 888-4203-50202PB 888-4203-50002PB 888-301-50202PB 888-301-102PB 888-2229-000PB 888-2229-000PB 888-2229-000PB 888-2229-000PB 888-2239-000PB 888-2013-402PB 888-3013-402PB 888-3013-402PB 888-3013-402PB 888-3013-402PB 888-3013-402PB 888-3013-402PB 888-3013-402PB 888-3013-4002PB	BUSHING, GALV, 3/4" x 1/4" HOSE, AIR, INSTA-GRIP, BLACK, NOMINAL SWIVEL 90", 1/4"MNPT x 1/4"F HOSE, PUSH-ON INSERT 1/4" x 1/4" NPT SWIVEL 90", 1/8" MNPT x 1/4" F STRAIGHT SWIVEL, 1/4"MNPT x 1/4" F HEX NIPPLE 1/4" NPT x 1/4" W/BALL ST TEE, GALV, 1/4" VALVE, CONTROL, PNEUMATIC, (NORMAL VALVE, CONTROL, PNEUMATIC, REPAIR K VALVE, CONTROL, PNEUMATIC, REPAIR K UST ELIMINATOR, 1/4" MNPT ELBOW, STREET, 90", GALV, 1/4" BRACKET, CONTROL VALVE BRASS SOCKET, 1/4" HANDLE, CONTROL, PNEUMATIC (DEADM	LY CLOSED) IT, HEAVY DUTY LY OPEN) IT, HEAVY DUTY		888-3000-108PB	ELBOW, GALV, 90°, 1-1/2°
26 27 28 29 30 31 32 33 34 35 36 37	888-4101-002PB 888-4203-50020PB 888-4203-50002PB 888-4203-50002PB 888-4201-50202PB 888-3011-102PB 888-2229-000PB 888-2229-000PB 888-2229-0009PB 888-2229-0009PB 888-2013-402PB 888-306-102PB 888-4224-3002PB 888-4224-3002PB	BUSHING, GALV, 3/4" x 1/4" HOSE, AIR, INSTA-GRIP, BLACK, NOMINAL SWIVEL 90", 1/4"MNPT x 1/4" F HOSE, PUSH-ON INSERT 1/4" x 1/4" NPT SWIVEL 90", 1/8" MNPT x 1/4" F STRAIGHT SWIVEL, 1/4"MNPT x 1/4" F STRAIGHT SWIVEL, 1/4"MNPT x 1/4" F STRAIGHT SWIVEL, 1/4"MNPT x 1/4" F HEX NIPPLE 1/4" NPT x 1/4" W/BALL ST TEE, GALV, 1/4" VALVE, CONTROL, PNEUMATIC (NORMAL VALVE, CONTROL, PNEUMATIC (NORMAL VALVE, CONTROL, PNEUMATIC, REPAIR K DUST ELIMINATOR, 1/4" MNPT ELBOW, STREET, 90", GALV, 1/4" BRACKET, CONTROL VALVE BRASS SOCKET, 1/4" PLUG, 1/4" HANDLE, CONTROL, PNEUMATIC (DEADM HANDLE, CONTROL, PNEUMATIC (DEADM	LY CLOSED) IT, HEAVY DUTY LY OPEN) IT, HEAVY DUTY IT, HEAVY DUTY IAN CONTROL HANDI DMAN CONTROL HANDI	NDLE) (STANDARD INCLUDED HANDLE)	888-3000-108PB	ELBOW, GALV, 90°, 1-1/2°
26 27 28 29 30 31 32 33 34 35 36 37	888-4203-50202PB 888-4203-50202PB 888-4203-50202PB 888-4203-50002PB 888-4203-50002PB 888-4201-50202PB 888-3013-30202PB 888-2229-0009PB 888-223-002PB 888-2263-002PB 888-2263-002PB	BUSHING, GALV, 3/4" x 1/4" HOSE, AIR, INSTA-GRIP, BLACK, NOMINAL SWIVEL 90", 1/4"MNPT x 1/4"F HOSE, PUSH-ON INSERT 1/4" x 1/4" NPT SWIVEL 90", 1/8" MNPT x 1/4" F HEX NIPPLE 10", 1/4" MNPT x 1/4" F HEX NIPPLE 114" MNPT x 1/4" WIBALL ST TEE, GALV, 1/4" VALVE, CONTROL, PNEUMATIC, (NORMAL VALVE, CONTROL, PNEUMATIC, REPAIR K VALVE, CONTROL, PNEUMATIC, REPAIR K PUST ELIMINATOR, 1/4" MNPT ELBOW, STREET, 90", GALV, 1/4" BRACKET, CONTROL VALVE BRASS SOCKET, 1/4" PLUG, 1/4" HANDLE, CONTROL, PNEUMATIC (DEADM HANDLE, CONTROL, PNEUMATIC #3 (DEA	LY CLOSED) IT, HEAVY DUTY LY OPEN) IT, HEAVY DUTY IAN CONTROL HANDL DMAN CONTROL HAND DMAN CONTROL HAND DMAN CONTROL HAND	NDLE) (STANDARD INCLUDED HANDLE)	888-3000-108PB	ELBOW, GALV, 90°, 1-1/2°
66 7 8 9 60 61 22 3 4 4 5 66 7 8 9	888-4203-50202PB 888-4203-50202PB 888-4203-50202PB 888-4203-50002PB 888-4203-50002PB 888-3011-002PB 888-3011-002PB 888-2229-000PB 888-2229-000PB 888-2229-0009PB 888-2229-0009PB 888-2229-0009PB 888-2239-000PB 888-2013-402PB 888-424-30102PB 888-424-30102PB 888-4224-30102PB 888-42263-000PB 888-2263-000PB 888-2263-001PB	BUSHING, GALV, 3/4" x 1/4" HOSE, AIR, INSTA-GRIP, BLACK, NOMINAL SWIVEL 90", 1/4"MNPT x 1/4"F HOSE, PUSH-ON INSERT 1/4" x 1/4" NPT SWIVEL 90", 1/8" MNPT x 1/4" F HOSE, PUSH-ON INSERT 1/4" x 1/4" NPT SWIVEL 90", 1/8" MNPT x 1/4" F HEX NIPPLE 1/4" MPT x 1/4" W/BALL ST TEE, GALV, 1/4" VALVE, CONTROL, PNEUMATIC, NORMAL VALVE, CONTROL, PNEUMATIC, REPAIR K VALVE, CONTROL, PNEUMATIC, REPAIR K USH, CONTROL, PNEUMATIC, REPAIR K USH, CONTROL, PNEUMATIC, REPAIR K BUST ELIMINATOR, 1/4" MNPT ELBOW, STREET, 90", GALV, 1/4" BRACKET, CONTROL, VALVE BRASS SOCKET, 1/4" PHANDLE, CONTROL, PNEUMATIC (DEADM HANDLE, CONTROL, PNEUMATIC #2 (DEA HANDLE, CONTROL, PNEUMATIC #3 (DEA HANDLE, CONTROL, PNEUMATIC #3 (DEA HANDLE, CONTROL, PNEUMATIC #3 (DEA	LY CLOSED) IT, HEAVY DUTY LY OPEN) IT, HEAVY DUTY IAN CONTROL HANDL DMAN CONTROL HAN DMAN CONTROL HAN IVE CUTOFF SWITCH	NDLE) (STANDARD INCLUDED HANDLE) NDLE)	888-3000-108PB	ELBOW, GALV, 90°, 1-1/2°
26 27 28 29 30 31 32 33 34 35 36 37 38 39	888-4101-002PB 888-4203-50020PB 888-4203-50020PB 888-4203-50002PB 888-4201-50202PB 888-3031-3002PB 888-3011-102PB 888-2229-0009PB 888-2229-0009PB 888-2229-0009PB 888-2229-0009PB 888-2239-0009PB 888-2239-0009PB 888-2239-0009PB 888-243-002PB 888-424-30102PB 888-4224-30102PB 888-2263-000PB 888-2263-000PB 888-2263-001PB 888-2263-002PB 888-4100-50102PB	BUSHING, GALV, 3/4" x 1/4" HOSE, AIR, INSTA-GRIP, BLACK, NOMINAL SWIVEL 90", 1/4"MNPT x 1/4" F HOSE, PUSH-ON INSERT 1/4" x 1/4" NPT SWIVEL 90", 1/8" MNPT x 1/4" F STRAIGHT SWIVEL, 1/4"MNPT x 1/4" F STRAIGHT SWIVEL, 1/4"MNPT x 1/4" F HEX NIPPLE 1/4" NPT x 1/4" W/BALL ST TEE, GALV, 1/4" VALVE, CONTROL, PNEUMATIC (NORMAL VALVE, CONTROL, PNEUMATIC, REPAIR K VALVE, CONTROL, PNEUMATIC, REPAIR K UST ELIMINATOR, 1/4" MNPT ELBOW, STREET, 90", GALV, 1/4" BRACKET, CONTROL VALVE BRASS SOCKET, 1/4" PLUG, 1/4" HANDLE, CONTROL, PNEUMATIC (DEADM HANDLE, CONTROL, PNEUMATIC (2) GEA HANDLE, CONTROL, PNEUMATIC (2) GEA HANDLE, CONTROL, PNEUMATIC (2) GEA HANDLE, CONTROL, PNEUMATIC (3) GEA HOSE, TWINLINE ASSY 55' ACO W/ABRAS HOSE, TWINLINE ASSY 55' ACO W/ABRAS HOSE, TWINLINE ASSY 110' ACO W/ABRAS	LY CLOSED) IT, HEAVY DUTY LY OPEN) IT, HEAVY DUTY IAN CONTROL HANDL DMAN CONTROL HAN DMAN CONTROL HAN IVE CUTOFF SWITCH	NDLE) (STANDARD INCLUDED HANDLE) NDLE)	888-3000-108PB	ELBOW, GALV, 90°, 1-1/2°
66 77 88 99 60 61 62 63 64 89 99 11 22	888-4101-002PB 888-4203-50202PB 888-4203-5002PB 888-4203-50002PB 888-4203-50002PB 888-4201-50202PB 888-2013-0002PB 888-2229-000PB 888-2229-0009PB 888-223-000PB 888-40002PB 888-4224-30002PB 888-4224-30002PB 888-4263-000PB 888-4263-002PB 888-4100-50102PB 888-4100-50102PB 888-4100-50102PB	BUSHING, GALV, 3/4" x 1/4" HOSE, AIR, INSTA-GRIP, BLACK, NOMINAL SWIVEL 90", 1/4"MNPT x 1/4"F HOSE, PUSH-ON INSERT 1/4" x 1/4" NPT SWIVEL 90", 1/8" MNPT x 1/4" F HOSE, PUSH-ON INSERT 1/4" x 1/4" NPT SWIVEL 90", 1/8" MNPT x 1/4" F HEX NIPPLE 1/4" MPT x 1/4" W/BALL ST TEE, GALV, 1/4" VALVE, CONTROL, PNEUMATIC, NORMAL VALVE, CONTROL, PNEUMATIC, REPAIR K VALVE, CONTROL, PNEUMATIC, REPAIR K USH, CONTROL, PNEUMATIC, REPAIR K USH, CONTROL, PNEUMATIC, REPAIR K BUST ELIMINATOR, 1/4" MNPT ELBOW, STREET, 90", GALV, 1/4" BRACKET, CONTROL, VALVE BRASS SOCKET, 1/4" PHANDLE, CONTROL, PNEUMATIC (DEADM HANDLE, CONTROL, PNEUMATIC #2 (DEA HANDLE, CONTROL, PNEUMATIC #3 (DEA HANDLE, CONTROL, PNEUMATIC #3 (DEA HANDLE, CONTROL, PNEUMATIC #3 (DEA	LY CLOSED) IT, HEAVY DUTY LY OPEN) IT, HEAVY DUTY IAN CONTROL HANDL DMAN CONTROL HAN DMAN CONTROL HAN IVE CUTOFF SWITCH	NDLE) (STANDARD INCLUDED HANDLE) NDLE)	888-3000-108PB	ELBOW, GALV, 90°, 1-1/2°
66 77 8 9 9 0 11 22 3 3 4 4 8 9 9 7 8 9 9 1 1 1 2 1 1 1 1 1 1 1 1 1 1 1 1 1 1	888-4101-002PB 888-4203-50020PB 888-4203-50020PB 888-4203-50002PB 888-4201-50202PB 888-3031-3002PB 888-3011-102PB 888-2229-0009PB 888-2229-0009PB 888-2229-0009PB 888-2229-0009PB 888-2239-0009PB 888-2239-0009PB 888-2239-0009PB 888-243-002PB 888-424-30102PB 888-4224-30102PB 888-2263-000PB 888-2263-000PB 888-2263-001PB 888-2263-002PB 888-4100-50102PB	BUSHING, GALV, 3/4" x 1/4" HOSE, AIR, INSTA-GRIP, BLACK, NOMINAL SWIVEL 90", 1/4"MINPT x 1/4"F HOSE, PUSH-ON INSERT 1/4" x 1/4" NPT SWIVEL 90", 1/8" MINPT x 1/4" F HEX RIPPLE 1/4" MINPT x 1/4" WIBALL ST TEE, GALV, 1/4" VALVE, CONTROL, PNEUMATIC, (NORMAL VALVE, CONTROL, PNEUMATIC, (NORMAL VALVE, CONTROL, PNEUMATIC, REPAIR K VALVE, CONTROL, PNEUMATIC, REPAIR K VALVE, CONTROL, PNEUMATIC, REPAIR K DUST ELIMINATOR, 1/4" MINPT ELBOW, STREET, 90", GALV, 1/4" BRACKET, CONTROL VALVE BRASS SOCKET, 1/4" HANDLE, CONTROL, PNEUMATIC (DEADM HANDLE, CONTROL, PNEUMATIC #2 (DEA HANDLE, CONTROL, PNEUMATIC #3 (DEA HOSE, TWINLINE ASSY 55" ACO W/ABRAS HOSE, TWINLINE ASSY 55" ACO W/ABRAS HOSE, TWINLINE ASSY 10" ACO W/ABRAS VALVE, ABRASIVE CUTOFF (PNEU)	LY CLOSED) IT, HEAVY DUTY LY OPEN) IT, HEAVY DUTY IAN CONTROL HANDL DMAN CONTROL HAN DMAN CONTROL HAN IVE CUTOFF SWITCH	NDLE) (STANDARD INCLUDED HANDLE) NDLE)	888-3000-108PB	ELBOW, GALV, 90°, 1-1/2°
6 7 8 9 0 1 2 3 4 4 5 6 7 8 9 9	888-4101-002PB 888-4203-50202PB 888-4203-50202PB 888-4203-50002PB 888-4203-50002PB 888-4201-50202PB 888-3011-102PB 888-2229-000PB 888-2229-000PB 888-2229-0009PB 888-2229-0009PB 888-2229-0009PB 888-2239-000PB 888-2239-000	BUSHING, GALV, 3/4" x 1/4" HOSE, AIR, INSTA-GRIP, BLACK, NOMINAL SWIVEL 90", 1/4"MNPT x 1/4"F HOSE, PUSH-ON INSERT 1/4" x 1/4" NPT SWIVEL 90", 1/8" MNPT x 1/4" F HEX RIPPLE 1/4" MNPT x 1/4" F HEX RIPPLE 1/4" NPT x 1/4" W/BALL ST TEE, GALV, 1/4" VALVE, CONTROL, PNEUMATIC, REPAIR K VALVE, CONTROL, PNEUMATIC, REPAIR K VALVE, CONTROL, PNEUMATIC, REPAIR K USH CONTROL, PNEUMATIC, REPAIR K USH CONTROL, PNEUMATIC, REPAIR K USH CONTROL, PNEUMATIC, REPAIR K PUSH SELIMINATOR, 1/4" MNPT ELBOW, STREET, 90", GALV, 1/4" BRACKET, CONTROL, VALVE BRASS SOCKET, 1/4" HANDLE, CONTROL, PNEUMATIC #2 (DEA HANDLE, CONTROL, PNEUMATIC #3 (DEA HOSE, TWINLINE ASSY 110" ACO WABRAS HOSE, TWINLINE ASSY 110" ACO WABRAS VALVE, ABRASIVE CUTOFF (PNEU) TOGGLE SWITCH GUARD	LY CLOSED) IT, HEAVY DUTY LY OPEN) IAN CONTROL HANDL DMAN CONTROL HAP DMAN CONTROL HAP DMAN CONTROL HAP SIVE CUTOFF SWITCH	NDLE) (STANDARD INCLUDED HANDLE) NDLE)	888-3000-108PB	ELBOW, GALV, 90°, 1-1/2°
6 7 8 9 0 1 2 3 4 4 5 6 7 8 9 9	888-4101-002PB 888-4203-50020PB 888-4203-50020PB 888-4203-50002PB 888-4203-50002PB 888-4201-50202PB 888-3013-3020PB 888-2229-000PB 888-2229-000PB 888-2229-000PB 888-2229-000PB 888-2013-402PB 888-3006-102PB 888-4224-30002PB 888-4224-3000PB 888-223-000PB 888-223-000PB 888-225-000PB 888-225-010PB 888-2025-100PB 888-2025-100PB 888-2025-100PB 888-3025-5020PB	BUSHING, GALV, 3/4" x 1/4" HOSE, AIR, INSTA-GRIP, BLACK, NOMINAL SWIVEL 90", 1/4"MNPT x 1/4" F HOSE, PUSH-ON INSERT 1/4" x 1/4" NPT SWIVEL 90", 1/8" MNPT x 1/4" F STRAIGHT SWIVEL, 1/4"MNPT x 1/4" F STRAIGHT SWIVEL, 1/4"MNPT x 1/4" F HEX NIPPLE 1/4" NPT x 1/4" W/BALL ST TEE, GALV, 1/4" VALVE, CONTROL, PNEUMATIC, (NORMAL VALVE, CONTROL, PNEUMATIC, REPAIR K VALVE, CONTROL, PNEUMATIC, REPAIR K UST ELIMINATOR, 1/4" MNPT ELBOW, STREET, 90", GALV, 1/4" BRACKET, CONTROL VALVE BRASS SOCKET, 1/4" HANDLE, CONTROL, PNEUMATIC (DEADM HANDLE, CONTROL, PNEUMATIC #2 (DEA HANDLE, CONTROL, PNEUMATIC #3 (DEA HOSE, TWINILINE ASSY 55" ACO W/ABRAS HOSE, TWINILINE ASSY 55" ACO W/ABRAS HOSE, TWINILINE ASSY 110" ACO W/ABRAS	LY CLOSED) IT, HEAVY DUTY LY OPEN) IT, HEAVY DUTY IAN CONTROL HANDL DMAN CONTROL HAN DMAN CONTROL HAN IVE CUTOFF SWITCH SIVE CUTOFF SWITCH	NDLE) (STANDARD INCLUDED HANDLE) NDLE) H	888-3000-108PB	ELBOW, GALV, 90°, 1-1/2°
6 7 8 9 0 1 1 2 3 3 4 4 5 5 5 6 6 7 6 6 7 6 6 7 6 6 7 6 6 7 6 7	888-4101-002PB 888-4203-50202PB 888-4203-50202PB 888-4203-50002PB 888-4201-50202PB 888-3031-30202PB 888-3011-102PB 888-2229-000PB 888-2229-000PB 888-2229-0009PB 888-2229-0009PB 888-2229-0009PB 888-2239-000PB 888-2013-402PB 888-7033-002PB 888-4224-30102PB 888-4224-30102PB 888-4224-30102PB 888-4224-30102PB 888-4224-3010PB 888-2263-001PB 888-2263-001PB 888-2263-001PB 888-225-10001PB 888-2025-01001PB 888-2025-01001PB 888-2229-301PB 888-2229-301PB 888-2229-301PB	BUSHING, GALV, 3/4" x 1/4" HOSE, AIR, INSTA-GRIP, BLACK, NOMINAL SWIVEL 90", 1/4"MNPT x 1/4"F HOSE, PUSH-ON INSERT 1/4" x 1/4" NPT SWIVEL 90", 1/8" MNPT x 1/4" F HOSE, PUSH-ON INSERT 1/4" x 1/4" NPT SWIVEL 90", 1/8" MNPT x 1/4" F HEX NIPPLE 1/4" MPT x 1/4" W/BALL ST TEE, GALV, 1/4" VALVE, CONTROL, PNEUMATIC, REPAIR K VALVE, CONTROL, PNEUMATIC (BEADIR 1/4" NPT ELBOW, STREET, 90", GALV, 1/4" BRASS SOCKET, 1/4" PHANDLE, CONTROL, PNEUMATIC #2 (DEA HANDLE, CONTROL, PNEUMATIC #3 (DEA HOSE, TWINLINE ASSY 55" ACO W/ABRAS HOSE, TWINLINE ASSY 110" ACO W/ABRAS VALVE, ABRASIVE GUARD BUSHING, PLATED 1/4" x 1/8"NPT VALVE, CONTROL, KNOB OPERATED 3W/2 VALVE, CONTROL, KNOB OPERATED 3W/2 VALVE, CONTROL, ASSEMBLY, V HOSE, TWINLINE CONTROL, ASSEMBLY, V	LY CLOSED) IT, HEAVY DUTY LY OPEN) IT, HEAVY DUTY LIT, HEAVY DUTY IAN CONTROL HANDL DMAN CONTROL HAN DMAN CONTROL HAN IVE CUTOFF SWITCH SIVE CUTOFF SWITCH P P, REPAIR KIT, HEAVY FELVYEL WIBLACK STI	NDLE) (STANDARD INCLUDED HANDLE) NDLE) H / DUTY RIPE, NOMINAL 3/16" ID x 55'	888-3000-108PB	ELBOW, GALV, 90°, 1-1/2°
6 7 8 9 9 0 1 1 2 3 4 4 1 1 2 3 4 4 5 6 6	888-4101-002PB 888-4203-50020PB 888-4203-50020PB 888-4203-50002PB 888-4203-50002PB 888-4201-50202PB 888-4201-50202PB 888-2229-000PB 888-2229-000PB 888-2229-0009PB 888-2229-0009PB 888-2229-0009PB 888-2239-010PB 888-2239-010PB 888-424-30102PB 888-424-30102PB 888-223-000PB 888-223-000PB 888-223-000PB 888-225-010PB 888-205-100PB 888-205-100PB 888-205-100PB 888-229-301PB 888-229-301PB 888-229-301PB	BUSHING, GALV, 3/4" x 1/4" HOSE, AIR, INSTA-GRIP, BLACK, NOMINAL SWIVEL 90", 1/4"MNPT x 1/4" F HOSE, PUSH-ON INSERT 1/4" x 1/4" NPT SWIVEL 90", 1/8" MNPT x 1/4" F HOSE, PUSH-ON INSERT 1/4" x 1/4" NPT SWIVEL 90", 1/8" MNPT x 1/4" F STRAIGHT SWIVEL, 1/4"MNPT x 1/4" F HEX NIPPLE 1/4" NPT x 1/4" W/BALL ST TEE, GALV, 1/4" VALVE, CONTROL, PNEUMATIC (NORMAL VALVE, CONTROL, PNEUMATIC, REPAIR K VALVE, CONTROL, PNEUMATIC, REPAIR K USE, CONTROL, PNEUMATIC, REPAIR K DUST ELIMINATOR, 1/4" MNPT ELBOW, STREET, 90", GALV, 1/4" BRACKET, CONTROL, PNEUMATIC (DEADM HANDLE, CONTROL, PNEUMATIC #2 (DEA HANDLE, CONTROL, PNEUMATIC #2 (DEA HANDLE, CONTROL, PNEUMATIC #3 (DEA HANDLE, PNEUMATIC, PNEUMATIC #3 (DEA HANDLE, PNEUMATIC, PNEUMATIC, PNEUMATIC, PNEUMATIC, PNEUM	LY CLOSED) IT, HEAVY DUTY LY OPEN) IT, HEAVY DUTY LIT, HEAVY DUTY IAN CONTROL HANDL DMAN CONTROL HAN DMAN CONTROL HAN IVE CUTOFF SWITCH SIVE CUTOFF SWITCH P P, REPAIR KIT, HEAVY FELVYEL WIBLACK STI	NDLE) (STANDARD INCLUDED HANDLE) NDLE) H / DUTY RIPE, NOMINAL 3/16" ID x 55'	888-3000-108PB	ELBOW, GALV, 90°, 1-1/2°
6 7 8 9 0 1 1 2 3 4 5 6 7 8 9 9 1 1 2 3 4 4 5 6 7 7 8 7 7 8 7 8 7 8 7 8 7 8 7 8 7 8 7	888-4101-002PB 888-4203-5002PB 888-4203-5002PB 888-4203-50002PB 888-4203-50002PB 888-4201-50202PB 888-2015-5002PB 888-229-000PB 888-2229-0009PB 888-2229-0009PB 888-2229-0009PB 888-2229-0009PB 888-2229-0009PB 888-2229-0009PB 888-2239-000PB 888-2239-000PB 888-2239-000PB 888-2239-000PB 888-424-30002PB 888-424-30002PB 888-4224-30002PB 888-4225-3001PB 888-2263-002PB 888-2263-001PB 888-2025-10001PB	BUSHING, GALV, 3/4" x 1/4" HOSE, AIR, INSTA-GRIP, BLACK, NOMINAL SWIVEL 90", 1/4"MNPT x 1/4"F HOSE, PUSH-ON INSERT 1/4" x 1/4" NPT SWIVEL 90", 1/8" MNPT x 1/4" x 1/4" NPT SWIVEL 90", 1/8" MNPT x 1/4" x 1/4" NPT SWIVEL 90", 1/8" MNPT x 1/4" x 1/4"F HEX NIPPLE 1/4" MPT x 1/4" W/BALL ST TEE, GALV, 1/4" VALVE, CONTROL, PNEUMATIC, (NORMAL VALVE, CONTROL, PNEUMATIC, REPAIR K VALVE, CONTROL, PNEUMATIC, REPAIR K VALVE, CONTROL, PNEUMATIC, REPAIR K DUST ELIMINATOR, 1/4" MNPT ELBOW, STREET, 90", GALV, 1/4" BRACKET, CONTROL, PNEUMATIC (DEADM HANDLE, CONTROL, PNEUMATIC (DEADM HANDLE, CONTROL, PNEUMATIC #2 (DEA HANDLE, CONTROL, PNEUMATIC #2 (DEA HANDLE, CONTROL, PNEUMATIC #3 (DEA HOSE, TWINLINE ASSY 55" ACO W/ABRAS HOSE, TWINLINE ASSY 51" ACO W/ABRAS HOSE, TWINLINE ASSY 10" ACO W/ABRAS VALVE, ABRASIVE CUTOFF (PNEU) TOGGLE SWITCH GUARD BUSHING, PLATED 1/4" x 1/8"NPT VALVE, CONTROL, KNOB OPERATED 3W2 HOSE, TWINLINE CONTROL, ASSEMBLY, N HOSE, TWINLINE CONTROL, ASSEMBLY, N HOSE, TWINLINE CONTROL, ASSEMBLY, N HOSE, TWINLINE, SEZ 1/4" 90 MICRON	LY CLOSED) IT, HEAVY DUTY LY OPEN) IT, HEAVY DUTY LIT, HEAVY DUTY IAN CONTROL HANDL DMAN CONTROL HAN DMAN CONTROL HAN IVE CUTOFF SWITCH SIVE CUTOFF SWITCH P P, REPAIR KIT, HEAVY FELVYEL WIBLACK STI	NDLE) (STANDARD INCLUDED HANDLE) NDLE) H / DUTY RIPE, NOMINAL 3/16" ID x 55'		
6 7 8 9 0 1 2 3 4 5 6 7 8 9 9 1 2 3 4 1 2 3 4 7 8 8 9 9 7 8 8 8 9 8 8 9 8 8 9 8 9 8 8 8 9 8 8 8 8 9 8 8 8 8 8 8 9 8 8 8 8 8 8 8 8 8 8 8 8 8 8 8 8 8 8 8 8	888-401-002PB 888-4203-5002PB 888-4203-5002PB 888-4203-5002PB 888-4203-5002PB 888-3031-3020PB 888-3011-102PB 888-2229-000PB 888-2229-000PB 888-2229-000PB 888-2229-000PB 888-2239-000PB 888-213-402PB 888-2239-000PB 888-203-002PB 888-203-002PB 888-223-0002PB 888-223-0002PB 888-2263-001PB 888-2263-001PB 888-2263-001PB 888-2263-001PB 888-2253-001PB	BUSHING, GALV, 3/4" x 1/4" HOSE, AIR, INSTA-GRIP, BLACK, NOMINAL SWIVEL 90", 1/4"MNPT x 1/4"F HOSE, PUSH-ON INSERT 1/4" x 1/4" NPT SWIVEL 90", 1/8" MNPT x 1/4" F HOSE, PUSH-ON INSERT 1/4" x 1/4" NPT SWIVEL 90", 1/8" MNPT x 1/4" Y STRAIGHT SWIVEL, 1/4"MNPT x 1/4"F HEX NIPPLE 1/4" NPT x 1/4" W/BALL ST TEE, GALV, 1/4" VALVE, CONTROL, PNEUMATIC, REPAIR K USIST ELIMINATOR, 1/4" MNPT ELBOW, STREET, 90", GALV, 1/4" BRACKET, CONTROL, PNEUMATIC (DEADM HANDLE, CONTROL, PNEUMATIC #2 (DEA HANDLE, CONTROL, PNEUMATIC #2 (DEA HANDLE, CONTROL, PNEUMATIC #3 (DEA HANDLE, CONTROL, NEUMATIC #3 (DEA HANDLE, CONTROL, NEUMATIC #3 (DEA HANDLE, CONTROL, NEUMATIC #3 (DEA HOSE, TWINLINE ASSY 110" ACO WABRAS HOSE, TWINLINE ASSY 110" ACO WABRAS HOSE, TWINLINE KNOB OPERATED 3W2 VALVE, CONTROL, KNOB OPERATED 3W2 VALVE, CONTROL, KNOB OPERATED 3W2 HOSE, TWINLINE CONTROL, ASSEMBLY, Y STRAINER, BRZ 1/4" 90 MIGRON HOSE, PUSH-ON INSERT 1/4" x 1/8" NPT	LY CLOSED) JT, HEAVY DUTY LY OPEN) JT, HEAVY DUTY JAN CONTROL HANDL DMAN CONTROL HAN DMAN CONTROL HAN JOHN CONTROL P P, REPAIR KIT, HEAVY JELYYEL W/BLACK STI JELYYEL W/BLACK STI	NDLE) (STANDARD INCLUDED HANDLE) NDLE) H / DUTY RIPE, NOMINAL 3/16" ID x 55' RIPE, NOMINAL 3/16" ID x 110'	888-4200-30202PB	HOSE, PUSH-ON INSERT 1/4" x 1/4" N
6 7 8 9 0 1 2 3 4 5 6 7 8 9 9 1 1 2 3 4 4 5 6 7 8 9 9 9 1 1 1 1 1 1 1 1 1 1 1 1 1 1 1 1	888-4101-002PB 888-4203-50020PB 888-4203-50020PB 888-4203-50002PB 888-4201-50202PB 888-3031-3002PB 888-3031-3020PB 888-2229-000PB 888-2229-0009PB 888-2229-0009PB 888-2229-0009PB 888-2239-000PB 888-2239-000PB 888-2239-000PB 888-2243-0002PB 888-2243-0002PB 888-2243-000PB 888-2243-000PB 888-2253-000PB 888-2253-001PB 888-2253-001PB 888-2055-010PB	BUSHING, GALV, 3/4" x 1/4" HOSE, AIR, INSTA-GRIP, BLACK, NOMINAL SWIVEL 90", 1/4"MNPT x 1/4" F HOSE, PUSH-ON INSERT 1/4" x 1/4" NPT SWIVEL 90", 1/8" MNPT x 1/4" F STRAIGHT SWIVEL, 1/4"MNPT x 1/4" F STRAIGHT SWIVEL, 1/4"MNPT x 1/4" F STRAIGHT SWIVEL, 1/4"MNPT x 1/4" F HEX NIPPLE 1/4" NPT x 1/4" W/BALL ST TEE, GALV, 1/4" VALVE, CONTROL, PNEUMATIC, (NORMAL VALVE, CONTROL, PNEUMATIC, REPAIR K VALVE, CONTROL, PNEUMATIC, REPAIR K VALVE, CONTROL, PNEUMATIC, REPAIR K DUST ELIMINATOR, 1/4" MNPT ELBOW, STREET, 90", GALV, 1/4" BRACKET, CONTROL, PNEUMATIC (DEADM HANDLE, CONTROL, PNEUMATIC #2 (DEA HANDLE, CONTROL, PNEUMATIC #3 (DEA HOSE, TWINLINE ASSY 55' ACO W/ABRAS HOSE, TWINLINE ASSY 55' ACO W/ABRAS HOSE, TWINLINE ASSY 55' ACO W/ABRAS HOSE, TWINLINE ASSY 110' ACO W/ABRAS HOSE, TWINLINE ASSY 110' ACO W/ABRAS HOSE, TWINLINE ASSY 110' ACO W/ABRAS HOSE, TWINLINE ASSY 55' MCO W/ABRAS HOSE, TWINLINE ASSY 55' MCO W/ABRAS HOSE, TWINLINE ASSY 110' ACO W/ABRAS HOSE, TWINLINE CONTROL, RNDE OPERATED 3W2 VALVE, CONTROL, KNOB OPERATED 3W2 VALVE, CONTROL, ASSEMBLY, V STRAINER, BR 2" 4" 90 MICRON HOSE, PUSH-ON INSERT 1/4" x 1/8" NPT STRAIGHT SWIVEL, 1/8" MNPT X 1/8" PT	LY CLOSED) JT, HEAVY DUTY LY OPEN) JT, HEAVY DUTY JAN CONTROL HANDL DMAN CONTROL HAN DMAN CONTROL HAN JOHN CONTROL P P, REPAIR KIT, HEAVY JELYYEL W/BLACK STI JELYYEL W/BLACK STI	NDLE) (STANDARD INCLUDED HANDLE) NDLE) H / DUTY RIPE, NOMINAL 3/16" ID x 55'		HOSE, PUSH-ON INSERT 1/4" x 1/4" N
6 7 8 9 0 1 1 2 3 4 4 5 6 7 8 9 9 1 1 2 3 4 4 5 6 6 7 7 8 8 9 9 1 8 9 1 8 1 8 9 1 8 1 8 1 8 1 8	888-4101-002PB 888-4203-50020PB 888-4203-50020PB 888-4203-50002PB 888-4203-50002PB 888-3013-3020PB 888-3013-3020PB 888-2229-000PB 888-2229-000PB 888-2229-000PB 888-2229-000PB 888-2013-402PB 888-2013-402PB 888-3006-102PB 888-4224-30002PB 888-4224-3000PB 888-2263-000PB 888-2263-001PB 888-2263-002PB 888-2263-002PB 888-205-1001PB 888-205-1001PB 888-205-1001PB 888-205-1001PB 888-205-50200PB 888-205-50200PB 888-205-50200PB 888-205-50200PB 888-205-50200PB 888-205-50200PB 888-205-50200PB 888-205-50200PB 888-205-50200PB	BUSHING, GALV, 3/4" x 1/4" HOSE, AIR, INSTA-GRIP, BLACK, NOMINAL SWIVEL 90", 1/4"MNPT x 1/4"F HOSE, PUSH-ON INSERT 1/4" x 1/4" NPT SWIVEL 90", 1/8"MNPT x 1/4" F HOSE, PUSH-ON INSERT 1/4" x 1/4" NPT SWIVEL 90", 1/8" MNPT x 1/4" Y STRAIGHT SWIVEL, 1/4"MNPT x 1/4"F HEX NIPPLE 1/4" NPT x 1/4" W/BALL ST TEE, GALV, 1/4" VALVE, CONTROL, PNEUMATIC (NORMAL VALVE, CONTROL, PNEUMATIC, REPAIR K VALVE, CONTROL, PNEUMATIC, REPAIR K VALVE, CONTROL, PNEUMATIC, REPAIR K DUST ELIMINATOR, 1/4" MNPT ELBOW, STREET, 90", GALV, 1/4" BRAGKET, CONTROL, PNEUMATIC (DEADM HANDLE, CONTROL, PNEUMATIC #2 (DEA HANDLE, CONTROL, PNEUMATIC #2 (DEA HANDLE, CONTROL, PNEUMATIC #2 (DEA HOSE, TWINLINE ASSY 55' ACO W/ABRAS VALVE, ABRASIVE CUTOFF (PNEU) TOGGLE SWITCH GUARD BUSHING, PLATED 1/4" x 1/8" NPT VALVE, CONTROL, KNOB OPERATED 3W2 VALVE, CONTROL	LY CLOSED) JT, HEAVY DUTY LY OPEN) JT, HEAVY DUTY JAN CONTROL HANDL DMAN CONTROL HAN DMAN CONTROL HAN JOHN CONTROL P P, REPAIR KIT, HEAVY JELYYEL W/BLACK STI JELYYEL W/BLACK STI	NDLE) (STANDARD INCLUDED HANDLE) NDLE) H / DUTY RIPE, NOMINAL 3/16" ID x 55' RIPE, NOMINAL 3/16" ID x 110'	888-4200-30202PB	HOSE, PUSH-ON INSERT 1/4" x 1/4" N
6 7 8 9 0 1 2 3 4 5 6 7 8 9 0 1 2 3 4 4 5 6 7 7 8 9 9 1 7 8 9 9 1 7 8 9 1 8 9 1 8 9 1 8 9 1 8 9 1 8 9 1 8 1 8	888-4203-50020PB 888-4203-50020PB 888-4203-50020PB 888-4203-50020PB 888-4203-50002PB 888-3031-30202PB 888-3031-3020PB 888-2229-000PB 888-2229-000PB 888-2229-000PB 888-2229-000PB 888-2239-000PB	BUSHING, GALV, 3/4" x 1/4" HOSE, AIR, INSTA-GRIP, BLACK, NOMINAL SWIVEL 90", 1/4"MNPT x 1/4"F HOSE, PUSH-ON INSERT 1/4" x 1/4" NPT SWIVEL 90", 1/8"MNPT x 1/4" F HOSE, PUSH-ON INSERT 1/4" x 1/4" NPT SWIVEL 90", 1/8" MNPT x 1/4" Y SWIVEL 90", 1/8" MNPT x 1/4" Y HEX NIPPLE 1/4" NPT x 1/4" W/BALL ST TEE, GALV, 1/4" VALVE, CONTROL, PNEUMATIC, REPAIR K USET ELIMINATOR, 1/4" MNPT ELBOW, STREET, 90", GALV, 1/4" BRACKET, CONTROL, PNEUMATIC (DEADM HANDLE, CONTROL, PNEUMATIC 3 (DEA HOSE, TWINLINE ASSY 15" ACO W/ABRAS HOSE, TWINLINE ASSY 110" ACO W/ABRAS HOSE, TWINLINE ASSY 110" ACO W/ABRAS HOSE, TWINLINE ASSY 110" ACO W/ABRAS HOSE, TWINLINE CONTROL, ASSEMBLY, Y STRAINER, BRZ 1/4" 90 MICRON HOSE, TWINLINE CONTROL, ASSEMBLY, Y STRAINER, BRZ 1/4" 90 MICRON HOSE, PUSH-ON INSERT 1/4" x 1/8" NPT STRAI/EH, SRZ 1/4" 90 MICRON HOSE, PUSH-ON INSERT 1/4" x 1/8" NPT	LY CLOSED) IT, HEAVY DUTY LY OPEN) IT, HEAVY DUTY IAN CONTROL HANDL DMAN CONTROL HAN DMAN CONTROL HAN IVE CUTOFF SWITCH SIVE CUTOFF SWITCH P P, REPAIR KIT, HEAVY YEL WBLACK STI YEL/YEL WBLACK STI YEL/YEL WBLACK STI	NDLE) (STANDARD INCLUDED HANDLE) NDLE) H / DUTY RIPE, NOMINAL 3/16" ID x 55' RIPE, NOMINAL 3/16" ID x 110'	888-4200-30202PB	HOSE, PUSH-ON INSERT 1/4" x 1/4" N STRAIGHT SWIVEL, 1/4"MNPT x 1/4"F
66 77 88 99 00 11 12 22 33 44 44 45 55 66 66 77 78 88 99 99 10 11 11 12 12 13 14 14 15 15 15 15 15 15 15 15 15 15	888-401-002PB 888-4203-5002PB 888-4203-5002PB 888-4203-50002PB 888-4201-5020PB 888-301-102PB 888-301-102PB 888-229-000PB 888-229-0009PB 888-229-0009PB 888-229-0009PB 888-213-402PB 888-229-010PB 888-205-010PB 888-205-010PB 888-205-010PB 888-209-019PB 888-209-019PB 888-229-019PB 888-229-019PB 888-229-019PB 888-229-019PB 888-229-009PB 888-209-009PB 888-209-000PB	BUSHING, GALV, 3/4" x 1/4" HOSE, AIR, INSTA-GRIP, BLACK, NOMINAL SWIVEL 90", 1/4"MNPT x 1/4"F HOSE, PUSH-ON INSERT 1/4" x 1/4" NPT SWIVEL 90", 1/8" MNPT x 1/4" F HOSE, PUSH-ON INSERT 1/4" x 1/4" NPT SWIVEL 90", 1/8" MNPT x 1/4" F HEX NIPPLE 1/4" MNPT x 1/4" F HEX NIPPLE 1/4" NPT x 1/4" W/BALL ST TEE, GALV, 1/4" VALVE, CONTROL, PNEUMATIC, (NORMAL VALVE, CONTROL, PNEUMATIC, REPAIR K UST ELIMINATOR, 1/4" MNPT ELBOW, STREET, 90", GALV, 1/4" BRACKET, CONTROL, VALVE BRASS SOCKET, 1/4" PHANDLE, CONTROL, PNEUMATIC (DEADM HANDLE, CONTROL, PNEUMATIC #2 (DEA HANDLE, CONTROL, PNEUMATIC #3 (DEA HOSE, TWINLINE ASSY 55" ACO W/ABRAS HOSE, TWINLINE ASSY 55" ACO W/ABRAS HOSE, TWINLINE ASSY 110" ACO W/ABRAS HOSE, TWINLINE CONTROL, ASSEMBLY, 14" VALVE, CONTROL, KNOB OPERATED 3W2 ALVE, CONTROL, KNOB OPERATED 3W2 ALVE, CONTROL, KNOB OPERATED 3W2 HOSE, TWINLINE CONTROL, ASSEMBLY, 14" HOSE, PUSH-ON INSERT 1/4" x 1/8" NPT STRAIGHT SWIVEL, 1/8" MNPT X 1/8" F SWIVEL 90", 1/8" MNPT X 1/8" F SWIVEL 90", 1/8" MNPT X 1/8" F SWIVEL, TIME, CHEOULE 80, GALV, 1-1/4"	LY CLOSED) IT, HEAVY DUTY LY OPEN) IT, HEAVY DUTY IAN CONTROL HANDL DMAN CONTROL HAN DMAN CONTROL HAN IVE CUTOFF SWITCH SIVE CUTOFF SWITCH P P, REPAIR KIT, HEAVY YEL WBLACK STI YEL/YEL WBLACK STI YEL/YEL WBLACK STI	NDLE) (STANDARD INCLUDED HANDLE) NDLE) H / DUTY RIPE, NOMINAL 3/16" ID x 55' RIPE, NOMINAL 3/16" ID x 110'	888-4200-30202PB 888-4201-50202PB	HOSE, PUSH-ON INSERT 1/4" x 1/4" NOT USED
66 77 88 99 00 11 12 23 33 44 44 45 55 66 66 77 77 88 99 99 10 11 12 12 13 13 13 13 13 13 13 14 15 15 15 15 15 15 15 15 15 15	888-401-002PB 888-4203-5002PB 888-4203-5002PB 888-4203-50002PB 888-4201-5020PB 888-301-102PB 888-301-102PB 888-229-000PB 888-229-0009PB 888-229-0009PB 888-229-0009PB 888-213-402PB 888-229-010PB 888-205-010PB 888-205-010PB 888-205-010PB 888-209-019PB 888-209-019PB 888-229-019PB 888-229-019PB 888-229-019PB 888-229-019PB 888-229-009PB 888-209-009PB 888-209-000PB	BUSHING, GALV, 3/4" x 1/4" HOSE, AIR, INSTA-GRIP, BLACK, NOMINAL SWIVEL 90", 1/4"MNPT x 1/4"F HOSE, PUSH-ON INSERT 1/4" x 1/4" NPT SWIVEL 90", 1/8" MNPT x 1/4" F HOSE, PUSH-ON INSERT 1/4" x 1/4" NPT SWIVEL 90", 1/8" MNPT x 1/4" F HEX NIPPLE 1/4" MNPT x 1/4" W/BALL ST TEE, GALV, 1/4" VALVE, CONTROL, PNEUMATIC, (NORMAL VALVE, CONTROL, PNEUMATIC, REPAIR K PUSH CONTROL, PNEUMATIC (DEADN HANDLE, CONTROL, PNEUMATIC (DEADN HANDLE, CONTROL, PNEUMATIC #2 (DEA HANDLE, CONTROL, PNEUMATIC #3 (DEA HANDLE, CONTROL, PNEUMATIC #3 (DEA HOSE, TWINLINE ASSY 55" ACO W/ABRAS HOSE, TWINLINE ASSY 55" ACO W/ABRAS HOSE, TWINLINE ASSY 110" ACO W/ABRAS HOSE, TWINLINE CONTROL, ASSEMBLY, 1 HOSE, DESTANDANCE ON TROL, ASSEMBLY, 1 HOSE, TWINLINE CONTROL, ASSEMBLY, 1 HOSE, TWINLINE CONTROL, ASSEMBLY, 1 HOSE, TWINLINE CONTROL, ASSEMBLY, 1 STRAINER, BRZ 1/4" 90 MICRON HOSE, PUSH-ON INSERT 1/4" x 1/8" NPT STRAIGHT SWIVEL, 1/8" MNPT X 1/8" F SWIVEL 90", 1/8" MNPT X 1/8" F SWIVEL 90", 1/8" MNPT X 1/8" F SWIVEL, TBE, SCHEDULE 80, GALV, 1-1/4" NIPPLE, TBE, SCHEDULE 80, GALV, 1-1/4"	LY CLOSED) IIT, HEAVY DUTY LY OPEN) IIT, HEAVY DUTY LY OPEN) IIT, HEAVY DUTY IIAN CONTROL HANDI DMAN CONTROL HAN DMAN CONTROL HAN DMAN CONTROL HAN IVE CUTOFF SWITCH SIVE CUTOFF SWITCH P. P. REPAIR KIT, HEAVY I/EL/YEL W/BLACK STI 888-4203-50002PB	NDLE) (STANDARD INCLUDED HANDLE) NDLE) H / DUTY RIPE, NOMINAL 3/16" ID x 55' RIPE, NOMINAL 3/16" ID x 110'	888-4200-30202PB 888-4201-50202PB	HOSE, PUSH-ON INSERT 1/4" x 1/4" N STRAIGHT SWIVEL, 1/4"MNPT x 1/4"F NOT USED NIPPLE, TBE, GALV, 1-1/2" x 4" NIPPLE, TBE, SCHEDULE 80, GALV,
26 27 28 29 30 31 32 33 34 35 36 37	888-401-002PB 888-4203-5002PB 888-4203-5002PB 888-4203-50002PB 888-4201-5020PB 888-301-102PB 888-301-102PB 888-229-000PB 888-229-0009PB 888-229-0009PB 888-229-0009PB 888-213-402PB 888-229-010PB 888-205-010PB 888-205-010PB 888-205-010PB 888-209-019PB 888-209-019PB 888-229-019PB 888-229-019PB 888-229-019PB 888-229-019PB 888-229-009PB 888-209-009PB 888-209-000PB	BUSHING, GALV, 3/4" x 1/4" HOSE, AIR, INSTA-GRIP, BLACK, NOMINAL SWIVEL 90", 1/4"MNPT x 1/4"F HOSE, PUSH-ON INSERT 1/4" x 1/4" NPT SWIVEL 90", 1/8" MNPT x 1/4" F HOSE, PUSH-ON INSERT 1/4" x 1/4" NPT SWIVEL 90", 1/8" MNPT x 1/4" F HEX NIPPLE 1/4" MNPT x 1/4" F HEX NIPPLE 1/4" NPT x 1/4" W/BALL ST TEE, GALV, 1/4" VALVE, CONTROL, PNEUMATIC, (NORMAL VALVE, CONTROL, PNEUMATIC, REPAIR K UST ELIMINATOR, 1/4" MNPT ELBOW, STREET, 90", GALV, 1/4" BRACKET, CONTROL, VALVE BRASS SOCKET, 1/4" PHANDLE, CONTROL, PNEUMATIC (DEADM HANDLE, CONTROL, PNEUMATIC #2 (DEA HANDLE, CONTROL, PNEUMATIC #3 (DEA HOSE, TWINLINE ASSY 55" ACO W/ABRAS HOSE, TWINLINE ASSY 55" ACO W/ABRAS HOSE, TWINLINE ASSY 110" ACO W/ABRAS HOSE, TWINLINE CONTROL, ASSEMBLY, 14" VALVE, CONTROL, KNOB OPERATED 3W2 ALVE, CONTROL, KNOB OPERATED 3W2 ALVE, CONTROL, KNOB OPERATED 3W2 HOSE, TWINLINE CONTROL, ASSEMBLY, 14" HOSE, PUSH-ON INSERT 1/4" x 1/8" NPT STRAIGHT SWIVEL, 1/8" MNPT X 1/8" F SWIVEL 90", 1/8" MNPT X 1/8" F SWIVEL 90", 1/8" MNPT X 1/8" F SWIVEL, TIME, CHEOULE 80, GALV, 1-1/4"	LY CLOSED) IIT, HEAVY DUTY LY OPEN) IIT, HEAVY DUTY LY OPEN) IIT, HEAVY DUTY IIAN CONTROL HANDI DMAN CONTROL HAN DMAN CONTROL HAN DMAN CONTROL HAN IVE CUTOFF SWITCH SIVE CUTOFF SWITCH P. P. REPAIR KIT, HEAVY I/EL/YEL W/BLACK STI 888-4203-50002PB	NDLE) (STANDARD INCLUDED HANDLE) NDLE) H / DUTY RIPE, NOMINAL 3/16" ID x 55' RIPE, NOMINAL 3/16" ID x 110'	888-4200-30202PB 888-4201-50202PB	HOSE, PUSH-ON INSERT 1/4" x 1/4" N STRAIGHT SWIVEL, 1/4"MNPT x 1/4"F NOT USED NIPPLE, TBE, GALV, 1-1/2" x 4"

^{*} See "Valve Parts Lists" Section for detailed parts list.

^{**} See "Control Handle Parts Lists" Section for detailed parts list.



SPH SERIES - Electric Abrasive Cut-Off





3.5/6.5 Cu Ft SPH Abrasive Blasters - Electric Abrasive Cut-Off - Parts List

	1'	' PIPE STRING	1-1,	/4" PIPE STRING	1-1/2" BI	G-GUN™ PIPE STRING
ı	888-2149-106PB	APV, 1", W/ URETHANE SLEEVE	888-2149-107PB	APV, 1-1/4", W/ URETHANE SLEEVE	888-2149-108PB	APV, 1-1/2", W/ URETHANE SLEEVE
. [888-2149-006PB	APV, 1", W/ TUNGSTEN CARBIDE	888-2149-007PB	APV, 1-1/4", W/ TUNGSTEN CARBIDE	888-2149-008PB	APV, 1-1/2", W/ TUNGSTEN CARBIDE
ŀ		SLEEVE APV II, 1" W/ SOLID TUNGSTEN CARBIDE		SLEEVE APV II, 1-1/4" W/ SOLID TUNGSTEN	-	SLEEVE APV II, 1-1/2" W/ SOLID TUNGSTEN
1	888-2148-006PB	SLEEVE	888-2148-007PB	CARBIDE SLEEVE	888-2148-008PB	CARBIDE SLEEVE
Ť	888-3029-10711PB	NIPPLE, TBE, GALV, 1-1/4" x 3"				
Ì	888-3010-10706PB	ELBOW, REDUCING, GALV, 1-1/4" x 1"				
Î	888-3029-10699PB	NIPPLE, TBE, GALV, 1" x CLOSED				
1	VB100	BALL VALVE, FULL PORT, 1" NPT				
ļ	888-2011-006PB	MUFFLER, BLOWDOWN, 1" MNPT				
ı	UM-100	AIR HOSE COUPLING, 2 LUG, 1" MALE NPT	UF-125	AIR HOSE COUPLINGS, 4 LUG, 1-1/4" FEMALE NPT	UF-150	AIR HOSE COUPLINGS, 4 LUG, 1-1/2' FEMALE NPT
t	888-3029-10699PB	NIPPLE, TBE, GALV, 1" x CLOSED	888-3029-10799PB	NIPPLE, TBE, GALV, 1-1/4" x CLOSED	888-3029-10899PB	NIPPLE, TBE, GALV, 1-1/2" x CLOSED
t	VB100	BALL VALVE, FULL PORT, 1" NPT	VB125	BALL VALVE, FULL PORT, 1-1/4" NPT	VB150	BALL VALVE, FULL PORT, 1-1/2" NPT
Ť	888-1200-006PB	MOISTURE TRAP 1"	888-1200-007PB	MOISTURE TRAP 1-1/4"	888-1200-010PB	MOISTURE TRAP 1-1/2", BIG-GUN™
Ì	888-3031-31202PB	NIPPLE, HEX 1/4" MNPT x 1/4" MNPT				
Ť	VB025	BALL VALVE, FULL PORT, 1/4" NPT				
T	SB-2-IR	THD QUICK COUPLING, IRON, 1-1/2"	SB-1S-IR	THD CPLG, STD NPS, IRON, 1-1/4"	SB-3X-AL	THD QUICK COUPLING, ALUMINUM, 1-1/2", FULL PORT
t	888-4205-106PB	HOSE, INSERT SWIVEL, 1", INCLUDES	888-4205-107PB	HOSE, INSERT SWIVEL, 1-1/4",	888-4205-108PB	HOSE, INSERT SWIVEL, 1-1/2",
Ļ		GASKET		INCLUDES GASKET		INCLUDES GASKET
ļ	888-4205-10699PB	HOSE, SWIVEL GASKET, 1"	888-4205-10799PB	HOSE, SWIVEL GASKET, 1-1/4"	888-4205-10899PB	HOSE, SWIVEL GASKET, 1-1/2"
ļ	888-4235-006PB	HOSE, CLAMP, DOUBLE BOLT, 1"	888-4235-007PB	HOSE, CLAMP, DOUBLE BOLT, 1-1/4"	888-4235-008PB	HOSE, CLAMP, DOUBLE BOLT, 1-1/2"
١	112-0100	HOSE, AIR, RED, NOMINAL 1" ID x 1-1/2" OD, WP 300 PSI	112-0114	HOSE, AIR, RED, NOMINAL 1-1/4" ID x 1-51/64" OD, WP 250 PSI	112-0112	HOSE, AIR, RED, NOMINAL 1-1/2" ID 2-3/32" OD, WP 250 PSI
t	000 0400 1000	VALVE, AUTO AIR, 1",	000 0400 1070	VALVE, AUTO AIR, 1-1/4",	000 0400 10000	VALVE, AUTO AIR, 1-1/2" FULL FLOW
l	888-2123-106PB	(NORMALLY CLOSED)	888-2123-107PB	(NORMALLY CLOSED)	888-2123-108PB-L	(NORMALLY CLOSED)
Į	888-2014-300PB	VENT, 1/8"				
ļ	888-3028-10711PB	NIPPLE, TBE, SCHEDULE 80, GALV, 1-1/4"	x 3"			
١	888-3013-10706PB	TEE, GALV, 1-1/4" x 1" x 1-1/4"	888-3011-107PB	TEE, GALV, 1-1/4"	888-3038-10807PB	TEE REDUCING, GALV, 1-1/2" x 1-1/2 x 1-1/4"
ł	888-3031-30606PB	HEX NIPPLE, 1" x 1"	888-3031-30707PB	HEX NIPPLE, 1-1/4" x 1-1/4"	888-3031-30808PB	HEX NIPPLE, 1-1/2" x 1-1/2"
t	888-3029-10799PB	NIPPLE, TBE, GALV, 1-1/4" x CLOSED	000-3031-307071 B	TIEX MILTEE, 1-1/4 X 1-1/4	888-3029-10899PB	NIPPLE, TBE, GALV, 1-1/2" x CLOSED
t	888-3013-10705PB	TEE, GALV, 90°, 1-1/4" x 3/4" x 1-1/4"			888-3013-10805PB	TEE, GALV, 90°, 1-1/2" x 3/4" x 1-1/2"
Ť	888-3000-107PB	ELBOW, GALV, 90°, 1-1/4"			888-3000-108PB	ELBOW, GALV, 90°, 1-1/2"
t	888-3026-10502PB	BUSHING, GALV, 3/4" x 1/4"				
İ	888-3026-10502PB 888-4101-002PB	BUSHING, GALV, 3/4" x 1/4" HOSE, AIR, INSTA-GRIP, BLACK, NOMINAL	. 1/4" ID, 300 PSI			
			. 1/4" ID, 300 PSI			
	888-4101-002PB 888-4203-50202PB 888-4200-30202PB	HOSE, AIR, INSTA-GRIP, BLACK, NOMINAL SWIVEL 90°, 1/4"MNPT x 1/4"F HOSE, PUSH-ON INSERT 1/4" x 1/4" NPT				
	888-4101-002PB 888-4203-50202PB 888-4200-30202PB 888-7112-00002PB	HOSE, AIR, INSTA-GRIP, BLACK, NOMINAL SWIVEL 90°, 1/4"MNPT x 1/4"F HOSE, PUSH-ON INSERT 1/4" x 1/4" NPT JUNCTION CROSS ASSEMBLY, SMALL & B	ULK BLASTERS, 12VI			
	888-4101-002PB 888-4203-50202PB 888-4200-30202PB 888-7112-00002PB 888-7112-00002PB-01	HOSE, AIR, INSTA-GRIP, BLACK, NOMINAL SWIVEL 90°, 1/4"MNPT x 1/4" F HOSE, PUSH-ON INSERT 1/4" x 1/4" NPT JUNCTION CROSS ASSEMBLY, SMALL & B JUNCTION CROSS ASSEMBLY, SMALL & B	ULK BLASTERS, 12VI) OUTLET
	888-4101-002PB 888-4203-50202PB 888-4200-30202PB 888-7112-00002PB 888-7112-00002PB-01 888-4201-50202PB	HOSE, AIR, INSTA-GRIP, BLACK, NOMINAL SWIVEL 90°, 1/4"MNPT x 1/4" F HOSE, PUSH-ON INSERT 1/4" x 1/4" NPT JUNCTION CROSS ASSEMBLY, SMALL & B JUNCTION CROSS ASSEMBLY, SMALL & B STRAIGHT SWIVEL, 1/4"MNPT x 1/4"F	ULK BLASTERS, 12VI) OUTLET
	888-4101-002PB 888-4203-50202PB 888-4200-30202PB 888-7112-00002PB 888-7112-00002PB-01 888-4201-50202PB 888-3031-30202PB	HOSE, AIR, INSTA-GRIP, BLACK, NOMINAL SWIVEL 90°, 1/4"MNPT x 1/4"F HOSE, PUSH-ON INSERT 1/4" x 1/4" NPT JUNCTION CROSS ASSEMBLY, SMALL & B JUNCTION CROSS ASSEMBLY, SMALL & B STRAIGHT SWIVEL, 1/4"MNPT x 1/4" HEX NIPPLE 1/4" NPT x 1/4" W/BALL ST	ULK BLASTERS, 12VI			I) OUTLET
	888-4101-002PB 888-4203-50202PB 888-4200-30202PB 888-7112-00002PB 888-7112-00002PB-01 888-4201-50202PB 888-3031-30202PB 888-3011-102PB	HOSE, AIR, INSTA-GRIP, BLACK, NOMINAL SWIVEL 90°, 1/4"MNPT x 1/4" × 1/4" NPT HOSE, PUSH-ON INSERT 1/4" x 1/4" NPT JUNCTION CROSS ASSEMBLY, SMALL & B JUNCTION CROSS ASSEMBLY, SMALL & B STRAIGHT SWIVEL, 1/4"MNPT x 1/4" HEX NIPPLE 1/4" NPT x 1/4" W/BALL ST TEE, GALV, 1/4"	ULK BLASTERS, 12VI ULK BLASTERS, 12VI) OUTLET
	888-4101-002PB 888-4203-50202PB 888-4200-30202PB 888-7112-00002PB-01 888-7112-00002PB-01 888-4201-50202PB 888-3031-30202PB 888-3011-102PB 888-2229-100PB	HOSE, AIR, INSTA-GRIP, BLACK, NOMINAL SWIVEL 90°, 1/4"MNPT x 1/4" F HOSE, PUSH-ON INSERT 1/4" x 1/4" NPT JUNCTION CROSS ASSEMBLY, SMALL & B JUNCTION CROSS ASSEMBLY, SMALL & B STRAIGHT SWIVEL, 1/4"MNPT x 1/4" F HEX NIPPLE 1/4" NPT x 1/4" W/BALL ST TEE, GALV, 1/4" VALVE, CONTROL, ELECTRIC, 12VDC (NO	ULK BLASTERS, 12VI ULK BLASTERS, 12VI RMALLY CLOSED)) OUTLET
	888-4101-002PB 888-4203-50202PB 888-4203-3020PB 888-7112-00002PB 888-7112-00002PB 888-3031-30202PB 888-3031-30202PB 888-3031-102PB 888-2229-100PB	HOSE, AIR, INSTA-GRIP, BLACK, NOMINAL SWIVEL 90°, 1/4"MNPT x 1/4" F HOSE, PUSH-ON INSERT 1/4" x 1/4" NPT JUNCTION CROSS ASSEMBLY, SMALL & B JUNCTION CROSS ASSEMBLY, SMALL & B STRAIGHT SWIVEL, 1/4"MNPT x 1/4" F HEX NIPPLE 1/4" NPT x 1/4" W/BALL ST TEE, GALV, 1/4" VALVE, CONTROL, ELECTRIC, 12VDC (NO VALVE, CONTROL, REPAIR KIT, ELECTRIC	ULK BLASTERS, 12VI ULK BLASTERS, 12VI RMALLY CLOSED) , HEAVY DUTY) OUTLET
	888-4101-002PB 888-4203-50202PB 888-4203-03020PB 888-47112-00002PB-01 888-7112-00002PB-01 888-4201-50202PB 888-3031-30202PB 888-3031-102PB 888-2229-100PB 888-2229-100PB 888-2229-600PB	HOSE, AIR, INSTA-GRIP, BLACK, NOMINAL SWIVEL 90°, 1/4"MNPT x 1/4" × 1/4" NPT HOSE, PUSH-ON INSERT 1/4" x 1/4" NPT JUNCTION CROSS ASSEMBLY, SMALL & B JUNCTION CROSS ASSEMBLY, SMALL & B STRAIGHT SWIVEL, 1/4"MNPT x 1/4" FHEX NIPPLE 1/4" NPT x 1/4" W/BALL ST TEE, GALV, 1/4" VALVE, CONTROL, ELECTRIC, 12VDC (NO VALVE, CONTROL, ELECTRIC, 12VDC (NO VALVE, CONTROL, ELECTRIC, 12VDC (NO	ULK BLASTERS, 12VI ULK BLASTERS, 12VI RMALLY CLOSED) , HEAVY DUTY RMALLY OPEN)			OUTLET
	888-4101-002PB 888-4203-50202PB 888-4203-3020PB 888-7112-00002PB 888-7112-00002PB 888-3031-30202PB 888-3031-30202PB 888-3031-102PB 888-2229-100PB	HOSE, AIR, INSTA-GRIP, BLACK, NOMINAL SWIVEL 90°, 1/4"MNPT x 1/4" F HOSE, PUSH-ON INSERT 1/4" x 1/4" NPT JUNCTION CROSS ASSEMBLY, SMALL & B JUNCTION CROSS ASSEMBLY, SMALL & B STRAIGHT SWIVEL, 1/4"MNPT x 1/4" F HEX NIPPLE 1/4" NPT x 1/4" W/BALL ST TEE, GALV, 1/4" VALVE, CONTROL, ELECTRIC, 12VDC (NO VALVE, CONTROL, REPAIR KIT, ELECTRIC	ULK BLASTERS, 12VI ULK BLASTERS, 12VI RMALLY CLOSED) , HEAVY DUTY RMALLY OPEN)) OUTLET
	888-4101-002PB 888-4203-5020PB 888-4203-0202PB 888-7112-00002PB 888-7112-00002PB 888-7112-00002PB 888-3013-00202PB 888-3013-00202PB 888-3021-1002PB 888-2229-1009PB 888-2229-1009PB 888-2229-1009PB	HOSE, AIR, INSTA-GRIP, BLACK, NOMINAL SWIVEL 90°, 1/4"MNPT x 1/4" F HOSE, PUSH-ON INSERT 1/4" x 1/4" NPT JUNCTION CROSS ASSEMBLY, SMALL & B JUNCTION CROSS ASSEMBLY, SMALL & B STRAIGHT SWIVEL, 1/4"MNPT x 1/4" F HEX NIPPLE 1/4" NPT x 1/4" W/BALL ST TEE, GALY, 1/4" VALVE, CONTROL, ELECTRIC, 12VDC, (NO VALVE, CONTROL, ELECTRIC, 12VDC (NO VALVE, CONTROL, REPAIR KIT, ELECTRIC	ULK BLASTERS, 12VI ULK BLASTERS, 12VI RMALLY CLOSED) , HEAVY DUTY RMALLY OPEN)) OUTLET
	888-4101-002PB 888-4203-50202PB 888-4203-50202PB 888-7112-00002PB 888-7112-00002PB 888-3011-102PB 888-3011-102PB 888-2229-100PB 888-2229-100PB 888-2229-1009PB 888-2229-1009PB 888-2219-1009PB 888-2219-1009PB 888-2219-1009PB	HOSE, AIR, INSTA-GRIP, BLACK, NOMINAL SWIVEL 90°, 1/4"MNPT x 1/4" x 1/4" NPT HOSE, PUSH-ON INSERT 1/4" x 1/4" NPT JUNCTION CROSS ASSEMBLY, SMALL & B JUNCTION CROSS ASSEMBLY, SMALL & B STRAIGHT SWIVEL, 1/4"MNPT x 1/4" FHEX NIPPLE 1/4" NPT x 1/4" W/BALL ST TEE, GALV, 1/4" WALVE, CONTROL, ELECTRIC, 12VDC (NO VALVE, CONTROL, ELECTRIC, 12VDC (NO VALVE, CONTROL, REPAIR KIT, ELECTRIC DUST ELIMINATOR, 1/4" MNT ELECTRIC DUST ELIMINATOR, 1/4" MNT ELECTRIC DUST ELIMINATOR, 1/4" MNT ELBOW, STREET, 90°, GALV, 1/4" BRACKET, CONTROL VALVE	ULK BLASTERS, 12VI ULK BLASTERS, 12VI RMALLY CLOSED) , HEAVY DUTY RMALLY OPEN) , HEAVY DUTY	DC, ACO ON CORD W/ SEALED WATERPR) OUTLET
	888-4101-002PB 888-4203-50202PB 888-4203-50202PB 888-7112-00002PB 888-7112-00002PB 888-7112-00002PB 888-3031-30202PB 888-3031-30202PB 888-2229-100PB 888-2229-100PB 888-2229-100PB 888-2229-100PB 888-2229-100PB 888-2033-402PB 888-3006-102PB 888-7072-012PB	HOSE, AIR, INSTA-GRIP, BLACK, NOMINAL SWIVEL 90°, 1/4"MNPT x 1/4" F 1/4" x 1/4" NPT HOSE, PUSH-ON INSERT 1/4" x 1/4" NPT JUNCTION CROSS ASSEMBLY, SMALL & B JUNCTION CROSS ASSEMBLY, SMALL & B STRAIGHT SWIVEL, 1/4"MNPT x 1/4" F 1/4" NPT x 1/4" WIBALL ST TEE, GALV, 1/4" WIBALL ST TEE, GALV, 1/4" VALVE, CONTROL, ELECTRIC, 12VDC (NO VALVE, CONTROL, REPAIR KIT, ELECTRIC JUST ELIMINATOR, 1/4" MNPT ELBOW, STREET, 90°, GALV, 1/4" BRACKET, CONTROL VALVE POWER CORD, 25' 12VDC, 3-LUG, X-TREM POWER CORD, 25' 12VDC, 3-LUG, X-TREM POWER CORD, 25' 12VDC, 3-LUG, X-TREM	ULK BLASTERS, 12VI ULK BLASTERS, 12VI RMALLY CLOSED) HEAVY DUTY RMALLY OPEN) HEAVY DUTY ME DUTY™ URETHAN	DC, ACO ON CORD W/ SEALED WATERPR	OOF CONNECTORS, (1) OUTLET
	888-4101-002PB 888-4203-50202PB 888-4203-00202PB 888-47112-00002PB-01 888-7112-00002PB-01 888-3031-30202PB 888-3031-30202PB 888-2229-1009PB 888-2229-1009PB 888-2229-1009PB 888-2229-1009PB 888-2229-1009PB 888-7033-002PB 888-7033-002PB 888-7072-012PB	HOSE, AIR, INSTA-GRIP, BLACK, NOMINAL SWIVEL 90°, 1/4"MNPT x 1/4"F HOSE, PUSH-ON INSERT 1/4" x 1/4" NPT JUNCTION CROSS ASSEMBLY, SMALL & B JUNCTION CROSS ASSEMBLY, SMALL & B JUNCTION CROSS ASSEMBLY, SMALL & B STRAIGHT SWIVEL, 1/4"MNPT x 1/4"F HEX NIPPLE 1/4" NPT x 1/4" W/BALL ST TEE, GALV, 1/4" VALVE, CONTROL, ELECTRIC, 12VDC (NO VALVE, CONTROL, ELECTRIC, 12VDC (NO VALVE, CONTROL, REPAIR KIT, ELECTRIC USLYE, CONTROL, REPAIR KIT, ELECTRIC DUST ELIMINATOR, 1/4" MNPT ELBOW, STREET, 90°, GALV, 1/4" BRACKET, CONTROL VALVE POWER CORD, 25" 12VDC, 3-LUG, X-TREN POWER CORD W/SEALED WATERPROOF	ULK BLASTERS, 12VI ULK BLASTERS, 12VI RMALLY CLOSED) , HEAVY DUTY RMALLY OPEN) , HEAVY DUTY ME DUTY™ URETHAN CONNECTOR, 25' 12'	DC, ACO ON CORD W/ SEALED WATERPR	OOF CONNECTORS, (1	
	888-4101-002PB 888-4203-50202PB 888-4203-030202PB 888-47112-00002PB-01 888-47112-00002PB-01 888-3011-102PB 888-3011-102PB 888-3011-102PB 888-2229-100PB 888-2229-100PB 888-2229-100PB 888-2229-100PB 888-2219-100PB 888-2013-402PB 888-7013-002PB 888-7072-012PB 888-7072-012PB PB-SMP3WP	HOSE, AIR, INSTA-GRIP, BLACK, NOMINAL SWIVEL 90°, 1/4"MNPT x 1/4" × 1/4" NPT HOSE, PUSH-ON INSERT 1/4" x 1/4" NPT JUNCTION CROSS ASSEMBLY, SMALL & B JUNCTION CROSS ASSEMBLY, SMALL & B STRAIGHT SWIVEL, 1/4"MNPT x 1/4" FHEX NIPPLE 1/4" NPT x 1/4" W/BALL ST TEE, GALV, 1/4" VALVE, CONTROL, ELECTRIC, 12VDC (NO USEL, CONTROL, ELECTRIC, 12VDC (NO VALVE, CONTROL, ELECTRIC, 12VDC (NO VALVE, CONTROL, ELECTRIC) TELBOW, STREET, 90°, GALV, 1/4" BRACKET, CONTROL VALVE POWER CORD, 25° 12VDC, 3-LUG, X-TREM. POWER CORD WSSEALED WATERPROOF POWER SUPPLY 120AC INPUT/12VDC @ 2	ULK BLASTERS, 12VI ULK BLASTERS, 12VI ULK BLASTERS, 12VI RMALLY CLOSED) , HEAVY DUTY RMALLY OPEN) , HEAVY DUTY AE DUTY TO URETHAN CONNECTOR, 26 12V 2.5 AMP OUTPUT, 4 CC	DC, ACO ON CORD W/ SEALED WATERPR JE CORD JE	OOF CONNECTORS, (1	UTY™ URETHANE CORD
	888-4101-002PB 888-4203-5020PB 888-4203-5020PB 888-7112-00002PB 888-7112-00002PB 888-7112-00002PB 888-3011-102PB 888-3011-102PB 888-2229-100PB 888-2229-100PB 888-2229-1009PB 888-2229-1009PB 888-2203-402PB 888-7013-402PB 888-7072-012PB 888-7072-012PB 888-7072-012PB PB-SMP3WP 888-7075-055PB	HOSE, AIR, INSTA-GRIP, BLACK, NOMINAL SWIVEL 90°, 1/4"MNPT x 1/4" x 1/4" NPT HOSE, PUSH-ON INSERT 1/4" x 1/4" NPT JUNCTION CROSS ASSEMBLY, SMALL & B JUNCTION CROSS ASSEMBLY, SMALL & B STRAIGHT SWIVEL, 1/4"MNPT x 1/4" WIBALL & TEE, GALV, 1/4" WALVE, CONTROL, ELECTRIC, 12VDC (NO VALVE, CONTROL, REPAIR KIT, ELECTRIC DUST ELIMINATOR, 1/4" MMPT ELBOW, STREET, 90°, GALV, 1/4" BRACKET, CONTROL VALVE POWER CORD, 25° 12VDC, 3-LUG, X-TREN POWER CORD W/SEALED WATERPROOF POWER SUPPLY 120AC (INPUT/12VDC) @ 2 CORD W/TWIST-LOCK CONNECTORS & A	ULK BLASTERS, 12VI ULK BLASTERS, 12VI ULK BLASTERS, 12VI RMALLY CLOSED) , HEAVY DUTY RMALLY OPEN) , HEAVY DUTY ME DUTY™ URETHAN CONNECTOR, 25 12V 5 AMP OUTPUT, 4 CC BRASIVE CUTOFF SV	DC, ACO ON CORD W/ SEALED WATERPR IE CORD VDC, 3 PRONG, X-TREME DUTY™ URETH VDC, 3 PRONG VALVE MAX LOAD, 3 PRONG COI WTCH ASSEMBLY, 55°, 3-PRONG, 3-WIRE,	OOF CONNECTORS, (1 ANE CORD NNECTOR, X-TREME D X-TREME DUTY™ URE	UTY™ URETHANE CORD THANE CONTROL CORD
	888-4101-002PB 888-4203-50202PB 888-4203-50202PB 888-47112-00002PB-01 888-7112-00002PB-01 888-3011-30202PB 888-3031-30202PB 888-3031-30202PB 888-2229-1009PB 888-2229-1009PB 888-2229-1009PB 888-2229-1009PB 888-2229-1009PB 888-7073-002PB 888-7073-002PB 888-7072-012PB PB-SMP3WP 988-7075-015PB 888-7075-110PB	HOSE, AIR, INSTA-GRIP, BLACK, NOMINAL SWIVEL 90°, 1/4"MNPT x 1/4"F HOSE, PUSH-ON INSERT 1/4" x 1/4" NPT JUNCTION CROSS ASSEMBLY, SMALL & B JUNCTION CROSS ASSEMBLY, SMALL & B STRAIGHT SWIVEL, 1/4"MNPT x 1/4" F HEX NIPPLE 1/4" NPT x 1/4" W/BALL ST TEE, GALV, 1/4" NPT x 1/4" W/BALL ST TEE, GALV, 1/4" NPT x 1/4" W/BALL ST TEE, GALV, 1/4" NPT x 1/4" ELECTRIC ALVE, CONTROL, ELECTRIC, 12VDC (NO VALVE, CONTROL, ELECTRIC, 12VDC (NO VALVE, CONTROL, REPAIR KIT, ELECTRIC DUST ELIMINATOR, 1/4" MNPT ELBOW, STREET, 90°, GALV, 1/4" BRACKET, CONTROL VALVE POWER CORD, 25" 12VDC, 3-LUG, X-TREN POWER CORD W/SEALED WATERPROOF POWER CORD W/SEALED WATERPROOF POWER SUPPLY 120AC INPUT/12VDC @ 2 CORD W/MINST-LOCK CONNECTORS & AL CORD W/TWIST-LOCK CONNECTORS & AL	ULK BLASTERS, 12VI RMALLY CLOSED) HEAVY DUTY RMALLY OPEN) HEAVY DUTY ME DUTY™ URETHAN CONNECTOR, 25 '12' 2.5 AMP OUTPUT, 4 BRASIVE CUTOFF SW BRASIVE CUTOFF SW BRASIVE CUTOFF SW	DC, ACO ON CORD W/ SEALED WATERPR JE CORD JE	ANE CORD NECTOR, X-TREME DUTY™ URE X-TREME DUTY™ URE	UTY™ URETHANE CORD THANE CONTROL CORD ETHANE CONTROL CORD
	888-4101-002PB 888-4203-50202PB 888-4203-00202PB 888-7112-00002PB-01 888-7112-00002PB-01 888-3011-102PB 888-3031-30202PB 888-3031-102PB 888-2229-10099PB 888-2229-10099PB 888-2213-402PB 888-7033-002PB 888-7072-012PB 888-7072-012PB PB-SMP3WP 888-7075-05501PB	HOSE, AIR, INSTA-GRIP, BLACK, NOMINAL SWIVEL 90°, 1/4"MNPT x 1/4" F 1/4" x 1/4" NPT JUNCTION CROSS ASSEMBLY, SMALL & B JUNCTION CROSS ASSEMBLY, SMALL & B JUNCTION CROSS ASSEMBLY, SMALL & B STRAIGHT SWIVEL, 1/4"MNPT x 1/4" F 1/4"F HEX NIPPLE 1/4" NPT x 1/4" W/BALL ST TEE, GALV, 1/4" V/ALVE, CONTROL, ELECTRIC, 12VDC (NO VALVE, CONTROL, ELECTRIC, 12VDC (NO VALVE, CONTROL, REPAIR KIT, ELECTRIC VALVE, CONTROL, VALVE OWN STREET, 90°, GALV, 1/4" BRACKET, CONTROL VALVE POWER CORD, 25' 12VDC, 3-LUG, X-TREM POWER CORD, 25' 12VDC, 3-LUG, X-TREM POWER GORD W/SEALED WATERPROOF POWER SUPPLY 120AC INPUT/12VDC @ 2 CORD W/TWIST-LOCK CONNECTORS & AI CORD W/TS-ALLED WATERPROOF CONNECTORS & AI CORD W/TS-ALLED	ULK BLASTERS, 12VI ULK BLASTERS, 12VI ULK BLASTERS, 12VI RMALLY CLOSED) , HEAVY DUTY RMALLY OPEN) , HEAVY DUTY ME DUTY¹™ URETHAN CONNECTOR, 25 12V 2.5 AMP OUTPUT, 4 CO BRASIVE CUTOFF SW CTORS & ABRASIVE C	DC, ACO ON CORD W/ SEALED WATERPR JE CORD JOC, 3 PRONG, X-TREME DUTY™ URETH- ONTROL VALVE MAX LOAD, 3 PRONG COI VITCH ASSEMBLY, 110', 3-PRONG, 3-WIRE, UTCH ASSEMBLY, 110', 3-PRONG, 3-WIRE, UTOFF SWITCH ASSEMBLY, 55', 3 PRONG	ANE CORD NNECTOR, (1 ANE CORD NNECTOR, X-TREME D X-TREME DUTY™ URE X-TREME DUTY™ URI 3, 3 WIRE, X-TREME D	UTY™ URETHANE CORD ETHANE CONTROL CORD JTY™ URETHANE CONTROL CORD
	888-4101-002PB 888-4203-50202PB 888-4203-50202PB 888-7112-00002PB-01 888-4201-50202PB 888-3011-102PB 888-3011-102PB 888-2229-100PB 888-2229-100PB 888-2229-100PB 888-2229-1009PB 888-2229-1009PB 888-2219-1009PB 888-2013-402PB 888-7072-012PB 888-7072-012PB 888-7075-015PB 888-7075-110PB 888-7075-0150PB	HOSE, AIR, INSTA-GRIP, BLACK, NOMINAL SWIVEL 90°, 1/4"MNPT x 1/4" x 1/4" NPT HOSE, PUSH-ON INSERT 1/4" x 1/4" NPT JUNCTION CROSS ASSEMBLY, SMALL & B JUNCTION CROSS ASSEMBLY, SMALL & B STRAIGHT SWIVEL, 1/4"MNPT x 1/4" WIBALL ST TEE, GALV, 1/4" VALVE, CONTROL, ELECTRIC, 12VDC (NO VALVE, CONTROL, ELECTRIC, 12VDC (NO VALVE, CONTROL, ELECTRIC, 12VDC (NO VALVE, CONTROL, REPAIR KIT, ELECTRIC DUST ELIMINATOR, 1/4"MNPT ELBOW, STREET, 90°, GALV, 1/4" BRACKET, CONTROL VALVE POWER CORD, 25' 12VDC, 3-LUG, X-TREN POWER CORD WISEALED WATERPROOF POWER SUPPLY 120AC INPUT/12VDC @ CORD W/TWIST-LOCK CONNECTORS & AL CORD W/TSALED WATERPROOF CONNECTORS & LORD W/SEALED WATERPROOF CONNECTORS CORD W/SEALED WATERPROOF CONNECTORS WAS ALLED WATERPROOF CONNECTORS WAS ALLED WATERPROOF CONNECTORS CORD W/SEALED WATERPROOF CONNECTORS CORD W/SEALED WATERPROOF CONNECTORS CORD W/SEALED WATERPROOF CONNECTORS WAS ALLED WATERPROOF CONNECTORS WAS ALLED WATERPROOF CONNECTORS WAS ALLED WATERPROOF CONNECTORS WAS ALLED WATERPROOF CONNECTORS CORD W/SEALED WATERPROOF CONNECTORS CORD W/SEALED WATERPROOF CONNECTORS CORD W/SEALED WATERPROOF CONNECTORS WAS ALLED WATERPROOF CONNECTO	ULK BLASTERS, 12VI ULK BLASTERS, 12VI ULK BLASTERS, 12VI RMALLY CLOSED) , HEAVY DUTY RMALLY OPEN) , HEAVY DUTY ME DUTY¹™ URETHAN CONNECTOR, 25 12V 2.5 AMP OUTPUT, 4 CO BRASIVE CUTOFF SW CTORS & ABRASIVE C	DC, ACO ON CORD W/ SEALED WATERPR JE CORD JOC, 3 PRONG, X-TREME DUTY™ URETH- ONTROL VALVE MAX LOAD, 3 PRONG COI VITCH ASSEMBLY, 110', 3-PRONG, 3-WIRE, UTCH ASSEMBLY, 110', 3-PRONG, 3-WIRE, UTOFF SWITCH ASSEMBLY, 55', 3 PRONG	ANE CORD NNECTOR, (1 ANE CORD NNECTOR, X-TREME D X-TREME DUTY™ URE X-TREME DUTY™ URI 3, 3 WIRE, X-TREME D	UTY™ URETHANE CORD ETHANE CONTROL CORD JTY™ URETHANE CONTROL CORD
	888-4101-002PB 888-4203-50202PB 888-4203-50202PB 888-47112-00002PB 888-7112-00002PB-01 888-3011-102PB 888-3031-30202PB 888-3031-30202PB 888-2229-1009PB 888-2229-1009PB 888-2229-1009PB 888-229-1009PB 888-2219-1009PB 888-703-002PB 888-703-002PB 888-703-002PB 888-7075-012PB 888-7075-01505PB 888-7075-110PB 888-7075-1101PB	HOSE, AIR, INSTA-GRIP, BLACK, NOMINAL SWIVEL 90°, 1/4"MNPT x 1/4" F 1/4" x 1/4" NPT JUNCTION CROSS ASSEMBLY, SMALL & B JUNCTION CROSS ASSEMBLY, SMALL & B JUNCTION CROSS ASSEMBLY, SMALL & B STRAIGHT SWIVEL, 1/4"MNPT x 1/4" F 1/4"F HEX NIPPLE 1/4" NPT x 1/4" W/BALL ST TEE, GALV, 1/4" V/ALVE, CONTROL, ELECTRIC, 12VDC (NO VALVE, CONTROL, ELECTRIC, 12VDC (NO VALVE, CONTROL, REPAIR KIT, ELECTRIC VALVE, CONTROL, VALVE OWN STREET, 90°, GALV, 1/4" BRACKET, CONTROL VALVE POWER CORD, 25' 12VDC, 3-LUG, X-TREM POWER CORD, 25' 12VDC, 3-LUG, X-TREM POWER GORD W/SEALED WATERPROOF POWER SUPPLY 120AC INPUT/12VDC @ 2 CORD W/TWIST-LOCK CONNECTORS & AI CORD W/TS-ALLED WATERPROOF CONNECTORS & AI CORD W/TS-ALLED	ULK BLASTERS, 12VI ULK BLASTERS, 12VI ULK BLASTERS, 12VI RMALLY CLOSED) , HEAVY DUTY RMALLY OPEN) , HEAVY DUTY ME DUTY¹™ URETHAN CONNECTOR, 25 12V 2.5 AMP OUTPUT, 4 CO BRASIVE CUTOFF SW CTORS & ABRASIVE C	DC, ACO ON CORD W/ SEALED WATERPR JE CORD JOC, 3 PRONG, X-TREME DUTY™ URETH- ONTROL VALVE MAX LOAD, 3 PRONG COI VITCH ASSEMBLY, 110', 3-PRONG, 3-WIRE, UTCH ASSEMBLY, 110', 3-PRONG, 3-WIRE, UTOFF SWITCH ASSEMBLY, 55', 3 PRONG	ANE CORD NNECTOR, (1 ANE CORD NNECTOR, X-TREME D X-TREME DUTY™ URE X-TREME DUTY™ URI 3, 3 WIRE, X-TREME D	UTY™ URETHANE CORD ETHANE CONTROL CORD JTY™ URETHANE CONTROL CORD
	888-4101-002PB 888-4203-50202PB 888-4203-00202PB 888-47112-00002PB-01 888-47112-00002PB-01 888-4112-00002PB-01 888-3011-102PB 888-3031-1020PB 888-2229-10099PB 888-2229-10099PB 888-2229-1009PB 888-7033-002PB 888-7072-012	HOSE, AIR, INSTA-GRIP, BLACK, NOMINAL SWIVEL 90°, 1/4"MNPT x 1/4" x 1/4" NPT HOSE, PUSH-ON INSERT 1/4" x 1/4" NPT JUNCTION CROSS ASSEMBLY, SMALL & B JUNCTION CROSS ASSEMBLY, SMALL & B JUNCTION CROSS ASSEMBLY, SMALL & B STRAIGHT SWIVEL, 1/4"MNPT x 1/4" FEED AND STRAIGHT SWIVEL, 1/4"MNPT x 1/4" W/BALL ST TEE, GALV, 1/4" NPT x 1/4" W/BALL ST TEE, GALV, 1/4" VALVE, CONTROL, ELECTRIC, 12VDC (NO YALVE, CONTROL, ELECTRIC, 12VDC (NO YALVE, CONTROL, REPAIR KIT, ELECTRIC USLY ELIMINATOR, 1/4" MNPT ELBOW, STREET, 90", GALV, 1/4" BRACKET, CONTROL VALVE POWER CORD, 25" 12VDC, 3-LUG, X-TREM POWER CORD W/SEALED WATERPROOF POWER SUPPLY 120AC INPUT/12VDC @ 2 CORD W/TWIST-LOCK CONNECTORS & ALCORD W/TWIST-LOCK CONNECTORS & ALCORD W/TSEALED WATERPROOF CONNECTORS & ALCORD W/SEALED WATERPROOF CONNECTOR & ALCORD W/SEALED WATERPROOF CONNECTOR & ALCORD W/SEALED WATERPROOF CONNECTOR & ALCORD W/SEALED W/SEA	ULK BLASTERS, 12VI ULK BLASTERS, 12VI ULK BLASTERS, 12VI RMALLY CLOSED) , HEAVY DUTY RMALLY OPEN) , HEAVY DUTY ME DUTY™ URETHAN CONNECTOR, 25 12V 2.5 AMP OUTPUT, 4 CO BRASIVE CUTOFF SW CTORS & ABRASIVE CO CTORS & ABRASIVE CO	DC, ACO ON CORD W/ SEALED WATERPR JE CORD JOC, 3 PRONG, X-TREME DUTY™ URETH- ONTROL VALVE MAX LOAD, 3 PRONG COI VITCH ASSEMBLY, 110', 3-PRONG, 3-WIRE, UTCOFF SWITCH ASSEMBLY, 55', 3 PRONG.	ANE CORD NNECTOR, (1 ANE CORD NNECTOR, X-TREME D X-TREME DUTY™ URE X-TREME DUTY™ URI 3, 3 WIRE, X-TREME D	UTY™ URETHANE CORD ETHANE CONTROL CORD JTY™ URETHANE CONTROL CORD
	888-4101-002PB 888-4203-50202PB 888-4203-030202PB 888-47112-00002PB-01 888-7112-00002PB-01 888-7112-00002PB-01 888-3031-30202PB 888-3031-30202PB 888-3031-102PB 888-2229-100PB 888-2229-100PB 888-2229-100PB 888-2229-1009PB 888-2239-1009PB 888-203-402PB 888-7072-012PB 888-7072-012PB 888-7075-015PB 888-7075-055PB 888-7075-11001PB 888-7075-11001PB 888-2025-100001PB	HOSE, AIR, INSTA-GRIP, BLACK, NOMINAL SWIVEL 90°, 1/4"MNPT x 1/4"F HOSE, PUSH-ON INSERT 1/4" x 1/4" NPT JUNCTION CROSS ASSEMBLY, SMALL & B JUNCTION CROSS ASSEMBLY, SMALL & B STRAIGHT SWIVEL, 1/4"MNPT x 1/4" F HEX NIPPLE 1/4" NPT x 1/4" WIBALL ST TEE, GALV, 1/4" VALVE, CONTROL, ELECTRIC, 12VDC (NO VALVE, CONTROL, ELECTRIC, 12VDC (NO VALVE, CONTROL, REPAIR KIT, ELECTRIC VALVE, CONTROL, REPAIR KIT, ELECTRIC DUST ELIMINATOR, 1/4" MNPT ELBOW, STREET, 90°, GALV, 1/4" BRACKET, CONTROL VALVE, POWER CORD W/SEALED WATERPROOF POWER CORD W/SEALED WATERPROOF POWER ORD, 25" 12VD. 3-LUG, X-TREN POWER CORD W/SEALED WATERPROOF ORD W/STALL DWATERPROOF CONNECTORS & ALCORD W/SWALED WATERPROOF CONNECTOR W/SEALED W/SEALE	ULK BLASTERS, 12VI ULK BLASTERS, 12VI ULK BLASTERS, 12VI RMALLY CLOSED) , HEAVY DUTY RMALLY OPEN) , HEAVY DUTY ME DUTY™ URETHAN CONNECTOR, 25'12' 2.5 AMP OUTPUT, 4 CO BRASIVE CUTOFF SW BRASIVE CUTOFF SW CTORS & ABRASIVE C	DC, ACO ON CORD W/ SEALED WATERPR JE CORD VDC, 3 PRONG, X-TREME DUTY™ URETH, DNTROL VALVE MAX LOAD, 3 PRONG COI VTCH ASSEMBLY, 510°, 3-PRONG, 3-WIRE, SUTOFF SWITCH ASSEMBLY, 55°, 3 PRONG CUTOFF SWITCH ASSEMBLY, 110°, 3 PRONC CUTOFF SWITCH ASSEMBLY, 110°, 3 PRONC	ANE CORD NNECTOR, (1 NNECTOR, X-TREME D X-TREME DUTY** URE X-TREME DUTY** URE (3, 3 WIRE, X-TREME D	UTY™ URETHANE CORD ETHANE CONTROL CORD JTY™ URETHANE CONTROL CORD
	888-4101-002PB 888-4203-50202PB 888-4203-50202PB 888-47112-00002PB 888-7112-00002PB-01 888-3011-102PB 888-3031-30202PB 888-3031-30202PB 888-2229-1009PB 888-2229-1009PB 888-2229-1009PB 888-2229-1009PB 888-2229-1009PB 888-2239-1009PB 888-7072-012PB 888-7072-012PB 888-7075-0159PB 888-7075-01550PB 888-7075-1100PB 888-7075-05501PB 888-7075-11001PB 888-7075-11001PB 888-2025-10002PB 888-2025-10002PB	HOSE, AIR, INSTA-GRIP, BLACK, NOMINAL SWIVEL 90°, 1/4"MNPT x 1/4" x 1/4" NPT HOSE, PUSH-ON INSERT 1/4" x 1/4" NPT JUNCTION CROSS ASSEMBLY, SMALL & B JUNCTION CROSS ASSEMBLY, SMALL & B STRAIGHT SWIVEL, 1/4"MNPT x 1/4" FHEX NIPPLE 1/4" NPT x 1/4" W/BALL ST TEE, GALV, 1/4" VALVE, CONTROL, ELECTRIC, 12VDC (NO WALVE, CONTROL VALVE) POWER CORD, 25 12VDC, 3-LUG, X-TREM. POWER CORD W/SEALED WATERPROOF POWER SUPPLY 120AC INPUT/12VDC @ CORD W/TWIST-LOCK CONNECTORS & AI CORD W/TWIST-LOCK CONNECTORS & AI CORD W/SEALED WATERPROOF CONNECTOR W/SEALED W	ULK BLASTERS, 12VI ULK BLASTERS, 12VI RMALLY CLOSED) HEAVY DUTY ME DUTY™ URETHAN CONNECTOR, 25 12V ERASIVE CUTOFF SV BRASIVE CUTOFF SV BRASIVE CUTOFF SV CTORS & ABRASIVE C CTORS & ABRASIVE C LOCK, 3 PRONG PROOF, FEMALE, 3 P	DC, ACO ON CORD W/ SEALED WATERPR JE CORD VDC, 3 PRONG, X-TREME DUTY™ URETH, DNTROL VALVE MAX LOAD, 3 PRONG COI VTCH ASSEMBLY, 510°, 3-PRONG, 3-WIRE, SUTOFF SWITCH ASSEMBLY, 55°, 3 PRONG CUTOFF SWITCH ASSEMBLY, 110°, 3 PRONC CUTOFF SWITCH ASSEMBLY, 110°, 3 PRONC	ANE CORD NNECTOR, (1 NNECTOR, X-TREME D X-TREME DUTY** URE X-TREME DUTY** URE (3, 3 WIRE, X-TREME D	UTY™ URETHANE CORD ETHANE CONTROL CORD JTY™ URETHANE CONTROL CORD
	888-4101-002PB 888-4203-50202PB 888-4203-50202PB 888-47112-00002PB-01 888-7112-00002PB-01 888-7112-0002PB-01 888-3011-102PB 888-3031-30202PB 888-3031-30202PB 888-2229-1009PB 888-2229-1009PB 888-2229-1009PB 888-2229-1009PB 888-7033-002PB 888-7073-012PB 888-7073-012PB 888-7075-015PB 888-7075-015PB 888-7075-110PB 888-7075-11001PB 888-7109-300PB 888-7109-300PB	HOSE, AIR, INSTA-GRIP, BLACK, NOMINAL SWIVEL 90°, 1/4"MNPT x 1/4" x 1/4" x 1/4" NPT HOSE, PUSH-ON INSERT 1/4" x 1/4" x 1/4" NPT JUNCTION CROSS ASSEMBLY, SMALL & B JUNCTION CROSS ASSEMBLY, SMALL & B STRAIGHT SWIVEL, 1/4"MNPT x 1/4" WIBALL & TEE, GALV, 1/4" WALVE, CONTROL, ELECTRIC, 12VDC (NO VALVE, CONTROL, ELECTRIC, 12VDC (NO VALVE, CONTROL, ELECTRIC, 12VDC (NO VALVE, CONTROL, REPAIR KIT, ELECTRIC DUST ELIMINATOR, 1/4" MMPT ELBOW, STREET, 90°, GALV, 1/4" BRACKET, CONTROL VALVE POWER CORD, 25' 12VDC, 3-LUG, X-TREN POWER CORD W/SEALED WATERPROOF POWER SUPPLY 120G (INPUT/12VDC) @ CORD W/TWIST-LOCK CONNECTORS & AI CORD W/SEALED WATERPROOF CONNECTORS WISEALED WATERPROOF CONNECTORS WATER WISEAUTH WISTERPROOF CONNECTORS WATERPROOF C	ULK BLASTERS, 12VI ULK BLASTERS, 12VI ULK BLASTERS, 12VI ULK BLASTERS, 12VI RMALLY CLOSED) , HEAVY DUTY RMALLY OPEN) , HEAVY DUTY ME DUTY™ URETHAN CONNECTOR, 25° 12° 2.5 AMP OUTPUT, 4 C. BRASIVE CUTOFF SV ETORS & ABRASIVE C CTORS & ABRASIVE C CTORS & ABRASIVE C CTORS & ABRASIVE C	DC, ACO ON CORD W/ SEALED WATERPR JE CORD VDC, 3 PRONG, X-TREME DUTY™ URETH ONTROL VALVE MAX LOAD, 3 PRONG COI WITCH ASSEMBLY, 55°, 3-PRONG, 3-WIRE, WITCH ASSEMBLY, 10°, 3-PRONG, 3-WIRE, CUTOFF SWITCH ASSEMBLY, 110°, 3 PRON CUTOFF SWITCH ASSEMBLY, 110°	ANE CORD ANE CORD NNECTOR, X-TREME DE X-TREME DUTY™ URE X-TREME DUTY™ URE 3, 3 WIRE, X-TREME DE G, 3 WIRE, X-TREME DE G, 3 WIRE, X-TREME DE EEL ABRASIVES)	UTY™ URETHANE CORD ETHANE CONTROL CORD JTY™ URETHANE CONTROL CORD
	888-4101-002PB 888-4203-50202PB 888-4203-50202PB 888-47112-00002PB-01 888-47112-00002PB-01 888-3011-102PB 888-3011-102PB 888-3011-102PB 888-2229-100PB 888-2229-100PB 888-2229-1009PB 888-2229-1009PB 888-2229-1009PB 888-2229-1009PB 888-2013-402PB 888-7072-012PB 888-7072-012PB 888-7072-012PB 888-7075-110PB 888-7075-10PB 888-7075-100PB 888-7075-100PB 888-7075-100PB 888-7075-100PB 888-709-300PB 888-7109-300PB	HOSE, AIR, INSTA-GRIP, BLACK, NOMINAL SWIVEL 90°, 1/4"MNPT x 1/4" x 1/4" NPT HOSE, PUSH-ON INSERT 1/4" x 1/4" NPT JUNCTION CROSS ASSEMBLY, SMALL & B JUNCTION CROSS ASSEMBLY, SMALL & B STRAIGHT SWIVEL, 1/4"MNPT x 1/4" WIBALL & T TEE, GALV, 1/4" WALVE, CONTROL, ELECTRIC, 12VDC (NO VALVE, CONTROL, ELECTRIC, 12VDC (NO VALVE, CONTROL, ELECTRIC, 12VDC (NO VALVE, CONTROL, REPAIR KIT, ELECTRIC DUST ELIMINATOR, 1/4"MPT ELBOW, STREET, 90°, GALV, 1/4" BRACKET, CONTROL VALVE POWER CORD, 25' 12VDC, 3-LUG, X-TREN POWER CORD, 25' 12VDC, 3-LUG, X-TREN POWER CORD WISEALED WATERPROOF POWER SUPPLY 12OCK CONNECTORS & AICORD WISEALED WATERPROOF CONNECTORS WISEALED WATER CONNECTOR, SEALED WATER ELECTRIC CONNECTOR, SEALED WATER HANDLE, CONTROL, ELECTRIC WITWIST-HANDLE, CO	ULK BLASTERS, 12VI ULK BLASTERS, 12VI RMALLY CLOSED) HEAVY DUTY ME DUTY™ URETHAN ME DUTY™ URETHAN CONNECTOR, 25 12' 2.5 AMP OUTPUT, 4 CC BRASIVE CUTOFF SW BRASIVE CUTOFF SW BRASIVE CUTOFF SW CTORS & ABRASIVE C CTORS & ABRASIVE C CTORS & ABRASIVE C COCK, 3 PRONG PROOF, FEMALE, 3 PR CCK, 3 PRONG PROOF, FEMALE, 3 PR CCC PROCF NALE, 3 PR COCK PLUG (NOT FO)	DC, ACO ON CORD W/ SEALED WATERPR DE CORD VDC, 3 PRONG, X-TREME DUTY™ URETH ONTROL VALVE MAX LOAD, 3 PRONG COI WITCH ASSEMBLY, 51°, 3 -PRONG, 3-WIRE, WITCH ASSEMBLY, 11°, 3 -PRONG, 3-WIRE, CUTOFF SWITCH ASSEMBLY, 51°, 3 PRONG CUTOFF SWITCH ASSEMBLY, 11°, 3 PRONG CUTOFF SWITCH ASSEMBLY, 11°, 3 PRONG RONG (APPROPRIATE FOR USE WITH STEER RUSE WITH STEEL ABRASIVES)	ANE CORD NNECTOR, (1 NNECTOR, X-TREME D X-TREME DUTY™ URE X-TREME DUTY™ URE G, 3 WIRE, X-TREME D G, 3 WIRE, X-TREME D EEL ABRASIVES) LABRASIVES)	UTY™ URETHANE CORD THANE CONTROL CORD ETHANE CONTROL CORD JTY™ URETHANE CONTROL CORD UTY™ URETHANE CONTROL CORD
	888-4101-002PB 888-4203-50202PB 888-4203-50202PB 888-47112-00002PB-01 888-7112-00002PB-01 888-7112-0002PB-01 888-3013-0202PB 888-3013-0202PB 888-3013-0202PB 888-2229-1009PB 888-2229-1009PB 888-2229-1009PB 888-2229-1009PB 888-2229-1009PB 888-7033-002PB 888-7072-0120PB PB-SMP3WP 888-7075-0150PB 888-7075-05501PB 888-7075-05501PB 888-7075-05501PB 888-7075-11001PB 888-7075-05001PB 888-7093-0002PB 888-7109-3001PB 888-7109-30102PB 888-7109-30102PB 888-7109-30102PB 888-7263-44001PB 888-2263-44001PB	HOSE, AIR, INSTA-GRIP, BLACK, NOMINAL SWIVEL 90°, 1/4"MNPT x 1/4"F HOSE, PUSH-ON INSERT 1/4" x 1/4" NPT JUNCTION CROSS ASSEMBLY, SMALL & B JUNCTION CROSS ASSEMBLY, SMALL & B JUNCTION CROSS ASSEMBLY, SMALL & B STRAIGHT SWIVEL, 1/4"MNPT x 1/4"F HEX NIPPLE 1/4" NPT x 1/4" W/BALL ST TEE, GALV, 1/4" VIPPLE 1/4" NPT x 1/4" W/BALL ST TEE, GALV, 1/4" VALVE, CONTROL, ELECTRIC, 12VDC (NO VALVE, CONTROL, ELECTRIC, 12VDC (NO VALVE, CONTROL, REPAIR KIT, ELECTRIC USLY CONTROL, REPAIR KIT, ELECTRIC USLY ELECTRIC, 12VDC, CONTROL, REPAIR KIT, ELECTRIC DUST ELIMINATOR, 1/4" MNPT ELBOW, STREET, 90°, GALV, 1/4" BRACKET, CONTROL VALVE POWER CORD, 25" 12VDC, 3-LUG, X-TREN POWER CORD W/SEALED WATERPROOF POWER SUPPLY 120AC INPUT/12VDC @ 2 CORD W/TWIST-LOCK CONNECTORS & AL CORD W/TWIST-LOCK CONNECTORS & AL CORD W/SEALED WATERPROOF CONNEC CORD W/SEALED WATERPROOF CONNEC ABRA CUTOFF SWITCH (ELEC) TOGGLE SWITCH GUARD ELECTRIC CONNECTOR, SEALED WATER ELECTRIC S	ULK BLASTERS, 12VI ULK BLASTERS, 12VI ULK BLASTERS, 12VI ULK BLASTERS, 12VI RMALLY CLOSED) , HEAVY DUTY RMALLY OPEN) , HEAVY DUTY ME DUTY™ URETHAN CONNECTOR, 25 12V 25 AMP OUTPUT, 4 C BRASIVE CUTOFF SV BRASIVE CUTOFF SV BRASIVE CUTOFF SV CTORS & ABRASIVE C CTORS & ABRASIVE C CTORS & ABRASIVE C DOCK, 3 PRONG PROOF, FEMALE, 3 PR DCK, 3 PRONG PROOF, MALE, 3 PR COCK PLUG (NOT FOI	DC, ACO ON CORD W/ SEALED WATERPR JE CORD JOC, 3 PRONG, X-TREME DUTY W URETH, ONTROL VALVE MAX LOAD, 3 PRONG COI WITCH ASSEMBLY, 510, 3-PRONG, 3-WIRE, WITCH ASSEMBLY, 110, 3-PRONG, 3-WIRE, CUTOFF SWITCH ASSEMBLY, 110, 3-PRONG WITCH ASSEMBLY, 110, 3-PRONG RONG (APPROPRIATE FOR USE WITH STEER RUSH WITH STEEL ABRASIVES) (STAIL FOR USE WITH STEEL ABRASIVES)	ANE CORD ANE CORD NNECTOR, X-TREME D X-TREME DUTY™ URE X-TREME DUTY™ URE 3, 3 WIRE, X-TREME D G, 3 WIRE, X-TREME D EEL ABRASIVES) LABRASIVES)	UTY™ URETHANE CORD THANE CONTROL CORD ETHANE CONTROL CORD JTY™ URETHANE CONTROL CORD UTY™ URETHANE CONTROL CORD
	888-4101-002PB 888-4203-50202PB 888-4203-00202PB 888-47112-00002PB-01 888-47112-00002PB-01 888-47112-00002PB-01 888-47112-00002PB-01 888-3011-102PB 888-2229-10099PB 888-2229-10099PB 888-2229-10099PB 888-2229-1009PB 888-2013-402PB 888-7033-002PB 888-7072-012PB PB-SMP3WP 888-7072-012PB PB-SMP3WP 888-7075-0150PB 888-7075-0150PB 888-7075-1100PB 888-709-300PB 888-7109-300PB 888-7109-300PB 888-7109-30102PB 888-7109-30102PB 888-7109-30102PB	HOSE, AIR, INSTA-GRIP, BLACK, NOMINAL SWIVEL 90°, 1/4"MNPT x 1/4" F 1/4" x 1/4" NPT JUNCTION CROSS ASSEMBLY, SMALL & B JUNCTION CROSS ASSEMBLY, SMALL & B JUNCTION CROSS ASSEMBLY, SMALL & B STRAIGHT SWIVEL, 1/4"MNPT x 1/4" F 1/4"F 1/4" NIPPLE 1/4"	ULK BLASTERS, 12VI ULK BLASTERS, 12VI ULK BLASTERS, 12VI ULK BLASTERS, 12VI RMALLY CLOSED) , HEAVY DUTY RMALLY OPEN) , HEAVY DUTY AE DUTY¹™ URETHAN CONNECTOR, 26 12V 2.5 AMP OUTPUT, 4 CO BRASIVE CUTOFF SW CTORS & ABRASIVE C CTORS & PRONG PROOF, FEMALE, 3 P CCCK, 3 PRONG PROOF, MALE, 3 P CCCC R COCK PLUG (NOT FO) TRT SEALED STRAIN F	DC, ACO ON CORD W/ SEALED WATERPR JE CORD JOC, 3 PRONG, X-TREME DUTY™ URETH ONTROL VALVE MAX LOAD, 3 PRONG, 3-WIRE, WITCH ASSEMBLY, 110′, 3-PRONG, 3-WIRE, CUTOFF SWITCH ASSEMBLY, 110′, 3 PRON CUTOFF SWITCH ASSEMBLY,	ANE CORD NNECTORS, (1 ANE CORD NNECTOR, X-TREME D X-TREME DUTY *** URE 3, 3 WIRE, X-TREME D G, 3 WIRE, X-TREME D EEL ABRASIVES) LABRASIVES) NDARD INCLUDED NOI EEL ABRASIVES)	UTY™ URETHANE CORD THANE CONTROL CORD ETHANE CONTROL CORD UTY™ URETHANE CONTROL CORD UTY™ URETHANE CONTROL CORD UTY™ URETHANE CONTROL CORD
ŀ	888-4101-002PB 888-4203-50202PB 888-4203-50202PB 888-7112-00002PB-01 888-4201-50202PB 888-7112-00002PB-01 888-3011-102PB 888-3011-102PB 888-3011-102PB 888-2229-100PB 888-2229-100PB 888-2229-1009PB 888-2229-1009PB 888-2229-1009PB 888-2219-1009PB 888-2013-402PB 888-7072-012PB 888-7072-012PB 888-7075-015PB 888-7075-055PB 888-7075-055PB 888-7075-1001PB 888-7075-05501PB 888-7075-1001PB 888-2025-100001PB 888-7093-0002PB 888-7109-30102PB 888-7109-30102PB 888-7109-30102PB 888-7109-30102PB 888-2263-40101PB 888-2263-40101PB	HOSE, AIR, INSTA-GRIP, BLACK, NOMINAL SWIVEL 90°, 1/4"MNPT x 1/4" x 1/4" NPT HOSE, PUSH-ON INSERT 1/4" x 1/4" NPT JUNCTION CROSS ASSEMBLY, SMALL & B JUNCTION CROSS ASSEMBLY, SMALL & B STRAIGHT SWIVEL, 1/4"MNPT x 1/4" WIBALL & B STRAIGHT SWIVEL, 1/4"MNPT x 1/4" WIBALL & T TEE, GALV, 1/4" VALVE, CONTROL, ELECTRIC, 12VDC (NO VALVE, CONTROL, ELECTRIC, 12VDC (NO VALVE, CONTROL, ELECTRIC, 12VDC (NO VALVE, CONTROL, REPAIR KIT, ELECTRIC DUST ELIMINATOR, 1/4"MNPT ELBOW, STREET, 90°, GALV, 1/4" BRACKET, CONTROL VALVE POWER CORD, 25' 12VDC, 3-LUG, X-TREN POWER CORD WISEALED WATERPROOF POWER SUPPLY 120CK CONNECTORS & AI CORD WITWIST-LOCK CONNECTORS & AI CORD WITSEALED WATERPROOF CONNECTOR WISEALED WATER HANDLE, CONTROL, ELECTRIC WITWIST-HANDLE, CONTROL, ELECTRIC WITWIST-HANDLE, CONTROL, ELECTRIC WITWIST-HANDLE, CONTROL, ELECTRIC #2 WITWIST-HANDLE, CONTROL, ELECTRIC #2 WITWIST-HANDLE, CONTROL, ELECTRIC #2 WITWIST-HANDLE, CONTROL, ELECTRIC #2 WISPAL HANDLE, CONTROL, ELECTRIC #2 WISPAL HAND	ULK BLASTERS, 12VI ULK BLASTERS, 12VI ULK BLASTERS, 12VI ULK BLASTERS, 12VI RMALLY CLOSED) , HEAVY DUTY RMALLY OPEN) , HEAVY DUTY AE DUTY¹™ URETHAN CONNECTOR, 26 12V 2.5 AMP OUTPUT, 4 CO BRASIVE CUTOFF SW CTORS & ABRASIVE C CTORS & PRONG PROOF, FEMALE, 3 P CCCK, 3 PRONG PROOF, MALE, 3 P CCCC R COCK PLUG (NOT FO) TRT SEALED STRAIN F	DC, ACO ON CORD W/ SEALED WATERPR JE CORD JOC, 3 PRONG, X-TREME DUTY™ URETH ONTROL VALVE MAX LOAD, 3 PRONG, 3-WIRE, WITCH ASSEMBLY, 110′, 3-PRONG, 3-WIRE, CUTOFF SWITCH ASSEMBLY, 110′, 3 PRON CUTOFF SWITCH ASSEMBLY,	ANE CORD NNECTORS, (1 ANE CORD NNECTOR, X-TREME D X-TREME DUTY *** URE 3, 3 WIRE, X-TREME D G, 3 WIRE, X-TREME D EEL ABRASIVES) LABRASIVES) NDARD INCLUDED NOI EEL ABRASIVES)	UTY™ URETHANE CORD THANE CONTROL CORD ETHANE CONTROL CORD UTY™ URETHANE CONTROL CORD UTY™ URETHANE CONTROL CORD UTY™ URETHANE CONTROL CORD
	888-4101-002PB 888-4203-50202PB 888-4203-50202PB 888-47112-00002PB-01 888-7112-00002PB-01 888-7112-0002PB-01 888-3031-102PB 888-3031-102PB 888-2229-1009PB 888-2229-1009PB 888-2229-1009PB 888-2229-1009PB 888-2229-1009PB 888-7072-012PB 888-7072-012PB 888-7072-012PB 888-7075-01501PB 888-7075-01501PB 888-7075-01501PB 888-7075-0101PB 888-708-0101PB 888-2025-0002PB 888-7109-30002PB 888-7109-3001PB 888-2025-0001PB 888-2025-0001PB 888-2025-0001PB 888-2025-0001PB	HOSE, AIR, INSTA-GRIP, BLACK, NOMINAL SWIVEL 90°, 1/4"MNPT x 1/4"F HOSE, PUSH-ON INSERT 1/4" x 1/4" NPT JUNCTION CROSS ASSEMBLY, SMALL & B JUNCTION CROSS ASSEMBLY, SMALL & B JUNCTION CROSS ASSEMBLY, SMALL & B STRAIGHT SWIVEL, 1/4"MNPT x 1/4" F HEX NIPPLE 1/4" NPT x 1/4" WIBALL ST TEE, GALV, 1/4" VALVE, CONTROL, ELECTRIC, 12VDC (NO VALVE, CONTROL, ELECTRIC, 12VDC (NO VALVE, CONTROL, REPAIR KIT, ELECTRIC VALVE, CONTROL, REPAIR KIT, ELECTRIC VALVE, CONTROL, REPAIR KIT, ELECTRIC DUST ELIMINATOR, 1/4" MNPT ELBOW, STREET, 90°, GALV, 1/4" BRACKET, CONTROL VALVE POWER CORD W/SEALED WATERPROOF POWER CORD W/SEALED WATERPROOF CONNECTORS & ALCORD W/TWIST-LOCK CONNECTORS & ALCORD W/SEALED WATERPROOF CONNECTORS & CORD W/SEALED WATER PROOF CONNECTORS & CORD W/SEALED WATER PROOF CONNECTORS & CORD W/SEALED WATERPROOF CONNECTORS & CORD W/SEALED WATERPROOF CONNECTORS & CORD W/SEALED WATERPROOF CONNECTORS & CORD W/SEALED WATER ELECTRIC CONNECTOR, SEALED WATER HANDLE, CONTROL, ELECTRIC #2 w/TW/S HANDLE, CONTROL, ELECTRIC #	ULK BLASTERS, 12VI ULK BLASTERS, 12VI ULK BLASTERS, 12VI ULK BLASTERS, 12VI RMALLY CLOSED) , HEAVY DUTY RMALLY OPEN) , HEAVY DUTY AE DUTY¹™ URETHAN CONNECTOR, 26 12V 2.5 AMP OUTPUT, 4 CO BRASIVE CUTOFF SW CTORS & ABRASIVE C CTORS & PRONG PROOF, FEMALE, 3 P CCCK, 3 PRONG PROOF, MALE, 3 P CCCC R COCK PLUG (NOT FO) TRT SEALED STRAIN F	DC, ACO ON CORD W/ SEALED WATERPR JE CORD JOC, 3 PRONG, X-TREME DUTY™ URETH ONTROL VALVE MAX LOAD, 3 PRONG, 3-WIRE, WITCH ASSEMBLY, 110′, 3-PRONG, 3-WIRE, CUTOFF SWITCH ASSEMBLY, 110′, 3 PRON CUTOFF SWITCH ASSEMBLY,	ANE CORD NNECTOR, (1 NNECTOR, X-TREME D X-TREME DUTY™ URE X-TREME DUTY™ URE 3, 3 WIRE, X-TREME D G, 3 WIRE, X-TREME D LABRASIVES) LABRASIVES) NDARD INCLUDED NOI EEL ABRASIVES) TH STEEL ABRASIVES	UTY™ URETHANE CORD THANE CONTROL CORD ETHANE CONTROL CORD JTY™ URETHANE CONTROL CORD UTY™ URETHANE CONTROL CORD N-SEALED CONNECTOR HANDLE)
	888-4101-002PB 888-4203-50202PB 888-4203-50202PB 888-47112-00002PB-01 888-47112-00002PB-01 888-17112-0002PB-01 888-1712-0002PB-01 888-2029-10099PB 888-2229-10099PB 888-2229-10099PB 888-2229-10099PB 888-2229-1009PB 888-7033-002PB 888-7033-002PB 888-7072-0120PB PB-SMP3WP 888-7075-0150PB 888-7075-0150PB 888-7075-0150PB 888-7075-0100PB 888-7075-0100PB 888-7075-0100PB 888-7075-0100PB 888-7075-0100PB 888-7075-0100PB 888-7093-0002PB 888-2025-10002PB 888-2025-10002PB 888-2033-40104PB 888-2263-40104PB 888-2263-40104PB 888-2263-40104PB 888-2263-40104PB 888-2263-40104PB 888-2263-40104PB 888-2263-40104PB 888-2263-40104PB 888-2263-40104PB	HOSE, AIR, INSTA-GRIP, BLACK, NOMINAL SWIVEL 90°, 1/4"MNPT x 1/4" x 1/4" NPT HOSE, PUSH-ON INSERT 1/4" x 1/4" NPT JUNCTION CROSS ASSEMBLY, SMALL & B JUNCTION CROSS ASSEMBLY, SMALL & B JUNCTION CROSS ASSEMBLY, SMALL & B STRAIGHT SWIVEL, 1/4"MNPT x 1/4" F HEX NIPPLE 1/4" NPT x 1/4" W/BALL ST TEE, GALV, 1/4" VALVE, CONTROL, ELECTRIC, 12VDC (NO YALVE, CONTROL, ELECTRIC, 12VDC (NO YALVE, CONTROL, REPAIR KIT, ELECTRIC VALVE, CONTROL, VALVE DUST ELIMINATOR, 1/4" MNPT ELBOW, STREET, 90", GALV, 1/4" BRACKET, CONTROL VALVE POWER CORD, 25' 12VDC, 3-LUG, X-TREN POWER CORD W/SEALED WATERPROOF POWER SUPPLY 120AC INPUT/12VDC @ 2 CORD W/TWIST-LOCK CONNECTORS & AL CORD W/SEALED WATERPROOF CONNECTOR SEALED WATERPROOF CONNECTOR SEALED WATERPROOF CONNECTOR SEALED WATER PROOF CONNECTOR SEALED WATER PROOF CONNECTOR SEALED WATER PROOF CONNECTOR SEALED WATER PROOF CONNECTOR, SEALED WATER HANDLE, CONNECTOR, SEALED WATER HANDLE, CONTROL, ELECTRIC #2 W/TWISHANDLE, CONTROL, ELECTRIC #2 W/TWISHANDLE, CONTROL, ELECTRIC #2 W/TS PAHANDLE, CONTROL, ELECTRIC #2 W/TS P	ULK BLASTERS, 12VI ULK BLASTERS	DC, ACO ON CORD W/ SEALED WATERPR DE CORD VDC, 3 PRONG, X-TREME DUTY™ URETH ONTROL VALVE MAX LOAD, 3 PRONG, 3-WIRE, VITCH ASSEMBLY, 110, 3 PRONG, SUTOFF SWITCH ASSEMBLY, 110, 3 PRONG CUTOFF SWITCH ASSEMBLY, 110, 3 PRONG COUNTY SWITCH ASSEMBLY, 110, 3 P	ANE CORD NNECTORS, (1 ANE CORD NNECTOR, X-TREME D X-TREME DUTY ** URE X-TREME DUTY ** URE 3, 3 WIRE, X-TREME D G, 3 WIRE, X-TREME D EEL ABRASIVES) LABRASIVES) NDARD INCLUDED NO EEL ABRASIVES TH STEEL ABRASIVES 888-4200-30202PB	UTY™ URETHANE CORD THANE CONTROL CORD ETHANE CONTROL CORD JTY™ URETHANE CONTROL CORD UTY™ URETHANE CONTROL CORD N-SEALED CONNECTOR HANDLE)) HOSE, PUSH-ON INSERT 1/4" x 1/4" I
	888-4101-002PB 888-4203-50202PB 888-4203-00202PB 888-47112-00002PB-01 888-47112-00002PB-01 888-47112-00002PB-01 888-47112-00002PB-01 888-3031-30202PB 888-3031-30202PB 888-3031-102PB 888-2229-1009PB 888-2229-1009PB 888-2229-1009PB 888-2229-1009PB 888-2229-1009PB 888-2219-1009PB 888-7073-012PB 888-7073-012PB 888-7073-015PB 888-7075-055PB 888-7075-055PB 888-7075-055PB 888-7075-11001PB 888-7075-11001PB 888-7075-11001PB 888-7075-11001PB 888-709-30002PB 888-7109-3010PB 888-7109-301PB 888-7109-301PB 888-2263-40101PB 888-2263-40104PB	HOSE, AIR, INSTA-GRIP, BLACK, NOMINAL SWIVEL 90°, 1/4"MNPT x 1/4" F 1/4" x 1/4" NPT HOSE, PUSH-ON INSERT 1/4" x 1/4" NPT JUNCTION CROSS ASSEMBLY, SMALL & B JUNCTION CROSS ASSEMBLY, SMALL & B JUNCTION CROSS ASSEMBLY, SMALL & B STRAIGHT SWIVEL, 1/4"MNPT x 1/4" F 1/4"F 1/4" NPT x 1/4" W/BALL & T TEE, GALV, 1/4" VALVE, CONTROL, ELECTRIC, 12VDC (NO VALVE, CONTROL, ELECTRIC, 12VDC (NO VALVE, CONTROL, REPAIR KIT, ELECTRIC VALVE, CONTROL, ELECTRIC, 12VDC (NO VALVE, CONTROL, ELECTRIC, 12VDC (NO VALVE, CONTROL VALVE) POWER CORD, 25 12VDC, 3-LUG, X-TREM POWER GORD, 25 12VDC, 3-LUG, X-TREM POWER GORD W/SEALED WATERPROOF POWER SUPPLY 120AC INPUT/12VDC @ 2 CORD W/TWIST-LOCK CONNECTORS & AI CORD W/TWIST-LOCK CONNECTORS & AI CORD W/TWIST-LOCK CONNECTORS & AI CORD W/SEALED WATERPROOF CONNECTOR W/TWIST-CONNECTOR, SEALED WATER ELECTRIC CONNECTOR, SEALED WATER HANDLE, CONTROL, ELECTRIC W/TWIST-HANDLE, CONTROL, ELECTRIC	ULK BLASTERS, 12VI ULK BLASTERS	DC, ACO ON CORD W/ SEALED WATERPR JE CORD JOC, 3 PRONG, X-TREME DUTY™ URETH ONTROL VALVE MAX LOAD, 3 PRONG, 3-WIRE, WITCH ASSEMBLY, 110′, 3-PRONG, 3-WIRE, CUTOFF SWITCH ASSEMBLY, 110′, 3 PRON CUTOFF SWITCH ASSEMBLY,	ANE CORD NNECTORS, (1 ANE CORD NNECTOR, X-TREME D X-TREME DUTY ** URE X-TREME DUTY ** URE 3, 3 WIRE, X-TREME D G, 3 WIRE, X-TREME D EEL ABRASIVES) LABRASIVES) NDARD INCLUDED NO EEL ABRASIVES TH STEEL ABRASIVES 888-4200-30202PB	UTY™ URETHANE CORD THANE CONTROL CORD ETHANE CONTROL CORD UTY™ URETHANE CONTROL CORD UTY™ URETHANE CONTROL CORD N-SEALED CONNECTOR HANDLE)
	888-4101-002PB 888-4203-50202PB 888-4203-50202PB 888-47112-00002PB 888-7112-00002PB 888-7112-0002PB 888-3031-30202PB 888-3031-30202PB 888-3031-30202PB 888-2229-1009PB 888-2229-1009PB 888-2229-1009PB 888-2229-1009PB 888-2229-1009PB 888-7072-012PB 888-7072-012PB 888-7072-012PB 888-7075-015501PB 888-7075-015501PB 888-7075-01501PB 888-7075-11001PB 888-7075-11001PB 888-7075-1001PB 888-7075-1001PB 888-7075-1001PB 888-7075-01001PB 888-7075-01001PB 888-7075-01001PB 888-2025-10001PB 888-709-30002PB 888-7109-3001PB 888-2263-40011PB 888-2263-40001PB	HOSE, AIR, INSTA-GRIP, BLACK, NOMINAL SWIVEL 90°, 1/4"MNPT x 1/4"F HOSE, PUSH-ON INSERT 1/4" x 1/4" NPT JUNCTION CROSS ASSEMBLY, SMALL & B JUNCTION CROSS ASSEMBLY, SMALL & B JUNCTION CROSS ASSEMBLY, SMALL & B STRAIGHT SWIVEL, 1/4"MNPT x 1/4"F HEX NIPPLE 1/4" NPT x 1/4" WIBALL ST TEE, GALV, 1/4" HEX NIPPLE 1/4" NPT x 1/4" WIBALL ST TEE, GALV, 1/4" VALVE, CONTROL, ELECTRIC, 12VDC (NO VALVE, CONTROL, ELECTRIC, 12VDC (NO VALVE, CONTROL, ELECTRIC, 12VDC (NO VALVE, CONTROL, ELECTRIC, 12VDC, NO VALVE, CONTROL, VALVE, CONTROL, VALVE, CONTROL, VALVE, CONTROL, VALVE, CONTROL, STREET, 90°, GALV, 1/4" BRACKET, CONTROL, VALVE, POWER CORD, 25" 12VD, 3-LUG, X-TREN, POWER CORD, 25" 12VD, 3-LUG, X-TREN, POWER CORD, WISEALED WATERPROOF CONNECTOR, SEALED WATERPROOF CONNECTOR, WISEALED WATERPROOF CONNECTOR, WISEALED WATER PROOF CONNECTOR, SEALED WATER ELECTRIC CONTROL, ELECTRIC WINDSTAND PARMAND PARMAND PARMAND PARMAND PARMAND PARMAND PARMAND PA	ULK BLASTERS, 12VI ULK BLASTERS	DC, ACO ON CORD W/ SEALED WATERPR DE CORD VDC, 3 PRONG, X-TREME DUTY™ URETH ONTROL VALVE MAX LOAD, 3 PRONG, 3-WIRE, VITCH ASSEMBLY, 110, 3 PRONG, SUTOFF SWITCH ASSEMBLY, 110, 3 PRONG CUTOFF SWITCH ASSEMBLY, 110, 3 PRONG COUNTY SWITCH ASSEMBLY, 110, 3 P	ANE CORD NNECTOR, (1 NNECTOR, X-TREME D X-TREME DUTY™ URE X-TREME DUTY™ URE X-TREME DUTY™ URE G, 3 WIRE, X-TREME D G, 3 WIRE, X-TREME D LABRASIVES) LABRASIVES) LABRASIVES) LABRASIVES TH STEEL ABRASIVES 888-4200-30202PB 888-4201-50202PB	UTY™ URETHANE CORD THANE CONTROL CORD ETHANE CONTROL CORD JTY™ URETHANE CONTROL CORD UTY™ URETHANE CONTROL CORD N-SEALED CONNECTOR HANDLE) HOSE, PUSH-ON INSERT 1/4" x 1/4" I STRAIGHT SWIVEL, 1/4"MNPT x 1/4" I NOT USED
	888-4101-002PB 888-4203-50202PB 888-4203-50202PB 888-47112-00002PB 888-7112-00002PB 888-7112-0002PB 888-3031-30202PB 888-3031-30202PB 888-3031-30202PB 888-2229-1009PB 888-2229-1009PB 888-2229-1009PB 888-2229-1009PB 888-2229-1009PB 888-7072-012PB 888-7072-012PB 888-7072-012PB 888-7075-015501PB 888-7075-015501PB 888-7075-01501PB 888-7075-11001PB 888-7075-11001PB 888-7075-1001PB 888-7075-1001PB 888-7075-1001PB 888-7075-01001PB 888-7075-01001PB 888-7075-01001PB 888-2025-10001PB 888-709-30002PB 888-7109-3001PB 888-2263-40011PB 888-2263-40001PB	HOSE, AIR, INSTA-GRIP, BLACK, NOMINAL SWIVEL 90°, 1/4"MNPT x 1/4"F HOSE, PUSH-ON INSERT 1/4" x 1/4" NPT JUNCTION CROSS ASSEMBLY, SMALL & B JUNCTION CROSS ASSEMBLY, SMALL & B JUNCTION CROSS ASSEMBLY, SMALL & B STRAIGHT SWIVEL, 1/4"MNPT x 1/4"F HEX NIPPLE 1/4" NPT x 1/4" WIBALL ST TEE, GALV, 1/4" VALVE, CONTROL, ELECTRIC, 12VDC (NO VALVE, CONTROL, ELECTRIC, 12VDC (NO VALVE, CONTROL, ELECTRIC, 12VDC (NO VALVE, CONTROL, REPAIR KIT, ELECTRIC DUST ELIMINATOR, 1/4" MNPT ELBOW, STREET, 90°, GALV, 1/4" BRACKET, CONTROL VALVE, POWER CORD W/SEALED WATERPROOF POWER CORD W/SEALED WATERPROOF POWER CORD W/SEALED WATERPROOF CONNECTORS & ALCORD W/SEALED WATERPROOF CONNECTOR W/SEALED WATER ELECTRIC CONNECTOR, SEALED WATER ELECTRIC CONTROL, ELECTRIC 2 w/TWIST-HANDLE, CONTROL, ELE	ULK BLASTERS, 12VI ULK BLASTERS, 12VI RMALLY CLOSED) HEAVY DUTY ME DUTY™ URETHAN ME DUTYM URETHAN ME DUTYM URETHAN ME DUTYM URETHAN ME DUTYM ME	DC, ACO ON CORD W/ SEALED WATERPR DE CORD VDC, 3 PRONG, X-TREME DUTY™ URETH ONTROL VALVE MAX LOAD, 3 PRONG, 3-WIRE, VITCH ASSEMBLY, 110, 3 PRONG, SUTOFF SWITCH ASSEMBLY, 110, 3 PRONG CUTOFF SWITCH ASSEMBLY, 110, 3 PRONG COUNTY SWITCH ASSEMBLY, 110, 3 P	ANE CORD NNECTOR, (1 NNECTOR, X-TREME D X-TREME DUTY™ URE X-TREME DUTY™ URE X-TREME DUTY™ URE G, 3 WIRE, X-TREME D G, 3 WIRE, X-TREME D LABRASIVES) LABRASIVES) LABRASIVES) LABRASIVES NDARD INCLUDED NOI EEL ABRASIVES 888-4200-30202PB 888-4201-50202PB 888-3029-10814PB	UTY™ URETHANE CORD THANE CONTROL CORD ETHANE CONTROL CORD UTY™ URETHANE CONTROL CORD UTY™ URETHANE CONTROL CORD N-SEALED CONNECTOR HANDLE) HOSE, PUSH-ON INSERT 1/4" x 1/4" STRAIGHT SWIED, 1/4"MNPT x 1/4" NOT USEID NIPPLE, TBE, GALV, 1-1/2" x 4"
	888-4101-002PB 888-4203-50202PB 888-4203-50202PB 888-47112-00002PB 888-7112-00002PB 888-7112-0002PB 888-3031-30202PB 888-3031-30202PB 888-3031-30202PB 888-2229-1009PB 888-2229-1009PB 888-2229-1009PB 888-2229-1009PB 888-2229-1009PB 888-7072-012PB 888-7072-012PB 888-7072-012PB 888-7075-015501PB 888-7075-015501PB 888-7075-01501PB 888-7075-11001PB 888-7075-11001PB 888-7075-1001PB 888-7075-1001PB 888-7075-1001PB 888-7075-01001PB 888-7075-01001PB 888-7075-01001PB 888-2025-10001PB 888-709-30002PB 888-7109-3001PB 888-2263-40011PB 888-2263-40001PB	HOSE, AIR, INSTA-GRIP, BLACK, NOMINAL SWIVEL 90°, 1/4"MNPT x 1/4"F HOSE, PUSH-ON INSERT 1/4" x 1/4" NPT JUNCTION CROSS ASSEMBLY, SMALL & B JUNCTION CROSS ASSEMBLY, SMALL & B JUNCTION CROSS ASSEMBLY, SMALL & B STRAIGHT SWIVEL, 1/4"MNPT x 1/4"F HEX NIPPLE 1/4" NPT x 1/4" WIBALL ST TEE, GALV, 1/4" HEX NIPPLE 1/4" NPT x 1/4" WIBALL ST TEE, GALV, 1/4" VALVE, CONTROL, ELECTRIC, 12VDC (NO VALVE, CONTROL, ELECTRIC, 12VDC (NO VALVE, CONTROL, ELECTRIC, 12VDC (NO VALVE, CONTROL, ELECTRIC, 12VDC, NO VALVE, CONTROL, VALVE, CONTROL, VALVE, CONTROL, VALVE, CONTROL, VALVE, CONTROL, STREET, 90°, GALV, 1/4" BRACKET, CONTROL, VALVE, POWER CORD, 25" 12VD, 3-LUG, X-TREN, POWER CORD, 25" 12VD, 3-LUG, X-TREN, POWER CORD, WISEALED WATERPROOF CONNECTOR, SEALED WATERPROOF CONNECTOR, WISEALED WATERPROOF CONNECTOR, WISEALED WATER PROOF CONNECTOR, SEALED WATER ELECTRIC CONTROL, ELECTRIC WINDSTAND PARMAND PARMAND PARMAND PARMAND PARMAND PARMAND PARMAND PA	ULK BLASTERS, 12VI ULK BLASTERS, 12VI RMALLY CLOSED) HEAVY DUTY ME DUTY™ URETHAN ME DUTYM URETHAN ME DUTYM URETHAN ME DUTYM URETHAN ME DUTYM ME	DC, ACO ON CORD W/ SEALED WATERPR DE CORD VDC, 3 PRONG, X-TREME DUTY™ URETH ONTROL VALVE MAX LOAD, 3 PRONG, 3-WIRE, VITCH ASSEMBLY, 110, 3 PRONG, SUTOFF SWITCH ASSEMBLY, 110, 3 PRONG CUTOFF SWITCH ASSEMBLY, 110, 3 PRONG COUNTY SWITCH ASSEMBLY, 110, 3 P	ANE CORD NNECTOR, (1 NNECTOR, X-TREME D X-TREME DUTY™ URE X-TREME DUTY™ URE X-TREME DUTY™ URE G, 3 WIRE, X-TREME D G, 3 WIRE, X-TREME D LABRASIVES) LABRASIVES) LABRASIVES) LABRASIVES TH STEEL ABRASIVES 888-4200-30202PB 888-4201-50202PB	UTY™ URETHANE CORD THANE CONTROL CORD ETHANE CONTROL CORD JTY™ URETHANE CONTROL CORD UTY™ URETHANE CONTROL CORD N-SEALED CONNECTOR HANDLE) HOSE, PUSH-ON INSERT 1/4" x 1/4" NOT USED

^{*} See "Valve Parts Lists" Section for detailed parts list.

^{**} See "Control Handle Parts Lists" Section for detailed parts list.



Fast-Stop™ Systems



The Pirate Brand® Fast-Stop™ Blast Hose Safety Relief System provides additional operator safety by drastically reducing the time it takes for the blast hose to depressurize after the control handle is released. This results in reduced whipping of the blast hose should the operator loose their grip and drop the control handle & hose. Since the Fast-Stop™ exhausts from the opposite end of the blast hose, it has the added safety of being able to depressurize the system even when an obstruction jams in the nozzle throat or a piece of heavy equipment parks on the blast hose.

The Fast-Stop™ Blast Hose Safety System is available factory Installed on SPH Bulk Blasters, 6.5, 10 & 20 cu ft abrasive blasters with electric controls. Customer installable kits are sold per outlet and require a SPH System with electric controls in good working order. Customer is to supply and install a suitable mounting platform for customer installed systems. Please contact a qualified Pirate Brand® representative prior to installing a Fast-Stop™ kit to make sure the abrasive blaster is safe to use as a Fast-Stop™ system. WARNING: It is dangerous to install a Fast-Stop™ kit on an abrasive blaster it is not designed to work with.

Fast-Stop™ Replacement Components



999-8400-0183PB

6" FAST-STOP™ DIFFUSER ASSEMBLY W/ URETHANE CAP



1PV-C10

VALVE, #400 PINCH, COMPLETE



999-8400-01835PB

URETHANE CAP FOR 6" FAST-STOP™ DIFFUSER



888-4215-50808PB

1-1/2" FAST-STOP BLAST HOSE COUPLING



999-8400-01824PB

Y FITTING, 1-1/2" FORGED SCHEDULE 120 STEEL W/ SCHEDULE 80 NIPPLES



520-842

HOSE, BLAST, BLACK, NOMINAL 1-1/2" ID x 2-3/8" OD. 4 PLY. WP 150 PSI



888-3028-10899PB

NIPPLE, TBE, SCHEDULE 80, GALV, 1-1/2" X CLOSED

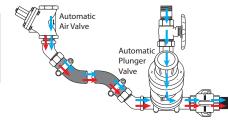


500-842

SURVIVOR™ HOSE, BLAST, BLACK, NOMINAL 1-1/2" ID x 2-3/8" OD, 4 PLY, WP 175 PSI

How The Fast-Stop™ System Works

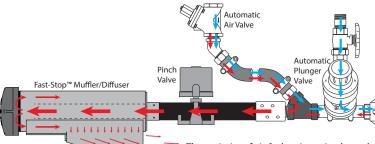




Standard System

All air & abrasive exits through nozzle when the control handle is released.





FAST-STOP™ System

Only a small amount of air & abrasive exits through the nozzle when the control handle is released.



The majority of air & abrasive exits through the muffler where it is slowed and diffused.




Fast-Stop™ Systems

Pinch Valve Control Connections

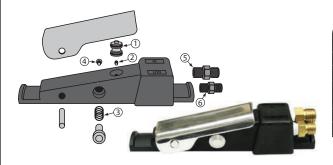


It is important to make the connections at the pinch valve as shown below for proper operation and to maximize Fast-Stop™ system effectiveness. <u>Always</u> make connections at the Fast-Stop™ pinch valve as shown below.

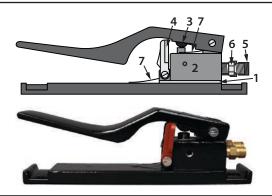




Control Handle Parts Lists



	Pneumatic Control Handle					
ĺ		NOT FOR U	ISE WITH STEEL ABRASIVES			
I		888-2263-000PB	HANDLE, CONTROL, PNEUMATIC			
		888-2263-00099PB	HANDLE, CONTROL, PNEUMATIC, RE- PAIR KIT, INCLUDES # 1, 2, 3 & 4			
ĺ	5	888-3031-30202PB	HEX NIPPLE 1/4" NPT x 1/4" W/BALL ST			
İ	6	888-3031-30000PB	HEX NIPPLE 1/8" NPT x 1/8" W/BALL ST			



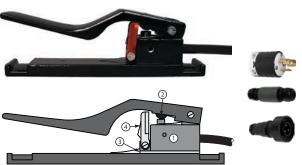
	Pneumatio	c Control Handle #2
	888-2263-001PB	HANDLE, CONTROL, PNEUMATIC #2
	888-2263-00199PB	HANDLE, CONTROL, PNEUMATIC #2, REPAIR KIT, INCLUDES # 1, 2 & 3
4	888-2263-00108PB	HANDLE, CONTROL, SAFETY FLAP
5	888-3031-30202PB	HEX NIPPLE 1/4" NPT x 1/4" W/BALL ST
6	888-3031-30000PB	HEX NIPPLE 1/8" NPT x 1/8" W/BALL ST
7	888-2263-00111PB	HANDLE, CONTROL, SPRING



Pneumatic Control Handle #3				
	NOT FOR U	SE WITH STEEL ABRASIVES		
	888-2263-002PB	HANDLE, CONTROL, PNEUMATIC #3		
	888-2263-00299PB	HANDLE, CONTROL, PNEUMATIC #3, REPAIR KIT		
	888-3031-30202PB	HEX NIPPLE 1/4" NPT x 1/4" W/BALL ST		
	888-3031-30000PB	HEX NIPPLE 1/8" NPT x 1/8" W/BALL ST		



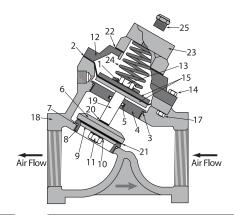
Electric Control Handle				
	NOT FOR U	SE WITH STEEL ABRASIVES		
	888-2263-400PB	HANDLE, CONTROL, ELECTRIC		
	888-2263-40001PB	HANDLE, CONTROL, ELECTRIC W/ PLUG		



Electric Control Handle #2				
	888-2263-401PB	HANDLE, CONTROL, ELECTRIC #2		
	888-2263-40101PB	HANDLE, CONTROL, ELECTRIC #2 W/TWIST-LOCK PLUG		
	888-2263-40102PB	HANDLE, CONTROL, ELECTRIC #2 W/3 PART SEALED STRAIN RELIEF (FOR USE WITH STEEL ABRASIVES)		
	888-2263-40104PB	HANDLE, CONTROL, ELECTRIC #2 W/ SEALED WATERPROOF CONNECTOR (FOR USE WITH STEEL ABRASIVES)		
4	888-2263-00108PB	HANDLE, CONTROL, SAFETY FLAP		
	888-2263-00111PB	HANDLE, CONTROL, SPRING		





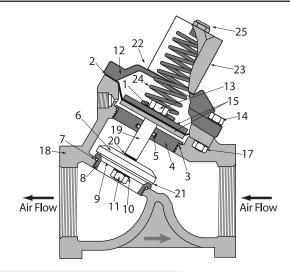


		1" Au	to Air Valve
		888-2123-106PB	VALVE, AUTO AIR, 1", (NORMALLY CLOSED)
		888-2123-00699PB	VALVE, AUTO AIR, 1/2", 3/4" & 1", REPAIR KIT INCLUDES # 1, 2, 3, 5, 7, 11, 13, 20 & 21
ĺ	24	888-2123-10624PB	VALVE, AUTO AIR, 1/2", 3/4" & 1", SPRING
	25	888-2014-300PB	VENT, 1/8"

	1-1/4" Auto Air Valve				
	888-2123-107PB	VALVE, AUTO AIR, 1-1/4", (NORMALLY CLOSED)			
	888-2123-00799PB	VALVE, AUTO AIR, 1-1/4 & 1-1/2, REPAIR KIT INCLUDES # 1, 2, 3, 5, 7, 11, 13, 20 & 21			
24	888-2123-10724PB	VALVE, AUTO AIR, 1-1/4 & 1-1/2, SPRING			
25	888-2014-300PB	VENT, 1/8"			

	1-1/2"	Auto Air Valve
	888-2123-108PB	VALVE, AUTO AIR, 1-1/2", (NORMALLY CLOSED)
	888-2123-00799PB	VALVE, AUTO AIR, 1-1/4 & 1-1/2, REPAIR KIT INCLUDES # 1, 2, 3, 5, 7, 11, 13, 20 & 21
24	888-2123-10724PB	VALVE, AUTO AIR, 1-1/4 & 1-1/2, SPRING
25	888-2014-300PB	VENT, 1/8"



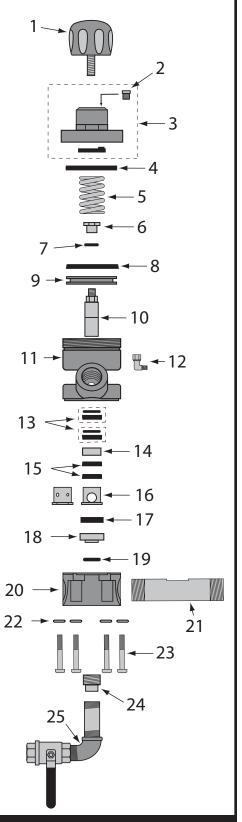


	1-1/2" Auto Air Valve (<mark>BIG-GUN™</mark>)		
	888-2123-108PB-L	VALVE, AUTO AIR, 1-1/2" FULL FLOW, (NORMALLY CLOSED)	
	888-2123-00999PB	VALVE, AUTO AIR, 1-1/2"L & 2" FULL FLOW,REPAIR KIT INCLUDES # 1, 2, 3, 5, 7, 11, 13, 20 & 21	
24	888-2123-10924PB	VALVE, AUTO AIR, 1-1/2"L & 2" FULL FLOW, SPRING	
25	888-2014-300PB	VENT, 1/8"	





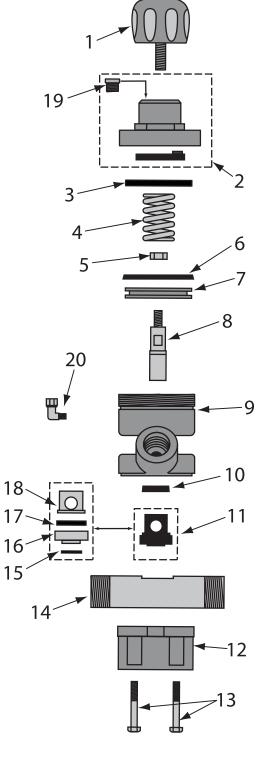
A	PVII™ (Automa	atic Plunger Valve II) Metering Valve
	888-2148-006PB	APV II, 1" W/SOLID TUNGSTEN CARBIDE SLEEVE
	888-2148-007PB	APV II, 1-1/4" W/SOLID TUNGSTEN CARBIDE SLEEVE
	888-2148-008PB	APV II, 1-1/2" W/SOLID TUNGSTEN CARBIDE SLEEVE
	888-2148-00020PB	APV TO APV II CONVERSION KIT
	888-2148-00099PB	APV II, REPAIR KIT W/SOLID TUNGSTEN CARBIDE SLEEVE, INCLUDES # 8, 10, (2)13, (2)15, 16, 17, 18 & 19
	888-2148-00098PB	APV II, SEAL KIT, SEALS ONLY, W/URETHANE SEAT, INCLUDES #8, (2)13, (2)15, 17 & 19
1	888-2148-00001PB	APV II, KNOB (BLACK)
2	888-2014-300PB	VENT, 1/8"
3	888-2148-00002PB	APV & APV II, CAP ASSEMBLY
4	888-2149-00019PB	APV & APV II, BUMP RING
5	888-2149-00003PB	APV & APV II, SPRING
6	888-2148-00015PB	APV II, PLUNGER STOP (STAINLESS)
7	888-2148-00016PB	APV II, NYLON WASHER
8	888-2148-00004PB	APV, APV II, & T2V PISTON SEAL (GREEN URETHANE)
9	888-2148-00005PB	APV II, PISTON
10	888-2148-00007PB	APV II, PLUNGER (STAINLESS/SOLID TUNGSTEN CARBIDE)
11	888-2148-00009PB	APV II, CYLINDER, W/1" NPT CLEANOUT
12	888-4203-50000PB	SWIVEL 90°, 1/8"MNPT X 1/8"F
13	888-2148-00006PB	APV, APV II, MPV, MPV II & MPV MINI, PLUNGER SEAL W/ "O"-RING (CLEAR URETHANE)
14	888-2148-00017PB	APV II, PLUNGER BUSHING (STAINLESS)
15	888-2148-30006PB	APV II, PLUNGER SEAL W/O O-RING (CLEAR URETHANE)
16	888-2148-00013PB	APV II / APV, SOLID TUNGSTEN CARBIDE SLEEVE
10	888-2149-32020PB	APV & APV II, MULTI PORTED SLEEVE STAINLESS STEEL
17	888-2149-00010PB	APV & APV II, URETHANE SEAT (HEAVY DUTY BLUE)
18	888-2148-00014PB	APV II, INSERT (STAINLESS)
19	888-2149-00018PB	APV & APV II, O-RING
20	888-2148-30011PB	APV II, BASE W/CLEANOUT
	888-2149-00615PB	APV & APV II, PIPE NIPPLE 1" FEMALE x 1-1/2" MALE
21	888-2149-00715PB	APV & APV II, PIPE NIPPLE 1-1/4" MALE x 1-1/4" MALE
	888-2149-00815PB	APV & APV II, PIPE NIPPLE 1-1/2" MALE x 1-1/2" MALE
22	888-7027-50302PB	APV, APV II & T2V, FLAT WASHER 3/8" SAE (10 PACK)
23	888-7010-50755PB	APV & APV II, BOLT (4 PACK)
24	888-3014-206PB	APV II & MPV II, PLUG, PIPE STAINLESS 1"
25	999-8403-00054PB	APV II & T2V CLEANOUT BALL VALVE ASSY







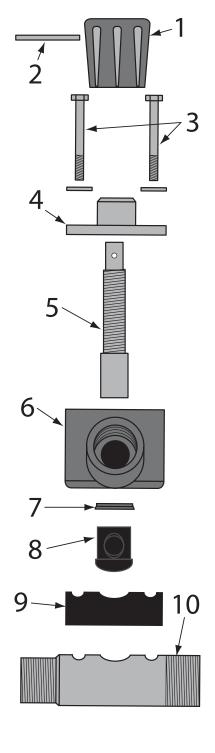
	APV (Automatic	c Plunger Valve) Metering Valve
	888-2149-006PB	APV, 1", W/TC SLEEVE
	888-2149-106PB	APV, 1", W/URETHANE SLEEVE
	888-2149-007PB	APV, 1-1/4", W/TC SLEEVE
	888-2149-107PB	APV, 1-1/4", W/URETHANE SLEEVE
	888-2149-008PB	APV, 1-1/2", W/TC SLEEVE
	888-2149-108PB	APV, 1-1/2", W/URETHANE SLEEVE
	888-2149-00099PB	APV, REPAIR KIT W/TC SLEEVE, INCLUDES # 6, 8, 10, 15, 16, 17 & 18
	888-2149-00098PB	APV, SEAL KIT, SEALS ONLY W/URETHANE SEAT, INCLUDES # 6, 10, 15 & 17
	888-2149-10099PB	APV, REPAIR KIT W/URETHANE SLEEVE, INCLUDES # 6, 8, 10 & 11
	888-2149-10098PB	APV, SEAL KIT, SEALS ONLY W/URETHANE SLEEVE, INCLUDES 6, 10, & 11
1	888-2149-00001PB	APV, KNOB
2	888-2148-00002PB	APV & APV II, CAP ASSEMBLY
3	888-2149-00019PB	APV & APV II, BUMP RING
4	888-2149-00003PB	APV & APV II, SPRING
5	888-2149-00008PB	APV & TV2, NUT
6	888-2148-00004PB	APV, APV II, & T2V PISTON SEAL (GREEN URETHANE)
7	888-2149-00005PB	APV, PISTON
8	888-2149-00007PB	APV, TUNGSTEN CARBIDE, PLUNGER
9	888-2149-00009PB	APV, CYLINDER
10	888-2148-00006PB	APV, APV II, MPV, MPV II & MPV MINI, PLUNGER SEAL W/ "O"-RING (CLEAR URETHANE)
11	888-2149-10013PB	APV, SLEEVE, URETHANE
12	888-2149-00011PB	APV, BASE
13	888-7010-50755PB	APV & APV II, BOLT (4 PACK)
	888-2149-00615PB	APV & APV II, PIPE NIPPLE 1" FEMALE x 1-1/2" MALE
14	888-2149-00715PB	APV & APV II, PIPE NIPPLE 1-1/4" MALE x 1-1/4" MALE
	888-2149-00815PB	APV & APV II, PIPE NIPPLE 1-1/2" MALE x 1-1/2" MALE
15	888-2149-00018PB	APV & APV II, O-RING
16	888-2149-00014PB	APV, INSERT
17	888-2149-00010PB	APV & APV II, URETHANE SEAT (HEAVY DUTY BLUE)
18	888-2148-00013PB	APV II / APV, SOLID TUNGSTEN CARBIDE SLEEVE
10	888-2149-32020PB	APV & APV II, MULTI PORTED SLEEVE STAINLESS
19	888-2014-300PB	VENT, 1/8"
20	888-4203-50000PB	SWIVEL 90°, 1/8"MNPT X 1/8"F





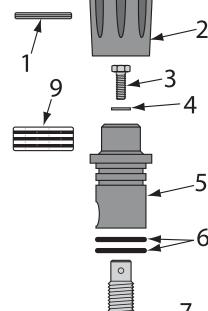


	MPV (Manual I	Plunger Valve) Metering Valve
	888-2125-106PB	MPV, 1", W/URETHANE SLEEVE
	888-2125-107PB	MPV, 1-1/4", W/URETHANE SLEEVE
	888-2125-108PB	MPV, 1-1/2", W/URETHANE SLEEVE
	888-2125-10099PB	MPV, REPAIR KIT W/URETHANE SLEEVE, INCLUDES #2, 5, 7, 8 & 9
	888-2125-10098PB	MPV, SEAL KIT, W/URETHANE SLEEVE, INCLUDES #7, 8 & 9
1	888-2125-00001PB	MPV & MPV MINI, KNOB
2	888-2125-00004PB	MPV, MPV II & MPV MINI, ROLL PIN
3	888-7010-50556PB	MPV, BOLT W/WASHER
4	888-2125-00002PB	MPV & MPV MINI, CAP
5	888-2125-00005PB	MPV, MPV II & MPV MINI, PLUNGER
6	888-2125-00006PB	MPV, BODY
7	888-2148-00006PB	APV, APV II, MPV, MPV II & MPV MINI, PLUNGER SEAL W/ "O"-RING (CLEAR URETHANE)
8	888-2125-10008PB	MPV & MPV II, SLEEVE, URETHANE
9	888-2125-00009PB	MPV, GASKET
	888-2125-00610PB	MPV, PIPE NIPPLE 1" FEMALE x 1-1/2" MALE
10	888-2125-00710PB	MPV, PIPE NIPPLE 1-1/4" MALE x 1-1/2" MALE
	888-2125-00810PB	MPV, PIPE NIPPLE 1-1/2" MALE x 1-1/2" MALE

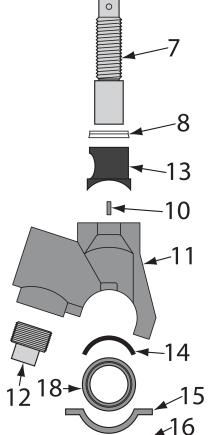








M	PVII™ (Manual	Plunger Valve II) Metering Valve
	888-2126-106PB	MPV II, 1" W/ URETHANE SLEEVE
	888-2126-107PB	MPV II, 1-1/4" W/ URETHANE SLEEVE
	888-2126-108PB	MPV II, 1-1/2" W/ URETHANE SLEEVE
	888-2126-10099PB	MPV II, REPAIR KIT W/URETHANE SLEEVE, INCLUDES # 1, (2)6, 7, 8, 13 & 14
	888-2126-10098PB	MPV II, SEAL KIT W/URETHANE SLEEVE, INCLUDES # (2)6, 8, 13 & 14
1	888-2125-00004PB	MPV, MPV II & MPV MINI, ROLL PIN
2	888-2126-04700PB	MPV II, KNOB (BLACK)
3	888-2126-22500PB	MPV II, BOLT (2 REQUIRED)
4	102-4420	AMV II & MPV II, FLAT WASHER
5	888-2126-29100PB	MPV II, TOP BODY W/ABRASIVE ADJUSTMENT INDICATOR LABEL
6	888-2126-06600PB	MPV II, "O"-RING (2 REQUIRED)
7	888-2125-00005PB	MPV, MPV II & MPV MINI, PLUNGER
8	888-2148-00006PB	APV, APV II, MPV, MPV II & MPV MINI, PLUNGER SEAL W/ "O"-RING (CLEAR URETHANE)
9	888-2126-07800PB	MPV II, ABRASIVE ADJUSTMENT INDICATOR LABEL
10	888-2126-30800PB	MPV II, ROLL PIN (3 REQUIRED)
11	888-2126-28900PB	MPV II, BODY
12	888-3014-206PB	APV II & MPV II, PLUG, PIPE STAINLESS 1"
13	888-2125-10008PB	MPV & MPV II, SLEEVE, URETHANE
14	888-2126-31300PB	MPV II, GASKET
15	888-2126-29300PB	MPV II, HALF RING CLAMP
16	888-2126-11800PB	MPV II, LOCK WASHER (2 REQUIRED)
17	888-2126-22600PB	MPV II, BOLT, HALF RING CLAMP (2 REQUIRED)
	888-2126-00610PB	MPV II, PIPE NIPPLE, 1" FEMALE x 1-1/2" MALE
18	888-2126-00710PB	MPV II, PIPE NIPPLE, 1-1/4" MALE x 1-1/2" MALE



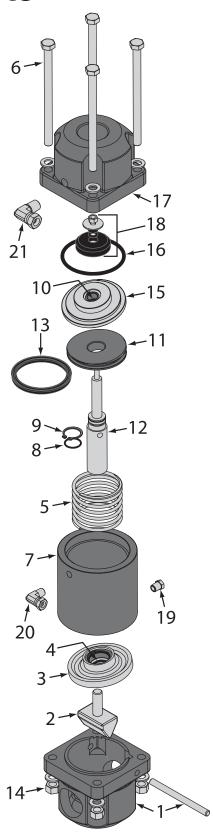
888-2126-00810PB

MPV II, PIPE NIPPLE, 1-1/2" MALE x 1-1/2" MALE



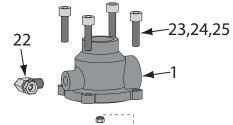


		Combination Value
		Combination Valve
	888-2223-000PB	VALVE, COMBINATION, 1-1/4", COMPLETE
	888-2223-00099PB	VALVE, COMBINATION & COMBINATION II, REPAIR KIT, INCLUDES # 4, 8, 9, 10, 13, 16 & 18
1	888-2223-00001PB	VALVE, COMBINATION, CAP
2	888-2223-00002PB	VALVE, COMBINATION & COMBINATION II, PINCH RAM
3	888-2223-00003PB	VALVE, COMBINATION, UPPER ROD GUIDE, INCLUDES SEAL(#4), BUSHING & CIRCLIP
4	888-2223-00004PB	VALVE, COMBINATION & COMBINATION II, SEAL, UPPER ROD
5	888-2223-00005PB	VALVE, COMBINATION & COMBINATION II, SPRING
6	888-7010-50715PB	VALVE, COMBINATION, BOLT 3/8" x 6" W/WASHER
7	888-2223-00007PB	VALVE, COMBINATION, CYLINDER
8	888-2223-00008PB	VALVE, COMBINATION & COMBINATION II, O-RING, SHAFT
9	888-2223-00009PB	VALVE, COMBINATION & COMBINATION II, SNAP RING
10	888-2223-00010PB	VALVE, COMBINATION & COMBINATION II, SEAL, LOWER ROD
11	888-2223-00011PB	VALVE, COMBINATION & COMBINATION II, PISTON
12	888-2223-00012PB	VALVE, COMBINATION & COMBINATION II, SHAFT
13	888-2223-00013PB	VALVE, COMBINATION & COMBINATION II, SEAL, PISTON
14	888-7017-50701PB	VALVE, COMBINATION, NUT, 3/8"
15	888-2223-00015PB	VALVE, COMBINATION & COMBINATION II, LOWER ROD GUIDE, INCLUDES SEAL(#10), BUSHING & SNAP RING
16	888-2223-00016PB	VALVE, COMBINATION & COMBINATION II, O-RING, LOWER ROD GUIDE
17	888-2223-00017PB	VALVE, COMBINATION, BASE
18	888-2223-00018PB	VALVE, COMBINATION & COMBINATION II, PLUG ASSEMBLY
19	888-2014-300PB	VENT, 1/8"
20	888-4203-50000PB	SWIVEL 90°, 1/8"MNPT X 1/8"F
21	888-4203-50202PB	SWIVEL 90°, 1/4"MNPT x 1/4"F



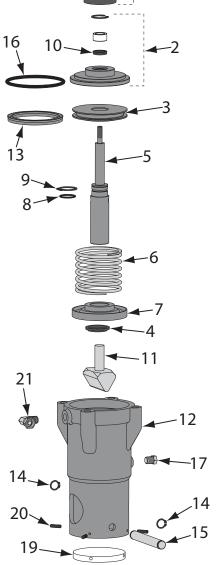






--18

Combination Valve II		
	888-2225-000PB	VALVE, COMBINATION II, 1-1/4", COMPLETE
	888-2225-001PB	VALVE, COMBINATION II, 1-1/2", BIG-GUN™ COMPLETE
	888-2223-00099PB	VALVE, COMBINATION & COMBINATION II, REPAIR KIT, INCLUDES # 4, 8, 9, 10, 13, 16 & 18
1	888-2225-51100PB	VALVE, COMBINATION II, BASE, 1-1/4"
_ '	888-2225-51101PB	VALVE, COMBINATION II, BASE, 1-1/2", BIG-GUN™
2	888-2223-00015PB	VALVE, COMBINATION & COMBINATION II, LOWER ROD GUIDE, INCLUDES SEAL(#10), BUSHING & SNAP RING
3	888-2223-00011PB	VALVE, COMBINATION & COMBINATION II, PISTON
4	888-2223-00004PB	VALVE, COMBINATION & COMBINATION II, SEAL, UPPER ROD
5	888-2223-00012PB	VALVE, COMBINATION & COMBINATION II, SHAFT
6	888-2223-00005PB	VALVE, COMBINATION & COMBINATION II, SPRING
7	888-2225-51500PB	VALVE, COMBINATION II, UPPER ROD GUIDE
8	888-2223-00008PB	VALVE, COMBINATION & COMBINATION II, O-RING, SHAFT
9	888-2223-00009PB	VALVE, COMBINATION & COMBINATION II, SNAP RING
10	888-2223-00010PB	VALVE, COMBINATION & COMBINATION II, SEAL, LOWER ROD
11	888-2223-00002PB	vALVE, COMBINATION & COMBINATION II, PINCH RAM
12	888-2225-51200PB	VALVE, COMBINATION II, CYLINDER
13	888-2223-00013PB	VALVE, COMBINATION & COMBINATION II, SEAL, PISTON
14	888-2225-34900PB	VALVE, COMBINATION II, EXTERNAL CLIP (2 REQUIRED)
15	888-2225-51400PB	VALVE, COMBINATION II, PIN
16	888-2223-00016PB	VALVE, COMBINATION & COMBINATION II, O-RING, LOWER ROD GUIDE
17	888-2014-300PB	VENT, 1/8"
18	888-2223-00018PB	VALVE, COMBINATION & COMBINATION II, PLUG ASSEMBLY
19	888-2225-51300PB	VALVE, COMBINATION II, COVER, CLEAR
20	888-2225-34700PB	VALVE, COMBINATION II, SCREW, COVER (4 REQUIRED)
21	888-4203-50000PB	SWIVEL 90*, 1/8"MNPT X 1/8"F
22	888-4203-50202PB	SWIVEL 90*, 1/4"MNPT x 1/4"F
23	888-2225-35800PB	VALVE, COMBINATION II, BOLT, BASE (4 REQUIRED)
24	888-2225-00170PB	VALVE, COMBINATION II, WASHER (4 REQUIRED)
25	888-2225-00160PB	VALVE, COMBINATION II, SPRING WASHER (4 REQUIRED)







Air Hose 3/4" AIR HOSE ASSEMBLY, 50' 10-034RED-050-1 1" AIR HOSE ASSEMBLY, 25' 10-100RED-025-1 10-100RED-050-1 1" AIR HOSE ASSEMBLY, 50' 10-112RED-025-1 1-1/2" AIR HOSE ASSEMBLY, 25" 10-112RED-050-1 1-1/2" AIR HOSE ASSEMBLY, 50' SAFETY CABLE, 1/2" - 1", HOSE TO EQUIP. 27WC-1 SAFETY CABLE, 1/2" - 1", HOSE TO HOSE 27WT-2 SAFETY CABLE, 1-1/2" - 3", HOSE TO EQUIP. 27WC-2 SAFETY CABLE, 1-1/2" - 3", HOSE TO HOSE

10	
10-034BLK-050-3AL	3/4" BLAST HOSE ASSEMBLY, 50' INCLUDES NOZZLE HOLDER
10-100BLK-050-3AL	1" BLAST HOSE ASSEMBLY, 50', INCLUDES NOZZLE HOLDER
10-114BLK-050-3AL	1-1/4" BLAST HOSE ASSEMBLY, 50', INCLUDES NOZZLE HOLDER
10-114BLK-050-3XAL	1-1/4" BIG GUN BLAST HOSE ASSEMBLY, 50', INCLUDES NOZZLE HOLDER
10-034BLK-050-4AL	3/4" EXTENSION BLAST HOSE ASSEMBLY, 50'
10-100BLK-050-4AL	1" EXTENSION BLAST HOSE ASSEMBLY, 50'
10-114BLK-050-4AL	1-1/4" EXTENSION BLAST HOSE ASSEMBLY, 50'
10-114BLK050-4XAL	1-1/4" BIG GUN EXTENSION BLAST HOSE AS- SEMBLY, 50'
200-050	HOSE, TWINLINE CONTROL, ASSEMBLY, YEL/ YEL W/BLACK STRIP, NOMINAL, 3/16" ID X 50' W/UNIONS
888-7073-055PB	ELECTRICAL EXTENSION CONTROL CORD W/ TWIST-LOCK CONNECTORS, 55', 3 PRONG
888-7074-05501PB	ELECTRICAL EXTENSION CONTROL CORD W/ SEALED WATERPROOF CONNECTORS, 55'
27WT-1	SAFETY CABLE, 1/2" - 1", HOSE TO EQUIP.
27WC-1	SAFETY CABLE, 1/2" - 1", HOSE TO HOSE
27WC-15	SAFETY CABLE, 1" - 2-1/2", HOSE TO HOSE
27WT-2	SAFETY CABLE, 1-1/2" - 3", HOSE TO EQUIP.
27WC-2	SAFETY CABLE, 1-1/2" - 3", HOSE TO HOSE



Blasting Set-Up






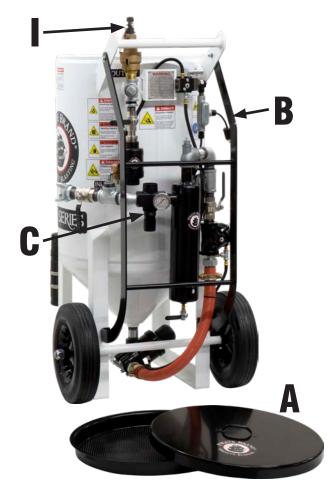







Available Accessories

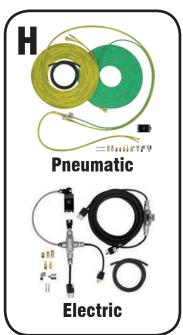














Available Accessories

△ Lids and Screens

Lids are important for preventing moisture from falling into the abrasive blaster in outdoor applications. Moisture in the abrasive blaster can cause obstructions in the metering valve leading to costly down-time.

Screens are important for preventing foreign objects from falling into the abrasive blaster. Foreign objects in the abrasive blaster can cause obstructions in the metering valve leading to costly down-time.

888-5010-030PB	LID, 18" DIA, W/HANDLE, POWDER COATED (FOR 3.5 CU FT BLASTERS)	
888-5011-030PB	SCREEN, LOW PROFILE, 18" (1/4" MESH), POWDER COATED BLACK (FOR 3.5 CU FT BLASTERS)	
888-5011-031PB	SCREEN, FINE MESH, LOW PROFILE, 18" (3/32" MESH), POWDER COATED BLACK (FOR 3.5 CU FT BLASTERS)	
888-5010-060PB	LID, 24" DIA, W/HANDLE, POWDER COATED (FOR 6.5 CU FT BLASTERS)	
888-5011-060PB	SCREEN, LOW PROFILE, 24" (1/4" MESH), POWDER COATED BLACK (FOR 6.5 CU FT PORTABLE BLASTERS)	
888-5011-062PB	SCREEN, FINE MESH, LOW PROFILE, 24" (3/32" MESH), POWDER COATED BLACK (FOR 6.5 CU FT PORTABLE BLASTERS)	

R LOADING SKIDS

Loading skids serve two important purposes. They allow for portable abrasive blasters to be easily loaded and transported on their back. They also protect the pipe string from damage.

888-7002-003PB	LOADING SKID / VALVE GUARD FOR 3.5 CU FT BLASTERS, POWDER COATED BLACK
888-7002-006PB	LOADING SKID / VALVE GUARD FOR 6.5 CU FT BLASTERS, POWDER COATED BLACK

C Regulator Kits

Adding a regulator kit to your abrasive blaster will allow you to blast at lower pressures to achieve custom finishes or help control profile.

888-2003-006PB-CI	1" REGULATOR KIT (CUSTOMER INSTALLED)
888-2003-007BP-CI	1-1/4" REGULATOR KIT (CUSTOMER INSTALLED)
888-2003-008PB-CI	1-1/2" REGULATOR KIT (CUSTOMER INSTALLED)
888-2003-00799PB	REPAIR KIT FOR 1", 1-1/4" & 1-1/2" REGULATORS
888-2000-007PB-CI	1-1/2" BIG GUN REGULATOR KIT (CUSTOMER INSTALLED)
888-2007-00199PB	REPAIR KIT, 1/4" PILOT REGULATOR (FOR BIG GUN REGULATOR)
888-2000-00399PB	REPAIR KIT, 1-1/2" & 2" BIG GUN REGULATORS

D SPR MUFFLER

Installing a blow-down muffler on your SPR Series abrasive blaster will reduce the noise generated during blow-down. It will also diffuse the blast of air released.

888-2011-006SPB-CI

PRESSURE RELEASE BLOWDOWN MUFFLER KIT, SHORT

E Job Timer

Keep track of the time spent on a job and total hours on your abrasive blaster. Know your cost, control your cost & set up a preventative maintenance program for your blast equipment.

PB-9805023P-01

DUAL TIMER CONTROL BOX W/KEY RESET & MOUNTING BRACKET

Power Supply

Add a power supply to run any 12VDC electric blaster on common 120VAC outlet power. Powers up to 4 control valves at one time.

PB-SMP3WP

POWER SUPPLY 120VAC INPUT / 12VDC @ 2.5 AMP OUTPUT

G Electric Conversion Kits

Convert your existing pneumatically controlled S-Series abrasive blaster to electric controls. Electric remote controls are recommended if you run over 100 ft. of blast hose or when blasting in cold weather

888-0004-410PB	PNEUMATIC TO ELECTRIC CONVERSION KIT FOR SPH SERIES ABRASIVE BLASTERS
888-0005-410PB	PNEUMATIC TO ELECTRIC CONVERSION KIT FOR SPR SERIES ABRASIVE BLASTERS

H Abrasive Cut-Off Conv. Kits

Add an abrasive cut-off conversion kit to your SPH Series abrasive blaster allowing you to blow off your project with the same high velocity air you blast with.

888-2035-00101PB	55' ABRASIVE CUTOFF KIT, PNEUMATIC, PER OUTLET, (CUSTOMER INSTALLED)
888-2035-10101PB	55' ABRASIVE CUTOFF KIT, 12VDC ELECTRIC, (CUSTOMER INSTALLED)

Relief Valve Kit

Adding this ASME relief valve kit to your blaster can prevent dangerous over-pressurization. Local codes may require a different valve.

888-2470-00702PB

150 PSI RELIEF VALVE KIT FOR SMALL S-SERIES ABRASIVE BLASTERS



Blasting Charts

Compressed Air, Power, & Abrasive Requirements

			NOZZLE PRESSURE									
NOZZLE#	NOZZLE AIR, POWER &		50 PSI	60 PSI	70 PSI	80 PSI	90 PSI	100 PSI	125 PSI	140 PSI		
RIFICE SIZE	ABRASIVE REQU	ABRASIVE REQUIREMENTS		(4.14 BAR)	(4.83 BAR)	(5.52 BAR)	(6.21 BAR)	(6.89 BAR)	(8.62 BAR)	(9.65 BAR		
	AID	(cu ft/min)	12	13	15	18	19	21	26			
#2 1/8 inch (3.2 mm)	AIR	(cu m/min)	0.34	.037	0.42	0.51	0.54	0.59	0.74			
	HORSEPOWER	(hp)	1.75	2	2.5	3	3.5	4	6			
		(kW)	1.30	1.49	1.86	2.24	2.61	2.98	4.47			
	ABRASIVE	(lb/hr)	70	80	90	100	110	120	135			
		(kg/hr)	32	36	41	45	50	54	61			
#3 3/16 inch (4.8 mm)	AIR	(cu ft/min)	25	30	35	40	43	45	60			
		(cu m/min)	0.71	0.85	0.99	1.13	1.22	1.27	1.70			
	HORSEPOWER ABRASIVE	(hp)	5	8	9	9.5	10	10.5	16			
		(kW)	3.75	5.97	6.71	7.08	7.46	7.86	11.93			
		(lb/hr)	150	170	200	215	240	260	320			
		(kg/hr)	68	77	91	98	109	118	145			
	AIR	(cu ft/min)	50	55	60	70	75	80	95			
#4		(cu m/min)	1.42	1.56	1.70	1.98	2,12	2.27	2.69			
1/4 inch (6.35 mm)	HORSEPOWER	(hp)	10	12	13	16	17	18	25			
		(kW)	7.46	8.95	9.69	11.93	12.68	13.42	18.64			
	ABRASIVE	(lb/hr)	270	300	350	400	450	500	675			
		(kg/hr)	122	136	159	181	204	227	306			
	AIR	(cu ft/min)	80	90	100	115	125	140	190	230		
#5		(cu m/min)	2.27	2.55	2.83	3.26	3.54	3.96	5.38	6.51		
	HORSEPOWER	(hp)	17	20	25	27	28	30	36	60		
5/16 inch		(kW)	12.68	14.91	18.64	20.13	20.88	22.37	26.85	44.85		
(8 mm)	ABRASIVE	(lb/hr)	470	530	600	675	750	825	1000	1125		
		(kg/hr)	213	240	272	306	340	374	454	510		
	AIR HORSEPOWER	(cu ft/min)	110	125	145	160	175	200	275	315		
#6		(cu m/min)	3.12	3.54	4.11	4.53	4.96	5.66	7.79	8.91		
3/8 inch (9.5 mm)		(hp)	25	29	32	35	40	45	57	65		
	ABRASIVE	(kW)	18.64	21.63	23.86	26.10	29.83	33.56	42.50	48.59		
		(lb/hr)	675	775	875	975	1060	1100	1350	1840		
	AIR	(kg/hr)	306	352	397	442	481	499	612	835		
		(cu ft/min)	150	170	200	215	240	255	315	405		
#7		(cu m/min)	4.25	4.81	5.66	6.09	6.80	7.22	8.92	11.46		
7/16 inch (9.5 mm)	HORSEPOWER	(hp)	35	40	45	50	55	60	70	90		
		(kW)	26.10	29.83	33.56 1200	37.28 1300	41.01 1400	44.74	52.20	67.28 2540		
	ABRASIVE	(lb/hr)	900 408	1000 454	544	590	635	1510 703	1800 816	1152		
		(kg/hr)	200	225	250	275	300	340	430	540		
#8 1/2 inch (12.7 mm)	AIR HORSEPOWER	(cu ft/min)	5.66	6.37	7.08	7.79	8.50	9.63	12.18	15.28		
		/	45	50	55	63	70	75	95	120		
		(hp) (kW)	33.56	37.28	41.01	46.98	52.20	55.93	70.84	89.70		
	ABRASIVE	(lb/hr)	1200	1350	1500	1700	1850	2025	2525	3240		
		(kg/hr)	544	612	680	771	839	919	1145	1470		
#10 5/8 inch (16 mm)	AIR	(cu ft/min)	300	350	400	450	500	550	700	880		
		(cu m/min)	8.50	9.91	11.33	12.74	14.16	15.58	19.82	24.90		
		(hp)	70	80	90	100	110	120	1502	190		
	HORSEPOWER	(kW)	52.20	59.66	67.11	74.57	82.03	89.48	111.85	142.02		
	ABRASIVE	(lb/hr)	1900	2200	2400	2700	3000	3300	4000	5200		
		(kg/hr)	862	998	1089	1225	1361	1497	1814	2359		
#12	AIR	(cu ft/min)	430	500	575	650	700	800	1100	1255		
		(cu m/min)	12.18	14.16	16.28	18.41	19.82	22.66	31.15	35.52		
	HORSEPOWER	(hp)	100	115	130	145	160	175	215	245		
			74.57	85.76	96.94	108.13	119.31	130.50	160.33	183.13		
		I (k\//\										
3/4 inch (19 mm)	ABRASIVE	(kW) (lb/hr)	2700	3100	3500	3900	4300	4700	5700	7375		

This table is to be used as reference only. Actual results may vary depending on specific abrasive medium used. This table is based on abrasive with a bulk density of 100 pounds per cubic foot.